# REPUBLIQUE DU CAMEROUN PAIX- TRAVAIL- PATRIE

.....

MINISTERE DE L'ADMINISTRATION TERRITORIALE ET

DECENTRALISATION

**REGION DU NORD OUEST** 

**DEPARTEMENT DE BOYO** 

COMMUNE DE FONFUKA

-----

P.O. Box -----

Tel -----

Email: -----



# REPUBLIC OF CAMEROON PEACE- WORK-FAHERLAND

\_\_\_\_\_

MINISTRY OF TERRITORIAL ADMINSTRATION AND DECENTRALISATION

-----

NORTH WEST REGION

BOYO DIVISION

-----

FONFUKA COUNCIL

P.O. Box -----

Tel -----

Email: -----

# Fonfuka Council Development Plan (CDP)



Cross section of participants CDP workshop Fonfuka in front of Newly constructed Fonfuka Council Chambers 2011

Elaborated with the support of the National Community Driven Development Program (PNDP)



#### **EXECUTIVE SUMMARY**

This Council Development plan is elaborated with due consideration of Cameroon Vision 2035, the growth and employment strategy and the decentralisation process in Cameroon that is currently going on and which lays emphasis on local governance. Within the frame work of the decentralisation process at the local level the councils are the main actors around whom the socioeconomic development of the grassroots is centered. The councils are thus expected to be capacitated and to assume the full responsibility to manage the development process.

The National Community Driven Development Program (PNDP) is a direct response to strengthening the councils at the same time putting at their disposal the machinery to move processes forward in a systematic and coherent manner in order to enable the councils to take up their responsibilities in the progressive decentralization process.

This plan is for the Fonfuka council located in Bum Sub Division in Boyo Division in the North West region of Cameroon. The data for the planning was collected and treated within the period July to November 2011

The CDP has been elaborated with the active involvement of various partners; the National Community Driven Development Program (PNDP) that offered technical and financial resources, Community Initiative for Sustainable Development (COMINSUD) that was privileged to facilitate the various steps in the process; diagnosis, consolidation of results and reporting, the Fonfuka Council and the populations of its 16 villages who during village meetings provided the data required for the planning, and the different sectorial ministry representatives intervening in the council area Divisional and sub divisional who provided data and assisted in the analysis and elaboration of planning tables.

The Council Development plan (CDP) is thus a document that presents the desired goal, objectives, actions and the activities that the council wants to realize in order to address the aspirations of it population within a period. To fully embrace the aspiration of the populations the novelty of the bottom-up approach of development was used. The populations at the grassroots were actively involved and participated in the identification of their own problems, proposed solutions which have been translated into micro project . A good number of meetings were held, diagnosis conducted at various levels leading to a participatory identification and prioritisation of micro projects in all the different ministerial sectors for the council area.

The CDP was thus elaborated in a participatory manner based on information obtained from village level meetings, urban space level meetings and consultations and the council institutional diagnosis which have then been consolidated.

This document presents the methodology of the process, the main problems, strategies to solve the problems, local solutions, the main priority projects, a simplified environmental management plan, logical frames, planning tables, resources required and monitoring and evaluation tools for the plan For the first year, the plan focuses on priorities within the sectors of Basic Education, Health, Public works, Water and Secondary education. The main projects in these sectors are in the domain of Construction of classrooms, Supply of desks, table-chairs and tables in schools, Opening of a stretch of road, Supply of equipment to the Health Center and Construction of a new water catchment in Fonfuka.

This plan is pertinent and should be considered as a reference document by the council, the Government, Technical and Financial Partners as well as other stakeholders concerned with the development of the Fonfuka council Area. The CDP presents an empowerment tool for the council to continue to source for funding to solve the development concerns of the council area.

# **Table of Contents**

| EXECUTIVE SUMMARY 1  Fable of Contents   |                    |
|--|--------------------|
| 1 Introduction   | 9                  |
| 1.1 Context and justification  1.2 CDP objective   | 10                 |
| 2 Methodology  | 11                 |
| <ul> <li>2.1 Preparatory process.</li> <li>2.1.1 Getting in contact with Municipal Authorities.</li> <li>2.2 Collecting and analysis of information.</li> <li>2.3 Consolidation of data mapping and diagnosis.</li> <li>2.4 Planning workshop, resource mobilization and programming.</li> </ul> | 11<br>13<br>16     |
| 2.5 Implementation of participatory monitoring and evaluation mechanism  Section II  | 17                 |
| Part I18  3 BRIEF PRESENTATION OF THE COUNCIL AREA   | 18                 |
| 3.1 Description of the municipality  | 20                 |
| 3.4 An analysis of the potentials and constraints of the biophysical milieu of Font area   | fuka council<br>24 |
| 3.6 Thematic maps  |                    |
| 3.6.1 Education  | 39<br>41           |
| 3.6.4 Energy   |                    |
| 3.6.6 Markets and storage structures   | 44                 |
| Part II46 4 RESULTS OF THE PARTICIPATORY DIAGNOSIS   | 46                 |
| 4.1 Consolidation of diagnosis information   | 46                 |
| 4.2 Main problems identified per sector  |                    |
| 4.4 Table of priority projects per village (in the main key sectors: Education, Heat energy, Public works, Transport, Trade, Culture, Environment)   | h, Water and       |
| Part III90 5 STRATEGIC PLANNING  | 90                 |
| 5.1 Vision and objectives of the CDP   |                    |

| 5.2 Logical framework by sector  | 91  |
|--|-----|
| 5.3 Spatial planning of priority infrastructures (spatial planning maps of planned       |     |
| infrastructures in the municipality (school, health and water) Management of urban space | 172 |
| 5.4 Land use plan and management of the council space                                    | 173 |
| 5.5 Matrice for analyzing Land Use Zoning: Problems, Constraints, Strengths, Potentials, |     |
| Part IV176   |     |
| 6 OPERATIONAL PLANNING   | 176 |
| 6.1 CDP budget   | 176 |
| 6.2 Tri annual planning of priority projects   |     |
| 6.3 Annual Investment plan (AIP)   |     |
| 6.4 Operational Plan for Vulnerable Population   |     |
| 6.5 Socio-environmental management framework of the triennIal investment plan of the     | •   |
| Fonfuka council  | 207 |
| 6.6 Procurement Plan or contract award plan  |     |
| Part V219  |     |
| 7 MONITORING AND EVALUATION SUMMARY 219  |     |
| 7.1 Composition, allocation of Steering Committee of the CDP                             |     |
| 7.2 Indicators for monitoring and evaluation (compared to AIP and sectorial policies)    |     |
| 7.3 Follow up plan, tools and monitoring frequency                                       | 220 |
| A simplified follow-up form  |     |
| 7.4 Review mechanism of the CDP and preparation of the AIP                               | 221 |
| 7.5 Information plan and communication on the implementation of the CDP                  |     |

# LIST OF TABLES

- Table 1 Population breakdown Fonfuka Council
- Table 2: Situation of councillors in the Fonfuka Council area
- Table 3 Potentials and constraints of the biophysical milieu
- Table 4: Vulnerable population
- Table 5: Synthesis tables of main Institutions (CIGs, associations, NGOs, Projects, etc) involved in the council
- Table 6 Potentials and constraints of the socio-economic milieu
- Table 7 Secondary school situation Fonfuka Council
- Table 8: Situation of primary schools
- Table 9 Situation of Health Facilities in Fonfuka
- Table 10 Portable water situation Fonfuka
- Table 11 Road situation of the Fonfuka Council
- Table 12 market Situation Fonfuka Council
- Table 13 Hall situation Fonfuka
- Table 14 Water supply in Fonfuka
- Table 15: Health Situation in Fonfuka
- Table 16: School situation in Fonfuka
- Table 17: Social infrastructure in Fonfuka
- Table 18: Vulnerable persons in Fonfuka
- Table 19: Main Problems identified per sector
- Table 20: Data table of Education needs for Fonfuka Council Area in the basic and secondary education sectors
- Table 21: Health Needs Fonfuka
- Table 22: Water needs Fonfuka
- Table 23: Social Infrastructure needs Fonfuka
- Table 24: Road needs Fonfuka
- Table 25: Priority projects per village
- Table 26: Logical framework Public Health
- Table 27: Logical framework Basic Education
- Table 28: Logical framework Secondary Education
- Table 29: Logical framework Water and Energy
- Table 30: Logical framework Commerce
- Table 31: Logical framework Transport
- Table 32: Logical framework Public Works
- Table 33: Logical framework Culture
- Table 34: Logical framework Environment and protection of Nature
- Table 35: Logical framework Livestock, Fisheries and Animal Husbandry
- Table 36: Logical framework Agriculture and Rural Development
- *Table 37: Logical framework Women Empowerment and the family*
- Table 38: Logical framework Social Affairs
- Table 39: Logical framework Small and Medium size enterprise
- Table 40: Logical framework Communication
- Table 41: Logical framework Employment and vocational training
- Table 42: Logical framework Youth Affairs

- Table 43: Logical framework Sports and Physical Education
- Table 44: Logical framework forestry and wild life
- Table 45: Logical framework Labour and social security
- Table 46: Logical frameworkUurban Development and Housing
- Table 47: Logical framework State property and land tenure
- Table 48: Logical framework Post and telecommunications
- Table 49: Logical framework Tourism
- Table 50: Logical framework Mines and Technological Development
- Table 51: Logical framework Scientific Research and Innovation
- Table 52: Logical Framework State Property and Land Tenure
- Table 53: Spacial planning of infrastructures
- Table 54: Land use/Land cover of the Fonfuka Municipality
- Table 55Analyzing Land Use Zoning: Problems, Constraints, Strengths, Potentials
- Table 56: CDP budget 2012
- Table 57: Tri annual planning of priority projects
- Table 58: Annual Investment Plan of priority projects
- Table 59: Operational Plan for Vulnerable Population
- Table 60: Main potential impacts (social and environmental) and Mitigation measures
- Table 61: Simplified Socio-environnemental management Plan
- Table 62: Procurement Plan or contract award plan

# LIST OF FIGURES

Figure 1: location map Fonfuka Council area (Bum)

Figure 2: Secondary Education map Fonfuka

Figure 3: Basic Education map Fonfuka

Figure 4Health Map Fonfuka

Figure 5: Roads in Fonfuka

# LIST OF ABBREVIATIONS

CNPS National Social Insurance Fund FSLC First School Leaving Certificate

MINEPAT Ministry of Economy, Planning and Regional Development

SG Secretary General

SWOT Strengths, Weaknesses, Opportunities and Threats analysis

BSC Bachelor of Science

CDO Council Development Officer
CDP Council Development Plan

CEFAM Centre de Formation pour Administration Municipale

CFO Council Financial Officer CIG, Common Initiative Group

COMINSUD Community Initiative for Sustainable Development

CPDM Cameroon People Democratic Movement

CRTV Cameroon Radio and Television

**CVUC** Union of Cities and Councils Cameroon

DO Divisional Officer

FEICOM Fonds Spécial d'Equipement et d'Intervention Intercommunale

GBNS Government Biligual Nursery School

GNS Government Nursery School

GP DERUDEP Grass field Participatory Decentralised Rural development Project

GS Government School

GSS Government Secondary School

ICT Information and Communication Technogy

LDF Local Development Fund

MBOSCUDA Mbororo Social and Cultural Development Association

NGOs Non Governmental Organisations

O/L Ordinary Level

PIB Public Investment Budget

PLEG Professeur De Lycee Enseigniuement General

PNDP National Community Driven Development Programme

RAP Resettlement Action Plan RSA Royal Society of Arts SDO Senior Divisional Officer

VDC, Village Development Committee VIP Ventilated Improved Pit Latrine

# Section 1.

#### 1 Introduction

#### 1.1 Context and justification

The Ministry of Economy, Planning and Regional Development (MINEPAT) elaborated the Cameroon vision 2035 and the Growth and Employment strategy to assist regional and local councils in the decentralisation process. It is through this process that the National community Driven Development Program (PNDP) is put in place to accompany regional and local government in the decentralisation process.

Within the framework of the elaboration of the council development plan for Fonfuka, the council is taking responsibilities in the progressive decentralization process by equipping herself with necessary tools needed to achieve an effective participation in the development process. By embracing the decentralisation process councils are taking a central position and should become real actors in the process of socio-economic development and thus contribute in the implementation of the strategy for growth and employment. This process is thus supported by the PNDP with basis being convention TDC N° 015/MINEPAT/DRNW/PNDP/CRCNW/TU of 22<sup>nd</sup> February 2011 signed between the Fonfuka Council and the National Community Driven Development Program (PNDP). Community Initiative for Sustainable Development (COMINSUD) a local support organization was selected and engaged for the elaboration of a Council Development Plan (CDP) by contract N° 001/11/CTB/SC. To this effect, COMINSUD has carried out various participatory diagnoses (Council Institutional diagnosis, urban space diagnosis and Village diagnosis).

The National Community Driven Development Program has as general objective to contribute in improving in a sustainable manner the living conditions of rural masses, with emphasis on the inclusion of the vulnerable (cripple, blind, elderly, dumps and orphans), marginalised (Mbororos) and the very poor (poor ill-health and resource-limited) segments of the populations.

Various diagnoses and surveys conducted present a reference situation of the council area and the context in which planning process is carried out. Decentralized local institutions (Regions and councils) are at the centre of PNDP's activities that lay emphasis on the utmost participation of grassroots population, the sector representatives, Administrative authorities and the society at large. The end-users and beneficiaries of their program are therefore councils and their population. The Council Development Plan (CDP) is elaborated in a participatory manner

whereby all stakeholders are fully involved in order to contribute and share their own ideas and experiences to enhance the development of the council area.

#### 1.2 CDP objective

The Council Development Plan (CDP) is a document that provides a clear picture of the council area through various diagnoses; council institutional diagnoses, urban space as well as village diagnoses carried out. It is intended to serve as working and lobbying tool for the municipal authorities in the mobilisation of resources, potentials and capacities. The document therefore presents the desired goal, objectives, actions and the activities that the council plans to realize within a stated period.

#### 1.3 Structure of the work

This Report is divided into two sections; first section presents the Executive summary, the table of contents, list of tables, figures and abbreviations. This section of the report also dwells on the introduction, context, and objectives of the CDP layout of the report and ends with the methodology of the process of conducting the work. Here, the methodology used in the various stages to come out with the CDP is presented; the methodology used in the baseline data collection and validation, the council urban space diagnosis and analysis, the Council Institutional diagnosis and analysis, the participatory Village diagnosis, consolidation of analysis, planning workshop and programming.

The second section which is the main body work of the work is presented in parts.

Part I presents the council area. It gives a presentation of the council; population, location map, councillors, historical profile. The report presents the climate, soils, hydrology amongst others and goes further to analyse the potential of the council in terms of socio-economic importance. The report also examines the human and natural resources available in the council area.

Part II presents the diagnostic results of the council area; the analysis of problems identified in the various sectors and proposed solutions.

Part III presents the strategic planning. It starts with the councils' vision and objectives of the Council Development Plan. Next is a presentation of the logical framework of the various government ministerial sectors. The spatial planning of the priority infrastructure projects for

the Council area is presented closely followed by a presentation of the management of the urban space and the Land use management plan of the council space.

Part IV presents the operational planning. Here the CDP budget is presented followed by the triennal plan then the annual investment plan of the priority sectors which is established based on the investment budget available for the first year 2012. This is followed by the procurement Plan then the environmental management summary framework.

Part V is the concluding part of the CDP; the steering committee appointed to follow up the CDP is highlighted. The indicators for monitoring and evaluating the CDP, the follow up tools and monitoring frequency in the follow up plan and the review mechanism of the CDP is presented. This part presents an information plan and communication on the implementation of the CDP. The report rounds up with some recommendations and annex items mentioned in the main body of the report.

# 2 Methodology

#### 2.1 Preparatory process

# **2.1.1** Getting in contact with Municipal Authorities

A first contact meeting with the council executives and COMINSUD was held after signing the contract. During this meeting the steps in the process were discussed and the programme of work, roles and responsibilities agreed upon. Inportant dates in the process were equally identified and agreed upon. The restitution of the training to both the LSO Team members and council Steering committee in a joint session with the intension of having a common understanding was carried out on the 18<sup>th</sup> and 19<sup>th</sup> of July 2011

# 2.1.2 Informing and sensitizing local Administrative Authorities.

On the 13<sup>th</sup> of July 2011 the LSO team planned and visited the SDO in Fundong. The SDO was informed of the task of the LSO and the team presented to him. The SDO was very pleased to receive the Team and gave them words of encouragement on their task in an area with a difficult terrain.

#### 2.1.3 Informing and sensitizing other parties involved

Through the use of letters requesting for collaboration COMINSUD was introduced to the sector heads of Boyo Division. The letters contained the area of collaboration namely in the provision of Baseline Data, information on stakeholders and partners, activities, and an anlysis of the sector with respect to the fonfuka Council. The letters equally presented the plea for the Sector heads to participate in meetings that would be coming up in other to make the plan realistic.

The team members visited the DO and Brigade Commander for Bum, informed them of the process and the need for them to provide the needed security cover.

The population of the council Area was informed of the process through Posters and anouncements in Churches and markets in the Municipality. On the day of the launching the public was sensitised on the process through a presentation of the steps in the process and the roles and responsibilities of the different stakeholders. A proposed plan and timetable for the village meetings was also presented and adopted on the day of the launching

#### 2.1.4 Putting in place of an institutional and operational arrangement.

Within the framework of the process of elaborating the CDP a municipal decision appointed a CDP steering committee. The decision spelt out the role of the committee members and the responsibility of the council with respect to the resources at the disposal of the committee members. At the head of the committee was the 1<sup>st</sup> deputy Mayor and as Secretary was the Council Development Officer. The members of the committee were duely notified.

# 2.1.5 Launching Workshop

After discussing with the Council, SDO and DO the launching of the CDP process was fixed for 14<sup>th</sup> of July 2011. The event saw the presence of the DO who was the chief launcher, the massive attendance of the traditional leaders, sector heads based in Fonfuka, a cross section of the population and PNDP. During the launching the Steering committee team was presented to the public and officially installed by the DO for Bum. The LSO team was equally presented to the public; name of team members and roles. The public was sensitised on the process through a presentation of the steps in the process and the roles and responsibilities of the different stakeholders. This was then followed by questions and answers from stakeholders. Questions varied and ranged from the process of elaborating the CDP, the role of stakeholders in the process and the end product. The 1<sup>St</sup> Deputy Mayor, the LSO or PNDP representative gave precise answers to the pre ocupations.

A proposed plan and timetable for the village meetings was also presented and adopted. The launching that saw close to 78 persons closed with refreshment provided by the Council and LSO.

## 2.2 Collecting and analysis of information

#### 2.2.1 Base line and cartographic mapping data collection.

Baseline Data collection was done from the 1<sup>st</sup> of August - 28<sup>th</sup> August 2011. A team of 4 persons was charged with the collection of the necessary primary and secondary data that was available on the council area and required for the planning. Data was collected from all sectors and decentralised services within the Council area of the Fonfuka Council and in Fundong, the seat of the majority of the sector offices for Boyo, on the Fonfuka Council area. For sectors present in Fonfuka, there is the Inspectorate of Basic Education, the Sub Divisional delegation of Agriculture and Rural Development (MINADER), Forestry and Wildlife (MINFOF), and the Chief of Centre for the Medicalised Health Centre Fonfuka (for MINSANTE). Data were collected from these services, the council, health units and all schools within Fonfuka. Further data was collected at the Divisional Delegation of Public Works (MINTP), Water and Energy (MINEE), Secondary Education (MINSEC), Livestock Fisheries and Animal Industry, Social Affairs, Employment and Vocational Training, Youth Affairs, Sports and Physical Education, Environment and Protection of Nature (MINEP), Small and Medium Sized Enterprises, Social Economy and Handicraft (MINPMEESA), Post and Telecommunication (MINPOSTEL).

Primary data was collected using structured and semi-structured questionnaires administered to the personnel within the services and to targeted stakeholders. In addition secondary data was collected from documents in the council and the various sectors. The Fonfuka Council Area Monographic reports undertaken by MDD was very useful to this work. Other secondary data were collected from the 2005 population and housing census.

At the end of the data collection, the information was typed into various suitable computer programs; Excel and Word for analysis and presentation. The results were then printed out and ready for presentation to the stakeholders for verification and eventually to the council.

The validation of the baseline data was done at two levels. At the level of the sectorials the print outs were presented and discussed with the sector heads in Boyo on the 7<sup>th</sup> to 12<sup>th</sup> of November 2011. The necessary adjustments and inputs were obtained. At the level of the council the restitution was in a workshop at the Fonfuka Council on the 14<sup>th</sup>. This workshop brought together the council executive, the steering committee and other stakeholders from whom data was collected. The method used was to read the report page by page and made the necessary corrections taking into consideration the inputs from the sector heads. There was great debate over certain sections of the report as regard the population figures of the villages of the Council area. After deliberation

and suggestions, the session recommended that the baseline can be validated following the corrections made to the original work by the sector heads and the participants of the workshop.

#### 2.2.2 At the Level of the Council Institution (CID)

For council Institutional diagnosis, two team members were in charge of data collection. This was through discussions and document review especially the budget and administrative accounts of the council for 2008, 2009 and 2010. The information was collected on Human resource; personnel, council services, councillors and council committees. On financial resources information was collected on Budget process role of councilors in the process, the trends over the past years with respect to budgets and realisations. On Management of assets the type, quantity, value and mode of management were collected. Information on the management of relations within and without the council with its collaborators and partners was collected through discussions with the 1<sup>st</sup> deputy mayor and Secretary General of the council. This same discussion was held with a good number of the collaborators and partners who the team could meet in order to arrive at points of convergence. For some sectors the information was scanty as a result of the fact that the interventions of the sector are remote from the council area.

At the end of the Council Institutional Diagnosis (CID) data collection, the information was typed into various suitable computer programs; Excel and Word for analysis and presentation. The results were then printed out and ready for presentation to the Council for verification and eventually validation.

The validation of the CID data was done on the 10<sup>th</sup> of November 2011. This workshop brought together the council executive and the steering committee. The method used was to read the report page by page, making the necessary corrections. After deliberation and suggestions, the session recommended that the CID can be validated following the corrections made to the original work by the sector heads and the participants of the workshop.

# 2.2.3 At the level of Council Urban Space

This exercise took place from the 17<sup>th</sup> to the 28<sup>th</sup> of July 2011. Data were collected from socio-professional and trade groups, vulnerable populations in the urban space, the council and the sector heads.

First the team worked with the council to identify the different socio professional group representatives and the contacts of some vulnerable persons in the Urban space. Through the use of structured and semi-structured questionnaires administered to the targeted persons contacted Data was collected.

The validation of the urban space data was done at two levels. For the sector heads the tables with the analysis was discussed and adjusted and moved correct. At the level of the council on the 15<sup>th</sup> of November 2011 in a workshop organised at the Council the urban space data was validated. This workshop brought together the council executive, the steering committee and other stakeholders from whom data were collected. The problems identified in the urban space were presented. There was brainstorming in groups to improve on, adjust or add information on the tables of the analysis of the problems of the various sectors (core problem, causes and effects) and the identification of possible solutions to these problems. This was followed by restitution in plenary and adoption of the work.

#### 2.2.4 At the village level

The 16 villages of Fonfuka Council area were the focus of the village meetings. The tentative programme agreed on during the launching was reproduced on large posters and posted in the villages of the council area. Announcements were made in churches and meeting houses on the date for each village. The LSO team and the councillors worked together to ensure that the population was sufficiently aware of their meeting dates, venue and equally on the importance of the exercise and the need for massive attendance and fair representation of all gender groups in the village. The population was encouraged to support the meetings with food for them as the LSO team would not be able to feed entire villages. Lastly the populations were advised to attend the meetings with an open mind and ready to participate in identifying their problems. For Sawi village there was an adjustment of the earlier proposed date date as the Chief of the village was to attend a meeting with the administration.

During the village meetings problems in the villages were identified with the following tools and with the active participation of the population;

- Drawing of the Village map which is a sketch map not drawn to scale by the participants at the workshop. It presents the most important institutions, infrastructures, land use and resources of the community, from where some constraints and potentials of the village can be identified. The maps were drawn on cardboards then consolidated on a clean sheet of paper. Local signs and symbols were used to represent features on the map which also had a key. For each village meeting, groups of village members drew this maps and restituted to the rest of the participants in planary
- A Transect walk, which is a walk along a defined path (point A to B) in the village with the persons concerned observing and taking note of features along the path. It presents a cross section view of all what is observed along the path such as; Settlement type, Forest,

- Hydrology, sand, stones, soil type. For each village meeting, groups of village members did this walk and restituted to the rest of the participants in planary
- Venn diagram, which is a set of circles that presents the relationship between institutions in the community. It presents the different institutions in the community and the kind of link or interaction that exist between them as well as a picture of the type of institutions that exist, their sizes and collaboration amongst them. For each village meeting a group of village members identified the institutions and drew the venn diagram that was restituted to the rest of the participants in planary
- Semi structured interview (SSI), a set of guided questions designed to facilitate the collection of information in a structured manner. It presents a short list of questions set out in a chronological order to collect information on very specific issues in an objective manner. Along the meetings these interviews were conducted and the information collected.

Problem tree which is a method of analysing problems to establish the deep rooted causes and effects. It presents the core problem to be addressed at the centre with the root causes below and effects above. In plenary the population identified the problems sector by sector and did the analysis facilitated by the LSO team members to come out with problems, cuases, effects, potentials, local solutions and proposed solutions. For each village the population elected and put in place a local follow up committee that will be responsible for follow up of local solutions and eventual mobilisation and follow up of village projects. At the end of each village meeting, the different problem sectors were then ranked in decreasing order of pertinence using the pairwise ranking technique, subsequently followed by the planning of the sectors, beginning with the most pertinent to the least. This was then incorporated in the various village reports.

#### 2.3 Consolidation of data mapping and diagnosis

The data collected from the different sources was used to fill excel consolidation sheets prepared for the purpose. The consolidation sheets captured information on key sectors like education, health, water, routes, electricity, markets, social infrastructures, vulnerable population.

# 2.4 Planning workshop, resource mobilization and programming

# 2.4.1 Preparation of the planning workshop

The LSO Team and council agreed upon and scheduled the planning workshop on 23<sup>rd</sup> to 25<sup>th</sup> and 26<sup>th</sup> November 2011. Invitations were sent out to the two main categories of participants for the workshop. Considering the perculiar nature of Fonfuka council accessibility, the workshop was held in two venues. In Fundong for sector heads and in Fonfuka for Councilors and steering committee.

Based on the information collected, the analysis of the problems and the consolidation of the data proposed logical frames for all the sectors were prepared by the LSO team. The logical frames were presented and discussed in the preparatory meeting with sector heads for Boyo in the premises of the delegation of women empowerment and the family in Fundong. During the meeting the log frames were discussed, adjusted and validated by the sector heads.

# 2.4.2 Planning

The planning workshop brought together the council executive councilors and steering committee members. For two days the participants worked on the preprepared planning tables whose basis was the log frames. The council executive presented the available resources and based on this the participants then worked out an annual plan. This was followed on the second day of the workshop by discussions and identification of the triannial plan for the council.

#### 2.4.3 Mobilisation of resources

During the launching workshop the council was advised to start the process of mobilising resources for the first year of the CDP at least. During the planning workshop the first Deputy Mayor and the Secretary General presented information on the 2012 envelope of the council. As at the date the council had at its disposal for investment projects resources from the PNDP and the council.

# 2.4.4 Programming

The programming of priority micro projects was one of the activities of the planning workshop. During this activity, the available sure resources were presented. The list of priority projects was also presented. By facilitating the pair wise ranking of these priority projects the participants (Councilors) in a seriene atmosphere saw their priorities ranked. The projects were listed and amounts from the available resources apportioned to these projects.

#### 2.5 Implementation of participatory monitoring and evaluation mechanism

The Fonfuka CDP implementation, monitoring and evaluation mechanism was presented by the LSO during the planning workshop under the aspect of programming. The LSO promised to include technical follow up sheets to follow up the execution of the CDP at the end of the CDP process. These sheets when produced will specify the content and periodicity to assess the implementation of the CDP. The participants were informed that the CDP is to be updated each year.

# **Section II**

# Part I.

#### 3 BRIEF PRESENTATION OF THE COUNCIL AREA

# 3.1 Description of the municipality

# 3.1.1 Description of the Council area

Bum Sub Division is located in Boyo Division with its headquarters in Fonfuka. The Sub Division has boundaries with Misaje Sub Division in the East, Wum sub division in the South, Belo and Fundong sub divisions in the West, Fundong and Furawa sub divisions in the North. The municipality is situated between latitudes 10 degrees 8 seconds and 10 degrees and 32 seconds east of Greenwich Meridian and between longitude 6 degrees and 23 seconds and 6 degrees 39 seconds North of the equator.

# 3.1.2 Number of villages and population

The Council area is made of 16 villages. The table below shows the villages and the population breakdown as provided by community members during the participatory village meetings that were organise to diagnose village problems. Official statistics put the population figure at 27,750 persons

Table 1 Population breakdown Fonfuka Council

| Village    | Men    | Women  | Youth  | Children | Total  |
|------------|--------|--------|--------|----------|--------|
| Buabua     | 1000   | 2000   | 1350   | 1000     | 5350   |
| Fonfuka    | 3,000  | 4000   | 1500   | 3500     | 12,000 |
| Kichako    | 100    | 120    | 54     | 76       | 350    |
| Kichowi    | 1,000  | 1700   | 612    | 740      | 4,052  |
| Kimbi      | 1,177  | 1485   | 1075   | 1300     | 5,037  |
| Konene     | 4,000  | 5000   | 550    | 450      | 10,000 |
| Laka-Bum   | 307    | 460    | 120    | 120      | 1,007  |
| Mbamlu     | 2,000  | 2500   | 2500   | 1000     | 8,000  |
| Mbuk       | 900    | 1100   | 650    | 350      | 3,000  |
| Mungong    | 2500   | 3000   | 850    | 650      | 7,000  |
| Ngonavisi  | 300    | 350    | 100    | 110      | 860    |
| Ngunabum   | 200    | 300    | 200    | 200      | 900    |
| Ngunakimbi | 990    | 1030   | 700    | 1300     | 4,020  |
| Saff       | 1500   | 1800   | 700    | 500      | 4,500  |
| Sawi       | 163    | 199    | 66     | 45       | 473    |
| Subum      | 700    | 1400   | 250    | 150      | 2,500  |
| Total      | 19,637 | 25,444 | 10,427 | 11,191   | 66,699 |

Source: CDP Village meetings Fonfuka Council

# Location map

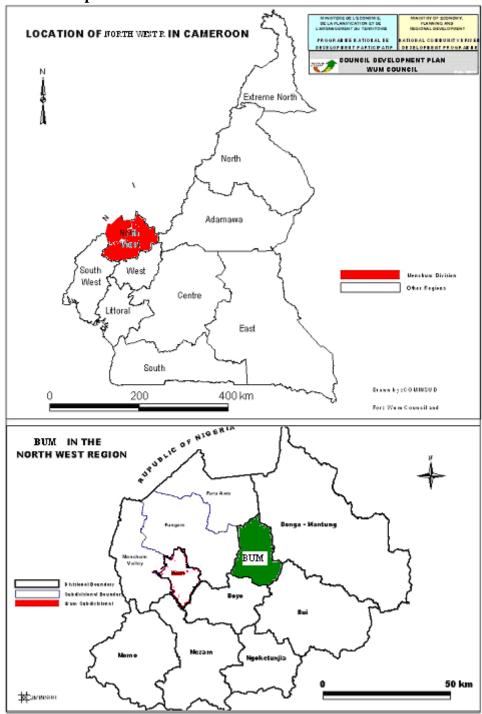


Figure 1: location map Fonfuka Council area (Bum)

#### 3.1.3 Councilors

At the start of the current mandate there were 25 councilors all from the Cameroon People Democratic Movement (CPDM) party. 3 councillors of the current mandate have died leaving the council with 22 councillors. The council is headed by an elected Mayor and two deputies who are equally elected by the other councillors. A Secretary General, appointed by the government, assists them on technical matters. Two of the councillors are female and 20 are male. A majority of the councillors belong to the Bum clan, four to the Fulani clan, one from the Faat clan, two from the Mbamlu clan and one from the Mbuk Clan. Amongst the councillors from the Fulani clan one is an Ardo, and two are Wakili which is a title for a leader.

Table 2: Situation of councillors in the Fonfuka Council area

| Total | Men | Women | Deceased |
|-------|-----|-------|----------|
| 25    | 20  | 2     | 3        |

Source: Fonfuka Council 2011

#### 3.2 Historitical profile

Before 1894 Lord Lugard the British Administrator introduced the local government system when Southern Cameroon was part of Nigeria. He divided Nigeria into the Northern and Southern regions. The Southern region included Southern Cameroon.

Councils were introduced in Southern Cameroon in about 1945 based on ethnic groups. The Tikari group that included Bum fell under South East Federation of councils with its administrative headquarters in Ndop. The chairman was the divisional officer of Bamenda who was a British man. In 1948 the administrative structure of the council was modified and the Wum Divisional council was created and headed by Mr Lucas Ncham from Biango in Kom.

Two years later in 1950, another modification of the council structure was introduced and the Kom Clan council or Kom Native Authority was created. The chairman was the divisional officer who was a British man. In 1963 the Kom\_Bum caretaker council was created with it's headquarter in Njinikom and its first officially appointed chairman was Mr Cyril Muteh Mbeh from Kom under West Cameroon. On July 15<sup>th</sup> 1968 the Cameroon Secretary of State for the Interior, Hon. B.T. Sakah, issued a revocation letter reference NO. WCLN. 145 that terminated the caretaker council and created the Kom\_Bum council. The headquarters remained in Njinikom and the first officially appointed chairman was Mr S.C.Wainfoin from Kom.

In 1972 the council was renamed as Kom Bum council. The headquarters was moved to Fundong while Mr. S.C. Wainfoin remained as chairman. By 1978 Mr. Itoe was the divisional officer and the administrator of the council and its name was changed once more to Fundong Rural Council.

From 20th August 1982 to 20th July 1985 Mr. Solomon Prombo Pongong was the divisional officer and became the first Municipal Administrator under the new council law of 1972.

From 20th July 1985Mr. E. N. Ndi from Kom was the first Municipal Fundong Rural Council Administrator when the name of the council was changed once more to Fundong Rural council.

From November 6th 1987 to 1996 Mr. Francis C. Ngam from Kom was the second and last Municipal Administrator of Fundong Rural Council.

The Fonfuka council went operational in 1996 from a Presidential Decree. It was amongst the three new councils that were carved out from the then Fundong Rural Council that covered the whole of Boyo Division. The other councils created at the same time in the division include Njinikom Council and Belo Council.

In the municipal election of 1996, the ruling Cameroon Peoples Democratic Movement ( C PDM) party won by forfeiture because the list of councillors for the main opposition party the social Democratic Front party(SDF) was rejected to be incomplete. Mr. Wango Muang Emmanuel was the first Mayor, assisted by Mr. Yai Philip Tah, First Deputy Mayor and Mr. Saidou Balla, Second Deputy Mayor.

In 2002 Municipal election the SDF won the elections. Mr Ngong Langha Samuel became the Mayor, assisted by Mr. Nuhu Saidou as first deputy Mayor and Mrs. Lengha Nenyoh Trefena as second Deputy Mayor. About a year in office, a controversy arose that Mr. Ngong Langha Samuel did not win the elections to be Mayor, but Mr. Kwanga Samuel, another SDF militant councillor. A team came from the administration and deposed Mayor Ngong Langha Samuel and installed Mr. Kwangha Samuel as Mayor. Barely four months in the office, there was an indication from the administration to the councillors that the election of the Lord Mayor must be reconducted.

On the 9th December 2003 officials of SDF party and the SDO for Boyo came and reconducted the election of the Mayor and Mr. Ngong Langha Samuel won and was installed on the spot.

During the 2007 Municipal and parliamentary elections the Cameroon Peoples Democratic Movement (C PDM) party won the elections. At the head of the council is Mayor Wanlo John assisted by two deputies and Mr Njakoi Moses the Secretary General.

#### 3.3 Main potentials and resources of the Council

#### 3.3.1 Topography

The council area is characterized by undulating hills some with large rocks, valleys and plains. The hills and valleys are characteristic features in the whole municipality while the plains are typical along the River Kimbi through Fonfuka Village and the Kimbi Game Reserve. Other plains are found in Konene, Buabua, and Subum. The highest elevation is about 2020m around the Saff, Sawi and Laka Bum hills and the lowest is 1000m around the Kimbi Plain. Many rivers and streams can be found in the whole of the municipality, which take their rise from the surrounding hills.

#### **3.3.2** Climate

Fonfuka Council area has the equatorial rainforest climate, which is characterized by two distinct seasons; the rainy and the dry seasons. The dry season runs from October to March and is characterized by high temperatures. The rainy season begins in March and ends in October with its peak periods in July and August. It is characterized by low temperatures. It is worth noting that during the months of December and January, the air is very dry and cold in the morning and evening periods and very hot in the afternoon periods. This period between December and January is known as the harmattan. In general, the lowland areas are warmer than the highland areas. This explains why the temperature of Fonfuka village is warmer than that of Saff, Sawi, Lakabum and other villages located up in the highland areas.

# 3.3.3 Hydrology

The municipality is richly blessed with streams and two main rivers and their tributaries give rise to wetlands. Very prominent is River Kimbi, which is the main tributary of River Katsina Ala in Nigeria. River Kimbi flows from Noni through Mbuk, Kichowi, Ngunakimbi, Mulung and Fonfuka and Faat Kimbi. River Jongah flows through Buabua and Subum. Farming activities take place in the wetlands in which vegetables, maize, cocoyam, beans, etc are grown.

#### **3.3.4 Soils**

The main soil types found in this municipality include alluvial soils in the lowland, wetland areas and plains. In the hilly slopes the thin immature, young soils are common and underlined by the

granite parent material with little organic materials. These soils are affected by heavy leaching. Humus or topsoil are found mostly in the valleys and hilltops and are good in the cultivation of potatoes, beans, maize, coco yams, groundnuts and vegetables.

#### **3.3.5 Flora**

The vegetation is mainly montane, sub-montane forest and domesticated sub-montane forest. The remnant of the forest has characteristic tree species like Nitia sp, Noxia sp, Sheflicia sp and Gnedia sp. The domesticated sub-montane landscape which now looks like grasslands are occupied mainly by grazers for the rearing of cattle, sheep, goats and horses. This landscape gives beautiful green touristic sceneries during the rainy seasons. In the dry seasons, they are almost bare due to the over exploitation by cattle and constant bush fire.

#### 3.3.6 Forest resources

Some of the common timber species found include iroko, Maliana, aiele (bush plum), Maobi.

Non timber forest products (NTFP) include: *Irvingnia* (bush mango), *njangsah* and *aiele* (bush plum), kola nut. There is no official data on the type and quantity of NTFP resources found in the forest.

#### 3.3.7 Kimbi Game Reserve

Kimbi Game Reserve was created in 1964 according to the West Cameroon Gazette No 30. It is located in Boyo Division in Bum Sub Division in the North West Region of Cameroon. The reserve is host to some tree, bird and animal species. No actual census has been carried out since the creation of the reserve; hence the need for management plans.

# **3.3.8 Farming**

Farming is the top economic activity in Fonfuka Municipality. Above 95% of the population is engaged in farming. Food crops are cultivated far off the settlement area while cash crops are cultivated beside the settlement area. The men are involved in the cultivation of cash crops, which include mainly coffee (Arabic), plantains and palms for palm wine and oil production. Food crops are mostly cultivated by women and include potatoes, beans. Maize, coco yams, groundnut, soyabeans, etc. The farmlands are mostly in many fertile plains.

The Subum people are spread across Buabua and Kimbi camps. Those from Kimbi have not got enough fertile land and are forced to go back and farm in Subum where they stay for a short while to clear, plant, harvest and return to Kimbi.

# 3.3.9 Grazing

This is a big contributor to the economy of Fonfuka council area. Large herds of livestock are owned by the Fulani/ Mbororo and Akus in this area. Grazing lands are found mostly in the hillsides. Most village conflicts are centered on farmer-grazer issues. This is because most grazing lands are not demarcated and leads to either the grazer encroaching into farmlands and or the farmer encroaching into the grazing land. This calls for concern from the administration and the council to look for a proper way of solving this problem.

#### 3.3.10 Mineral Resources

Sand, stones and clay are some of the minerals that can be found in this area. However, the council is yet to exploit these minerals fully. Sand is exploited at the individual level. The other minerals like the quartz deposits that are said to be found in the area are not confirmed until a comprehensive survey is undertaken.

# 3.4 An analysis of the potentials and constraints of the biophysical milieu of Fonfuka council area

The table below presents an analysis of the potentials and constraints of the biophysical milieu of Fonfuka council area

Table 3 Potentials and constraints of the biophysical milieu

| Aspect  | Potentials                                 | Constraints                                 |
|---------|--|---|
| Climate | Fonfuka has a Sub Equatorial type of       | Harsh dry seasons lead to the drying up     |
|         | climate with a 7 months rainy season and   | of vegetation, and streams making the       |
|         | annual rain fall of well over 2200mm thus  | rearing of animals difficult. Dry seasons   |
|         | favouring agricultural activities.         | too are dusty and favour the spread of      |
|         | The dry season last for five months giving | diseases like catarrh and cough             |
|         | time for the harvest of food crops and     | Heavy rains provoke landslides, as well     |
|         | preparation of farmlands.                  | as erosion especially on the stretch of the |
|         |  | ring road and floods along the Kimbi        |
|         | The temperatures in Fonfuka favours the    | and Mbuk rivers                             |
|         | cultivation of a varity of crops such as   | Temperatures vary very fast in Fonfuka      |
|         | maize, soyer beans, beans, groundnuts,     | especially in the dry seasons when the      |
|         | cassava, plantains, cocoa, coffee, palms   | mornings and evenings are very cold and     |
|         | etc  | the afternoons extremely dry and hot        |

| Soils          | For soils Fonfuka has sandy and loam soils that are favourable for the cultivation of crops such as maize, soya beans, beans, groundnuts, cassava, plantains, cocoa, coffee, palms. There are remnants of volcanic soils, especially of basaltic origin rendering the soils fertile.  One finds loam and clayish soils, usually very black, deep and fertile  | Areas with sandy soils have a low rate of water retention thus rendering the use of these soils to be short lived.  Most of the soils are being eroded by run off rains coupled with the destruction of vegetation cover. This renders the soils poor. Erosion of soils leads to heavy deposition in flood plains causing floods |
|----------------|---|--|
| Relief         | There are both hilly and gentle slopping areas in Fonfuka which favours different types of activities like cattle rearing and farming. The hilly and sloppy areas are used mostly for grazing because most of the rain water from these areas easily runs down hill.  | Some very steep hills like in Konene,<br>Saff, Mbamlu, Sawi make the<br>construction of roads and bridges very<br>difficult.<br>Hills have also facilitatated erosion in<br>some areas making them infertile and<br>promoting flooding in low land areas.  |
| Hydrology      | Fonfuka has a good number of water bodies which include the Kimbi, Mbuk rivers and the Mungong rivers. These have high potentials for tourism and water supply and a potential for hydroelectricity. The flooded plains have a potential for rice cultivation. Most rivers in Fonfuka have a potential for the extraction of sand   | Heavy rains in the rainy season lead to flooding around rivers. This is the case in Mbuk and Mbamlu rivers   |
| Vegetation     | Savannah areas in Fonfuka favour the grazing of cattle, reason why a good number of the council dwellers are Mbororos who herd cattle. Small patches of montane forest provide wood, for domestic use Forest patches such as in the Kimbi reserve, which is one of 11 protected areas in the Region also has a tourism potential. Other forest such as the council forest are used mostly for fuel wood | Burning of land for pasture regeneration and as a cheap means of clearing degrades the soils and reduces biodiversity and vegetation  Cutting down of forest for wood and other uses leads to degradation of vegetation.  All these exposes the soil and favours erosion   |
| Fauna          | The Kimbi game reserve by its very status presents a great potential for wild life species.   | Most of the animals have been illegally hunted or chased away by wild fires thus putting the area at risk of loosing all if not most of the protected species of animals therein.  |
| Protected area | The large expanse of the Kimbi game reserve and its very status presents a great potential for wild life species and tourism. In addition it is host to many plants species and helps in biodiversity conservation. The reserve could, also supply honey, fish  | Most activities within the reserve are illegal and there is the risk of species extinction.  There is encroachment and bush fires for hunting, grazing and farming   |

|           | and land for farming rice.   |  |
|-----------|--|--|
| Mineral   | Fonfuka has mineral resources such as  |  |
| Resources | sand, clay and stones and quartz. This could be a great source of income and employment for quite a number of persons. Sand is gotten mostly from rivers and stone from hill sides | Bad roads linking the sites and the end users limit the exploitation of these resources for commercial purposes. |

Source: interviews and discussions

# 3.5 Description of potentials of the socio-economic milieu

#### 3.5.1 Settlement

Three settlement patterns are found in this municipality namely: scattered, linear and nuclear settlements. Scattered Settlement are found in farmlands with dotted houses all over the place.

Most of the villages are in the form of linear settlements situated along the roadside. Buabua is a typical linear settlement where the camp for survivors of Lake Nyos disaster of 1986 was constructed on the road as well as Kimbi town, Mungong, Mbamlu and Mbuk. Nucleated settlement is found in Fonfuka. Being the divisional headquarters administrative offices and residence for workers has influenced the settlement pattern to take this form. The main markets and small markets have equally contributed to this type of settlement. Sawi and Lakabum are nucleated settlements.

# 3.5.2 Ethnic Groups

The Bum people as they are called have eleven main fondoms, clans, chiefdoms or villages. When we add the Aku, Hausa and Fulani, there are fourteen ethnic groups. There are also other ethnic groups like the Nso, Oku's, Nkanchi's and Wimbum's whom because of nearness have migrated and settled there to farm. Other social interactions like marriages have also brought other tribes to the area like Meta, Bafut, Awing, Kom, etc. the Bum people interact widely with their neighbors and beyond following the Geographical layout, historical lineage and its socio-economic advantage.

# 3.5.3 Characterisation of the vulnerable populations

The table below presents the different categories of vulnerable persons in the Council Area. Of a total population figure of 66, 699 presented by the population during the village meetings 22,465 persons fall within the vulnerable category

Table 4: Vulnerable population

| Village    | Cripple | Blind | Dumb/ | Mental | Aged    | Orphans | Needy   | Mbororos/ |
|------------|---------|-------|-------|--------|---------|---------|---------|-----------|
|            |         |       | Deaf  |        | persons | _       | persons | fulani    |
| Buabua     | 5       | 6     | 11    | 3      | 800     | 90      | 100     | 300       |
| Fonfuka    | 3       | 10    | 6     | 11     | 1900    | 50      | 20      | 340       |
| Kichako    | 3       | 2     | 6     | 2      | 150     | 10      | 15      | 75        |
| Kichowi    | 7       | 9     | 6     | 7      | 73      | 20      | 16      | 560       |
| Kimbi      | 2       | 10    | 4     | 2      | 459     | 70      | 20      | 720       |
| Konene     | 5       | 15    | 20    | 25     | 2000    | 60      | 30      | 1330      |
| Lakabum    | 2       | 3     | 2     | 1      | 195     | 18      | 12      | 285       |
| Mbamlu     | 2       | 5     | 2     | 2      | 316     | 34      | 73      | 3150      |
| Mbuk       | 3       | 8     | 2     | 4      | 230     | 40      | 86      | 1300      |
| Mungong    | 2       | 4     | 2     | 3      | 205     | 68      | 15      | 1500      |
| Ngunabum   | 2       | 3     | 4     | 6      | 150     | 24      | 11      | 900       |
| Ngunakimbi | 5       | 4     | 4     | 2      | 450     | 20      | 70      | 350       |
| Ngunavisi  | 1       | 1     | 1     | 1      | 5       | 3       | 6       | 100       |
| Saff       | 2       | 3     | 5     | 2      | 50      | 100     | 20      | 1000      |
| Sawi       | 9       | 6     | 7     | 8      | 65      | 18      | 17      | 1340      |
| Subum      | 2       | 3     | 2     | 70     | 1       | 400     | 50      | 200       |
| TOTAL      | 55      | 92    | 84    | 149    | 7049    | 1025    | 561     | 13450     |

Source: CDP Village meetings Fonfuka Council

# 3.5.4 Agriculture

Despite the importance of agriculture to the economy, many farmers still carry out subsistence farming with the main crop produced being maize. Other crops produced though in very small quantities are beans, cassava, cocoa yams, plantains, pine apples, vegetables ("Njamanjama"). The council area abounds with potential to produce all these crops in large qualities. Mix cropping is very common here as farmers seek to maximize land use. Farm sizes are generally small. The farms are usually made up of two to three small plots located in different places. There is little use of inputs like fertilizers and pesticides and production and productivity is very low. Cash crop production is limited to Robusta coffee with low quality of the beans and the price is very low and palm nuts for palm oil. The potential to produce palm oil, cocoa, in large quantities is there.

Common problems include: poor soils, inaccessibility to modern farm tools and inputs, destruction of crops by domestic animals, farmer-grazer conflicts, unorganized markets, poor farm –market roads and low farm income.

#### 3.5.5 Commerce

There are four main markets that operate at full potential once per week in the following order, Fonfuka, Kimbi, Subum and Konene. Traders visit these markets from the sub divisional villages and neighboring Mesaje, Nkambe and Fundong Sub Divisions. The Subum market is the largest weekly market in all and deals with cattle as well. Foodstuffs, meat, pigs, goats and chickens, palm oil are supplied while secondhand dresses, shoes, salt, rice, pots, buckets, beer, fish, etc are sold. The Fonfuka weekly market holds right into the late hours of the night. People drink and enjoy themselves. Fonfuka town has a functional small daily market. Small daily markets are common in each village.

The cattle markets in Konene and Subum coincide with the weekly market and attract a lot of dealers in cattle. The volume of cattle sold in the sub division is not known because no statistics are kept on the movement of cattle. A large number of cattle are moved to the major market in Bamenda where the price is better.

This is dominated by activities of the informal sector. Trade takes place in the markets described above. Cattle remains the most valuable commodity that leaves Bum Sub Division through Subum market and Konene market to Fundong, Bamenda, Bafoussam down to Douala and the South West Regions. "Bayam Sellams" travel to Bum and buy foodstuff at very low prices especially after the harvest season to Nkambe. Palm oil is locally produced but not much to satisfy outside demand. Most of the oil sold in Subum market comes from Zhoa, which is the major supplier. Secondhand dresses and other articles such as rice, salt, fish, soap, dresses, etc are bought from Bamenda, Kumbo and Nkambe to Bum for retailing.

#### **3.5.6 Tourism**

Very little tourism activities take place in the municipality but however the bulk of tourists constitute traders and business persons who come weekly to attend the various village markets. They come mostly from neighboring villages and sub divisional towns and spend the whole day. A few sleeping rooms are available in Fonfuka and Konene. The municipality has rich potential for eco-tourism. Its vast river plains covered with corn fields, excellent rock climbing cliffs, good

biking road net work, horse riding with a magnificent view, several palaces, shrines and caves are there to entertain tourists. The roads, accommodation facilities, trained manpower, communication network for mobile phones and CRTV remain the major obstacle to its development. If the Kimbi Game Reserve is properly managed, it could be a big tourism asset in the municipality.

#### 3.5.7 Administrative Services

Bum sub Division has just 6 sectors implanted within the sub division namely: Agriculture, Livestock, Forestry, Environment, Basic Education and the Divisional Officer. The rest of the sectors are represented at the Boyo divisional head quarters Fundong.

# 3.5.8 Local development actors

Table 5: Synthesis tables of main Institutions (CIGs, associations, NGOs, Projects, etc) involved in the council

| the council   |   |
|---|---|
| Institution   | Actions carried out   |
| GP DERUDEP  | Has carried out 7 projects in the council area in the domain of Water, classrooms and sales points  The building at the health centre is not completed. Sources say local contribution was the problem  |
| Governance and Civil Society<br>Fund (Fond GSC)   | Co funded the 2006 monographic study of the council   |
| FEICOM  | Has carried out projects in the council area in the domain of classrooms, butchery in the market and the ongoing construction of the council chambers   |
| PNDP  | Support the council in the ongoing decentralisation process through direct financial support, capacity building, human resource improvement and the technical support in the elaboration of a council development plan for the council  |
| NGOs, CIG, Development<br>Associations( BDU,<br>BUKILSDA, BDA, KYA,<br>FAKCUDA, MUCUDA,<br>NVDU, KYCUDA, SADA | They are a vital partner of the council in development, mobilisation of the population and resources and the council recognises this.  The Bum Development Association has been hosting the council since creation and have been carrying out joint projects with the council eg water projects, roads, schools.  The CIGs are partners in the development of the council especially in the domain of food production  The NGOs are providing capacity building to the population in varied domains eg Social Transformation, Economic Empowerment and Information and Communication technology |
| COMINSUD  | -Put in place a micro credit scheme for populations around Kimbi Game Reserve -Implementation of project on Democracy and Empowerment of Women -Elaboration of the CDP of the council   |

# 3.5.9 Potentials and constraints of the socio-economic milieu

The table below presents an analysis of the socio-economic milieu of Funfuka Council area

Table 6 Potentials and constraints of the socio-economic milieu

| Domain              | Potentials  | Constraints  |
|---------------------|---|--|
| Agriculture         | The soil type of the council area favours the cultivation of a variety of food crops such as maize, beans, cassava, sweet potatoes, soyer beans cocoyams. Cash crops such as palms, pineapples, coffee and cocoa are equally produced. There is the availability of vast land that can be used to expand the farms. The planes in Subum and Buabua were once WADA rice fields thus rice production can be a big booster of the agricultural strength of the council area.   | The insufficiency of capital poses a problem for expansion. Only local traditional methods of cultivation are still being used and these can not exploit the land resource to a maximum. Farmer grazer conflicts constraint the establishment of large farms away from home for fear of destruction by animals. The continuous burning of the hills for new pasture has led to exposure of the soils that is causing erosion with the consequence of soil depletion.  The uncertainty that plaques the population of Subum and Buabua make it difficult is a limiting factor to the area especially rice cultivation |
| Animal<br>Husbandry | Fish cultivation was greatly practiced in Mbamlu in the past. The availability of water and swamps continue to present a potential for this practice.  Cattle production remains the main stay of the Fulani or Mbororo populations in the council area. The vast land with grassy hills in the rainy season and wet valleys supports the cattle production and has greatly reduced the nomadic tendencies of the Herders/grazers.  Other animals likes pigs and goats are equally produced in the area though in small qualities. There is a potential for optimal production of these animals as there is a ready market outside the council area especially in the nearby big towns. | Constant flooding during the rainy season does not favour fish farming that used the water bed. Farmer grazer conflict had led to un healthy relationships between grazers and farmers.  |
| Craftsmanship       | Craft is not extensively being practiced in Fonfuka despite the abundance of raw materials that could be obtained from the  | There is no sales point, centre or market for craft in the council area despite the tourist potentials.  |
|                     | raffia and oil palms.  The potential for craft production exist and   | The rapid aging of the craft producers and none transfer of the skills to the  |

| Domain  | Potentials   | Constraints   |
|---|--|---|
|   | is demonstrated by the fact that the old<br>people talk of local craft they produced<br>many years back. Locally made bamboo<br>baskets and chairs, wood sculptures are<br>produced and used locally.  | young generation, no customers to promote sales coupled with the high rate of rural exodus is greatly reducing the rate of production of craft.   |
| Commerce  | Fonfuka has 4 markets; a Central Market known as the Fonfuka market which holds every day though the main activity holds on a larger scale once every week on days commonly called Fonfuka Market Day. The other markets are the Subum Markets that is mainly a cattle market but with other side commercial activities each day the market is holding. The Konene market is equally a weekly market with the sales of cattle and other commercial goods. The Kimbi Market is equally a weekly market with the sales of commercial goods. These markets are a great potential to the Fonfuka people as most households and traders within Fundong, Misaje, Nkambe and its environs stream into Fonfuka for the buying and selling of food and other household needs. | The level of production of local food crops, economic crops, craft, and other local produce is very low and thus does not really attract buyers who may want to come into Fonfuka to buy in large quantities but for cattle that comes to the market in significant quantities. The Fonfuka market starts after 2:00PM on the market days and this does not favour foreign commercial exchange. After 6:00PM the main activity is the sales of the locally produced drink called "shaa" High poverty levels have made the council sheds in the Fonfuka market to stand un occupied despite the fact the council is giving them out at a very low monthly fee of 500FCFA There is poor organization among the few producers and this makes it difficult for them to attract external buyers or determine the price of their produce. The influx of "Bayam Sellams" is still to be experienced in Fonfuka The Fonfuka market is not fenced and thus security in the market is a problem. This has given ground for the non existence of closing hours for the market. |
| Industry  | Industrial practices in Fonfuka are mostly in areas of palm oil processing and cassava production in small scale, "Shaa" production in large scale. These are the main sources of income to most households in Fonfuka.  | The industrial sector in Fonfuka is not developed due to absence of electricity, consequently lack of processing machines.  |
| Services<br>(Bank,<br>Transport etc)<br>/ Private<br>Sector | Two micro financial institutionnamely Jordan Bank and the Fonfuka Credit Union render a variety of services to the population such as savings, loans and money transfers etc.  | This structures are found only in Fonfuka central and Kimbi so can't serve the whole Council Area considering its vast nature.  |

| Domain | Potentials                                      | Constraints                            |
|--------|---|--|
|        | Transport                                       | The transport sector in Fonfuka is not |
|        | The council area is all linked at least by foot | well developed as there is a poor road |
|        | paths if not developed roads.                   | net work with the absence of a bridge  |
|        | The introduction of moto bikes has greatly      | over river Mbuk thus dividing the      |
|        | facilitated movement in and out of              | council area into two halves. This has |
|        | communities where before now trekking was       | led to the non availability of public  |
|        | the only means of movement.                     | vehicles but for bikes that manage to  |
|        |   | ply the roads. The ring road which     |
|        |   | passes through Fonfuka is not tarred   |
|        |   | and not convenient for movement of     |
|        |   | vehicles.                              |
|        |   | Farm to market roads during the rainy  |
|        |   | season are slippery and practically    |
|        |   | impassable and this makes              |
|        |   | transportation very difficult coupled  |
|        |   | with the hilly and stony terrain.      |

Source: document review/Observation and discusions during CDP survey

# 3.6 Thematic maps

#### 3.6.1 Education

Education in the Fonfuka Council area includes basic (nursery, primary), and secondary Grammar and Technical. Generally the schools in the Council area are faced with numerous problems. These include insufficient staff, inadequate and insufficient buildings, insufficient benches, insufficient and in some cases absence of basic facilities like water, toilets, playgrounds, electricity and inadequate didactic materials.

# a) Secondary Education

Fonfuka council area has 6 secondary schools namely GHS Fonfuka, GSS Bua Bua, GSS Konene GTC Kimbi, GTC Fonfuka and Community Technical School Saff. The table below shows the state of these schools.

Table 7 Secondary school situation Fonfuka Council

| Village | Population | School  | Enrollment | Number of  | Type and number of structure/        |
|---------|------------|---------|------------|------------|--------------------------------------|
|         | of the     |         |            | personnel  | equipment                            |
|         | village    |         |            |            |                                      |
|         |            | GSS Bua | 30         |            | - Classes hold in the community      |
|         |            | Bua     |            |            | hall                                 |
|         |            |         |            |            | - Building under construction ( 7    |
|         |            |         |            |            | classrooms)                          |
|         |            |         |            |            | - 30 desks                           |
|         |            |         |            |            | - No toilet, play ground and water   |
| Buabua  | 3,000      |         |            |            | point                                |
|         |            | GHS     | 714        | 24 staff ( | - 7 blocks (2 standard blocks in     |
|         |            | Fonfuka |            | 16         | good condition, 1 destroyed by       |
|         |            |         |            | permanent  | wind)                                |
|         |            |         |            | and 8      | - 14 classrooms ( 5 average          |
|         |            |         |            | temporal)  | classrooms, 2 destroyed by wind      |
|         |            |         |            | made up of | - 341 benches, 24 chairs, 23 tables, |
|         |            |         |            | 20 males   | 1 computer, 1 printer, 1             |
|         |            |         |            | and 4      | photocopier, 1 generator, 1 latrine, |
|         |            |         |            | females    | Non Functional stand tap,            |
|         |            |         |            |            | Undeveloped play ground, No          |
| Fonfuka | 12,000     |         |            |            | fence round the school               |
| Kichako | 350        | None    |            |            |                                      |
| Kichowi | 4,052      | None    |            |            |                                      |
| Kimbi   |            | GTC     | 132        |            | - 6 classrooms                       |
|         |            | Kimbi   |            |            | - 2 standard blocks                  |
|         |            |         |            |            | - 240 desks                          |
|         |            |         |            |            | - 1 plank block                      |
|         |            |         |            |            | - No play ground                     |
|         | 5,037      |         |            |            | - No water source                    |

|           |        |           |     | - No fence round the school        |
|-----------|--------|-----------|-----|------------------------------------|
|           |        | GSS       | 221 | - 5 classrooms                     |
|           |        | Konene    |     | - 2 blocks, 1 standard (2          |
|           |        |           |     | classrooms), 1 mud (3 classrooms)  |
|           |        |           |     | - 96 desks                         |
|           |        |           |     | - No toilets                       |
|           |        |           |     | - Has stand tap                    |
|           |        |           |     | - Has a play ground                |
| Konene    | 10,000 |           |     | - No fence round the school        |
| Laka-bum  | 1,007  | None      |     |                                    |
| Mbamlu    | 8,000  | None      |     |                                    |
| Mbuk      |        | GTC       | 45  | - Classes hold in Bum Development  |
|           |        | Fonfuka   |     | Union Hall                         |
|           |        |           |     | - 50 desks, 24 chairs              |
|           |        |           |     | - No workshops                     |
|           | 3,000  |           |     | - No fence round the school        |
| Mungong   | 7,000  | None      |     |                                    |
| Ngonavisi | 860    | None      |     |                                    |
| Ngunabum  | 900    | None      |     |                                    |
| Ngunakimb |        | None      |     |                                    |
| i         | 4,020  |           |     |                                    |
| Saff      |        | Commun    |     | - Classes hold in the Former Agric |
|           |        | ity       |     | post ( 2 classrooms)               |
|           |        | Technical |     | - No play ground, no toilet, no    |
|           |        | School    |     | water point                        |
|           | 4,500  | Saff      |     | - No fence round the school        |
| Sawi      | 473    | None      |     |                                    |
| Subum     | 2,500  | None      |     |                                    |

Source: document review/Observation and discusions during CDP survey

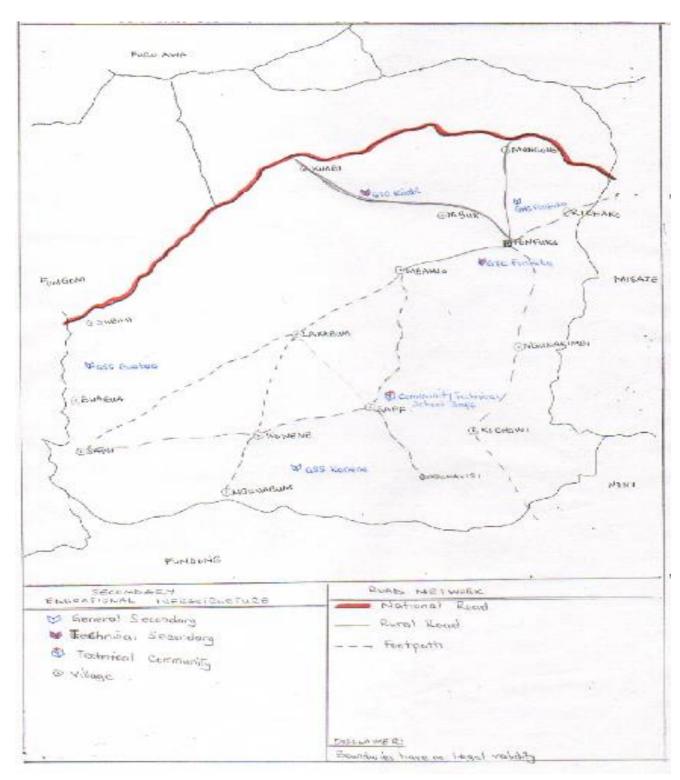


Figure 2: Secondary Education map Fonfuka

### b) Basic Education

The situation of Basic Education in the Fonfuka Council area is summarized in the table below. The table presents the situation of primary schools with respect to the villages where they are found, enrolment, staffing situation, buildings/ classrooms and equipment available.

Table 8: Situation of primary schools

| Village | Populati  | School          | Enrollmen | Number  | Type and number of structure/  |  |  |  |  |  |  |
|---------|-----------|-----------------|-----------|---------|--|--|--|--|--|--|--|
|         | on of the |                 | t         | of      | equipment  |  |  |  |  |  |  |
|         | village   |                 |           | Teacher |  |  |  |  |  |  |  |
|         |           |                 |           | S       |  |  |  |  |  |  |  |
|         |           | G.S Bua bua     | 258       | 6       | 7 classrooms, playground, toilets, 150                                     |  |  |  |  |  |  |
|         |           |                 |           |         | desks, 5 chairs, 4 tables  |  |  |  |  |  |  |
|         |           | G.S             | 195       | 3       | 2 classrooms (1 mud, 1 thatch) no  |  |  |  |  |  |  |
|         |           | Chongkang       |           |         | playground, no toilet, no water point, 30 desks, 1 chair                   |  |  |  |  |  |  |
|         |           | G.S Nguklu      | 217       | 4       | 2 classroom (1 mud building), no   |  |  |  |  |  |  |
|         |           | _               |           |         | playground, no toilet, no water point, 20 desks                            |  |  |  |  |  |  |
| Buabua  | 3,000     | GNS Buabua      | 35        | 1       | No premises, holds in community hall, 20 tables                            |  |  |  |  |  |  |
|         |           | G.BPS           | 193       | 4       | 2 classrooms, no play ground, no water                                     |  |  |  |  |  |  |
|         |           | Fonfuka         |           |         | point, 120 desks, 4 chairs, 1 table  |  |  |  |  |  |  |
|         |           | G.S Njinijuo    | 183       | 3       | 6 classrooms (1 standard building, 1 mud                                   |  |  |  |  |  |  |
|         |           |                 |           |         | and 1 thatch), 40 desks, 2 chairs  |  |  |  |  |  |  |
|         |           | GBNS<br>Fonfuka | 50        | 2       | in a rented premises, 20 tables  |  |  |  |  |  |  |
|         |           | G.S Fonfuka     | 397       | 5       | Under rehabilitation, has playground, toilet, no waterpoint                |  |  |  |  |  |  |
|         |           | G.S Mulung      | 270       | 6       | 2 standard classrooms, has playground, no toilet, no water point, 68 desks |  |  |  |  |  |  |
|         |           | C.S Fonfuka     | 76        | 4       | toriou, no mater permi, oc desino  |  |  |  |  |  |  |
| Fonfuka | 12,000    | CNS Fonfuka     | 39        | 2       | 100 desks, 3 chairs 2 tables   |  |  |  |  |  |  |
| Kichako | 350       | G.S Kichako     | 80        | 3       | 10 desks   |  |  |  |  |  |  |
|         |           | G.S Kichowi     | 303       | 3       | 3 classrooms ( 2 mud buildings), no  |  |  |  |  |  |  |
|         |           |                 |           |         | playground, no toilet, no water point, 30                                  |  |  |  |  |  |  |
| Kichowi | 4,052     |                 |           |         | desks, 2 chairs, 1 table   |  |  |  |  |  |  |
| Kimbi   | ,         | G.S Kimbi       | 225       | 6       | 4 classrooms (2 dilapidating, constructed                                  |  |  |  |  |  |  |
|         |           |                 |           |         | with cement and 2 mud) no toilet, no                                       |  |  |  |  |  |  |
|         |           |                 |           |         | water point, play ground, 40 desks, 2                                      |  |  |  |  |  |  |
|         |           |                 |           |         | chairs, 2 tables   |  |  |  |  |  |  |
|         |           | GNS Kimbi       | 40        | 1       | Holds in community hall, 20 tables   |  |  |  |  |  |  |
|         |           | IPS Kimbi       | 77        | 4       | 4 classrooms (wooden building) no  |  |  |  |  |  |  |
|         |           |                 |           |         | playground, no toilet, no water point                                      |  |  |  |  |  |  |
|         |           | PS Kimbi        |           |         | 2 classrooms, no playground, no toilet, no                                 |  |  |  |  |  |  |
|         | 5,037     |                 |           |         | water point  |  |  |  |  |  |  |

|                |        | CS Kimbi                         |     |   |   |
|----------------|--------|----------------------------------|-----|---|---|
|                |        | C.S Konene                       | 104 | 3 | 1 mud block (5 classrooms), playground, tap, no toilet  |
|                |        | CBC Konene                       | 157 | 3 | 5 classrooms (1 mud block), playground, no toilet, no water point   |
| Konene         | 10,000 | IPS Konene                       |     |   | in a rented room at the market  |
| Lakabum        | ,      | G.S                              | 156 | 4 | 2 classrooms, no playground, no toilet, no  |
|                |        | Bahlilaka –<br>Bum               |     |   | water point, 60 desks, 2 chairs, 2 tables   |
|                | 4.00-  | G.S Beng                         | 142 | 3 | 2 mud classrooms, no playground, no   |
|                | 1,007  |                                  |     |   | toilet, no water point, 20 desks  |
| Mbamlu         | 8,000  | G.S Ngen                         | 201 | 3 | 5 classrooms (1 mud block and 2 standard blocks), 75 desks, 1 chair, 1 table  |
| Mbuk           |        | G.S Songka                       | 241 | 3 | 6 classrooms (2 standard blocks and 1 mud block), has playground, no toilet, no water point, 40 desks, 2 chairs, 2 tables |
|                | 3,000  | G.S<br>Tonghaki                  | 302 | 5 | 3 standard classrooms, no playground, no toilet, no water point, 45 desks, 2 chairs, 2 tables                             |
|                |        | G.S<br>Mungong                   | 210 | 5 | 4 standard classrooms, no stand tap, has pit toilet and playground, 100 desks, 2 chairs, 5 tables                         |
|                |        | C.S<br>Mungong                   | 76  | 2 | 2 classrooms, no toilet, no water point, playground   |
| Mungong        | 7,000  | IPS Mungong                      | 93  | 1 | in a rented premises  |
| Ngonavis<br>i  | 860    | G.S<br>Ngonavisi                 | 230 | 4 | 5 classrooms (2 mud blocks), has playground, no toilet, no water point, 30 desks, 2 chairs, 2 tables                      |
| Ngunabu<br>m   | 900    | G.S<br>Ngunabum                  | 322 | 6 | 5 classrooms (1 standard building and 1 mud), no playground, no toilet, no water point, 70 desks, 2 chairs, 2 tables      |
| Ngunaki<br>mbi | 4,020  | G.S<br>Ngunakimbi                | 241 | 3 | 3 classrooms (1 mud building) has playground, no toilet, no water point, 30 desks, 1 table                                |
| Saff           |        | G.S Saff                         | 263 | 5 | 5 classrooms (2 blocks, 1 of cement and 1 mud bricks), 60 3 seater desks, 1 chair, 1 table                                |
|                | 4,500  | G.S Fusejuo<br>GS Kituma         | 211 | 7 | 4 classrooms (1 Thatch building, 1 mud building), has playground, no toilet, no water point, 40 desks, 1 chair            |
| Sawi           | 473    | G.S<br>Yunghachum<br>GS Finangha | 246 | 6 | 1 mud building, no toilet, no water point,<br>25 desks, 1 chair, 1 table  |
| Subum          | 2,500  | GS Subum                         | 54  | 1 | Thatch hut, 12 desks, no toilet, no water point   |

Source: baseline data (Inspectorate of Basic Education) and cartographic survey

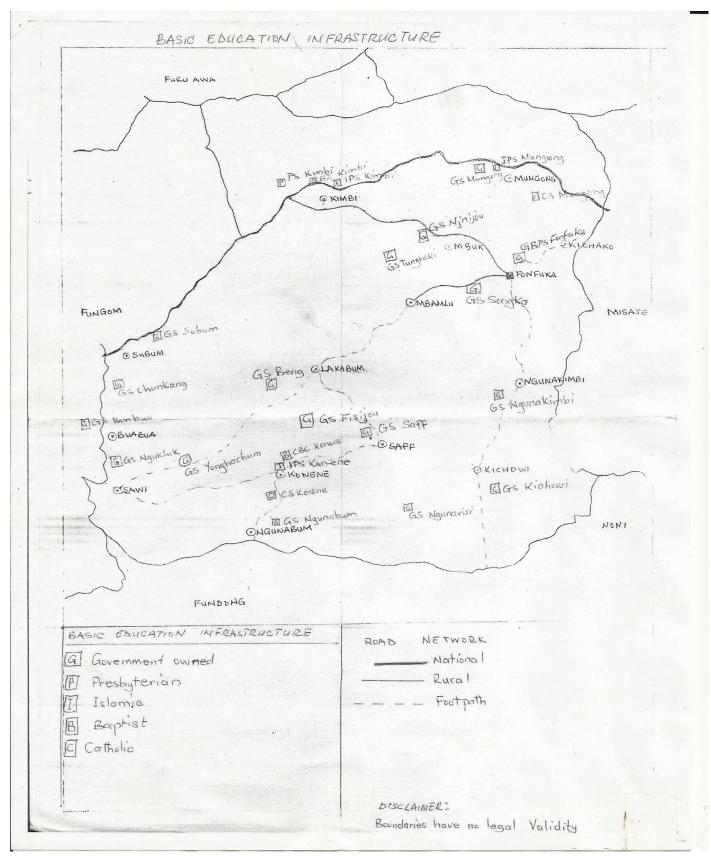


Figure 3: Basic Education map Fonfuka

#### 3.6.2 Public Health

Fonfuka has three health facilities namely Fonfuka Medicalised health center, Buabua Integrated health centre and Konene Integrated health centre. These health centers are poorly equipped and understaffed. Due to the location of health centers and the poor road network many people trek for very long distances to reach these health centers. Common health malaises are

- Malaria, HIV/AIDS, Onchocercose, Pneumonia, Ascaris, Amoebic dysentery, Trichonomiasis, Fungi (yeast) infection, Syphilis,

Malaria remains an endemic disease to the Council area. There is no epidemic in the council area

Table 9 Situation of Health Facilities in Fonfuka

| Village    | Population | <b>Health Center</b> | Number of        | Type and number of equipment            |
|------------|------------|----------------------|------------------|---|
|            |            |                      | personnel        |   |
|            |            | Bua Bua Health       | - 4 personnel    | - 12 beds, 1 microscope                 |
|            |            | Center               |                  | - Under equipped laboratory             |
|            |            |                      |                  | - Maternity ward                        |
|            |            |                      |                  | -Water point that needs rehabilitation  |
|            |            |                      |                  | - New building under construction       |
|            |            |                      |                  | - A latrine present, A kitchen for      |
| Buabua     | 3,000      |                      |                  | patients                                |
|            |            | Fonfuka              | - 2 Permanent    | - 15 beds, 2 microscopes                |
|            |            | Medicalised          | nurses           | - 1 electrical centrifuge               |
|            |            | Health Center        | - 6 Temporal     | - 2 stand taps available                |
|            |            |                      | staff            | - A latrine present                     |
|            |            |                      |                  | - Incubator bacterial culture           |
|            |            |                      |                  | - 1 gas cooker, Kitchen for patients    |
| Fonfuka    | 12,000     |                      |                  | - Doctor's residence                    |
| Kichako    | 350        | None                 |                  |   |
| Kichowi    | 4,052      | None                 |                  |   |
| Kimbi      | 5,037      | None                 |                  |   |
|            |            | Konene Health        | 1 permanent      | - 9 beds, 1 latrine                     |
| Konene     | 10,000     | Center               | 5 temporal staff | - Water point that needs rehabilitation |
| Laka-bum   | 1,007      | None                 |                  |   |
| Mbamlu     | 8,000      | None                 |                  |   |
| Mbuk       | 3,000      | None                 |                  |   |
| Mungong    | 7,000      | None                 |                  |   |
| Ngonavisi  | 860        | None                 |                  |   |
| Ngunabum   | 900        | None                 |                  |   |
| Ngunakimbi | 4,020      | None                 |                  |   |
| Saff       | 4,500      | None                 |                  |   |
| Sawi       | 473        | None                 |                  |   |
| Subum      | 2,500      | None                 |                  |   |

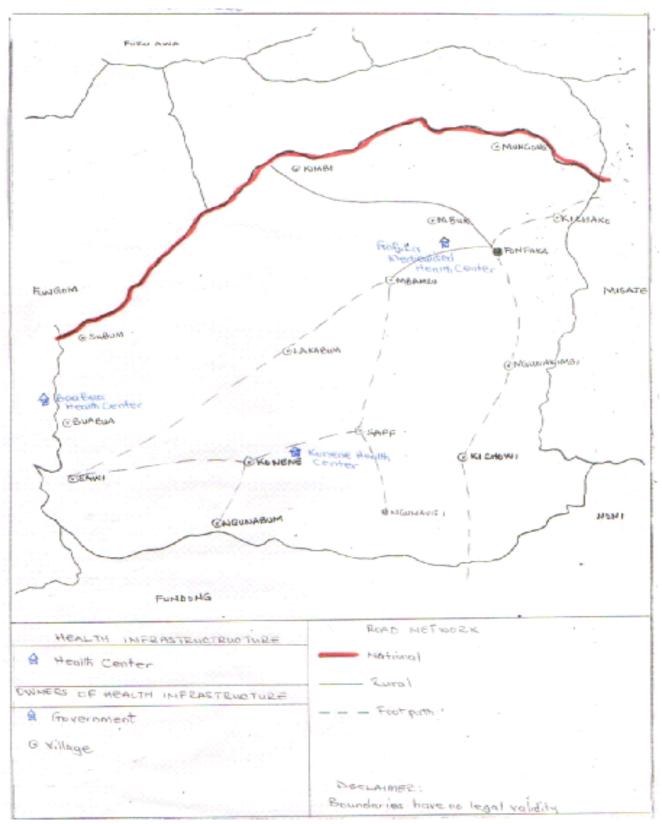


Figure 4: Health Map Fonfuka

#### **3.6.3 Water**

Despite the vast area only 3 villages have access to pipe-borne water. These are Bua Bua, Fonfuka and Mbuk. The water situation in these villages is thus:

Table 10 Portable water situation Fonfuka

| Village    | Population | Number of stand taps | Number functional     | Number not |
|------------|------------|----------------------|-----------------------|------------|
|            | _          | •                    |                       | functional |
| Buabua     | 3,000      | 11                   | 7 (3 loose tap heads) | 4          |
| Fonfuka    | 12,000     | 6                    | 5                     | 1          |
| Kichako    | 350        | 0                    |                       |            |
| Kichowi    | 4,052      | 0                    |                       |            |
| Kimbi      | 5,037      | 0                    |                       |            |
| Konene     | 10,000     | 12                   | 8 (3 loose tap heads) | 4          |
| Laka-bum   | 1,007      | 0                    |                       |            |
| Mbamlu     | 8,000      | 0                    |                       |            |
| Mbuk       | 3,000      | 0                    |                       |            |
| Mungong    | 7,000      | 0                    |                       |            |
| Ngonavisi  | 860        | 0                    |                       |            |
| Ngunabum   | 900        | 0                    |                       |            |
| Ngunakimbi | 4,020      | 0                    |                       |            |
| Saff       | 4,500      | 0                    |                       |            |
| Sawi       | 473        | 0                    |                       |            |
| Subum      | 2,500      | 0                    |                       |            |

Source: Observation and discusions during CDP survey

#### **3.6.4 Energy**

All of Fonfuka Council area is not electrified. Individuals use generators, hurricane lamps, rechargeable lamps and wood for energy.

#### 3.6.5 Road network

Fonfuka council area has a variety of road types that form the road network. Part of the ring road (national road No 11) is in the council area and runs through Bua Bua Subum, Kimbi and Mungong. There is a rural road from Kimbi to Fonfuka center and Fonfuka to Misaje council area. The remaining roads are mostly foot paths, some of which can be plied by bikes, especially in the dry season and others that are only accessible by foot. Accessibility into the council area remains a major development challenge. The table below presents the road situation of the council at the time of the planning.

Table 11 Road situation of the Fonfuka Council

| Road              | Length  | Category       | State   |
|-------------------|---------|----------------|---|
| Fonfuka – Bua Bua | 42.7 km | - Fonfuka –    | Poor. Maintenance going on parts of the road.     |
|                   |         | Kimbi (rural)  | Generally characterized by pot holes and gulley,  |
|                   |         | - Kimbi – Bua  | no gutters, some bridges and culverts need        |
|                   |         | bua (National) | rehabilitation                                    |
| Fonfuka - Mbamlu  | 1.7 km  | - Rural        | Foot path, plied by bikes. Mbuk bridge needs      |
|                   |         |                | construction                                      |
| Fonfuka - Misaje  | 9.7 km  | - Rural        | Hand dug road, 5 plank bridges, no gutters,       |
|                   |         |                | potholes  |
| Fonfuka - Mulung  | 3.0 km  | - Rural        | Foot path, bumpy, plied by bikes                  |
| Kimbi - Mungong   | 16.3 km | - National     | Potholes, bad culverts                            |
| Konene - Ngunabum | 1.7 km  | - Foot path    | Plied by bikes, potholes, too narrow              |
| Konene - Sawi     | 3.3km   | - Foot path    | Plied partly by bikes, bumpy and hill, part being |
|                   |         |                | open up manually                                  |
| Laka Bum - Sawi   | 5.7 km  | - Foot path    | Foot path, cannot be plied by bikes, open streams |
| Mbamlu - Konene   | 21.6 km | - Foot path    | Plied by bikes seasonally, plank bridges          |
| Mbamlu – Laka Bum | 7.2 km  | - Foot path    | Foot path, cannot be plied by bikes, open streams |
| Mulung - Kichowi  | 11.9 km | - Foot path    | Foot path, cannot be plied by bikes, open         |
|                   |         |                | streams, 2 hammocks                               |
| Saff - Fisejeu    | 1.7 km  | - Foot path    | Foot path, cannot be plied by bikes, open streams |
| Saff - Ngunavisi  | 2.7 km  | - Foot path    | Foot path, plied by bikes seasonally, open        |
|                   |         |                | streams   |
| Songka - Tonghaki | 6.0 km  | - Foot path    | Foot path, cannot be plied by bikes, open         |
|                   |         |                | streams, plank bridges                            |

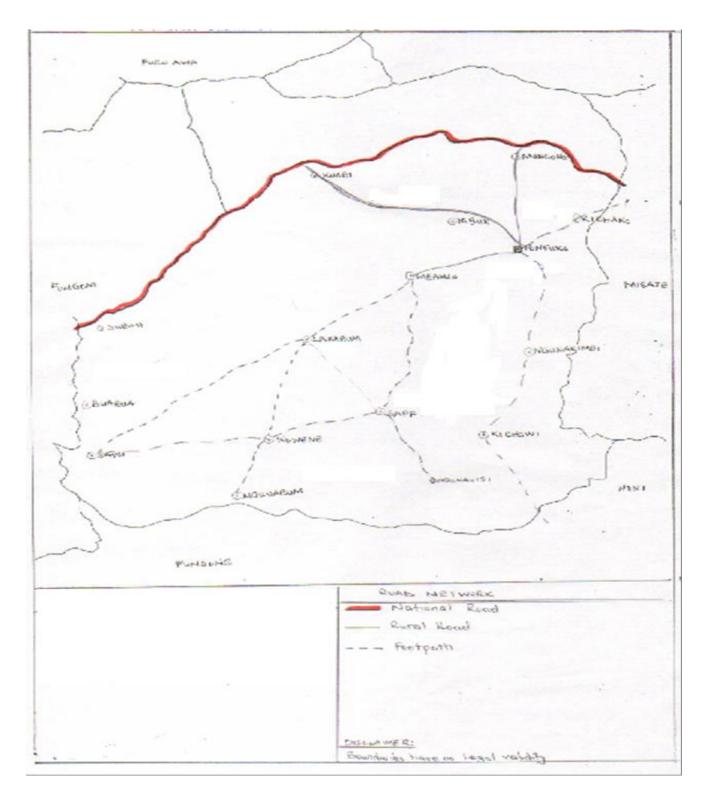


Figure 5: Roads in Fonfuka

#### 3.6.6 Markets and storage structures

Fonfuka area has the following major markets, Fonfuka market, Konene market, Bua bua market, Kimbi market, Subum market, Saff market. There are other smaller markets/ sales points in Kichowi, Tonghaki (Mbuk). There is no storage facility in the council area but for small storage barns owned by individuals that can not hold any significant quantity of food reserves

The table below shows the market situation

Table 12 market Situation Fonfuka Council

| Village    | Population | Market         | Type             | characteristics                      |
|------------|------------|----------------|------------------|--------------------------------------|
|            |            | Bua Bua market | Weekly, rotating | Individuals own houses in the        |
|            |            |                |                  | market, council collects revenue, no |
| Buabua     | 3,000      |                |                  | council sheds, no council office     |
| Fonfuka    | 12,000     | Fonfuka market | Weekly, rotating |                                      |
| Kichako    | 350        | None           |                  |                                      |
|            |            | Kichowi market | Weekly, rotating | Individuals own houses in the        |
|            |            |                |                  | market, council collects revenue, no |
| Kichowi    | 4,052      |                |                  | council sheds, no council office     |
| Kimbi      |            | Kimbi Market   | Weekly, rotating | Individuals own houses in the        |
|            |            |                |                  | market, council collects revenue, no |
|            | 5,037      |                |                  | council sheds, no council office     |
|            |            | Konene market  | Weekly, rotating | Individuals own houses in the        |
|            |            |                |                  | market, council collects revenue.    |
|            |            |                |                  | There is a council office a council  |
| Konene     | 10,000     |                |                  | constructed meat slab                |
| Laka-bum   | 1,007      | None           |                  |                                      |
| Mbamlu     | 8,000      | None           |                  |                                      |
| Mbuk       |            | Tonghaki       | Weekly rotating  | Individuals own houses in the        |
|            |            | market         |                  | market, council collects revenue, no |
|            | 3,000      |                |                  | council sheds, no council office     |
| Mungong    | 7,000      | None           |                  |                                      |
| Ngonavisi  | 860        | None           |                  |                                      |
| Ngunabum   | 900        | None           |                  |                                      |
| Ngunakimbi | 4,020      | None           |                  |                                      |
| Saff       |            | Saff market    | Weekly, rotating | Individuals own houses in the        |
|            |            |                |                  | market, council collects revenue, no |
|            | 4,500      |                |                  | council sheds, no council office     |
| Sawi       | 473        | None           |                  |                                      |
| Subum      |            | Subum Market   | Weekly, rotating | Individuals own houses in the        |
|            |            |                |                  | market, council collects revenue.    |
|            |            |                |                  | There is a council office a few      |
|            | 2,500      |                |                  | council sheds                        |

### 3.6.7 Culture, Sports and leisure equipments

Of the 16 villages in Fonfuka council, only three have some form of a community hall, though all of these are in a very poor state. There is no adequate sports ground or facility in the council area. Below is a table of the situation and state of halls in Fonfuka

Table 13 Hall situation Fonfuka

| Village    | Population | Hall             | State | Characteristics                           |
|------------|------------|------------------|-------|---|
|            |            | Bua Bua          | Bad   | - Constructed in 1993 by the Presbyterian |
|            |            | Cooperative      |       | church in Cameroon as contribution to the |
|            |            | Building         |       | Lake Nyos resettlement scheme             |
|            |            | (Community Hall) |       | - A hall and 3 rooms                      |
|            |            |                  |       | - No fence                                |
|            |            |                  |       | - No reforestation                        |
|            |            |                  |       | - No water point                          |
| Buabua     | 3,000      |                  |       | - Dilapidating                            |
| Fonfuka    | 12,000     | None             |       |   |
| Kichako    | 350        | None             |       |   |
| Kichowi    | 4,052      | None             |       |   |
| Kimbi      |            | Kimbi Community  | Bad   | - Wood Structure                          |
|            |            | hall             |       | - One room                                |
|            |            |                  |       | - Dilapidating                            |
|            |            |                  |       | - No fence                                |
|            |            |                  |       | - No water point                          |
|            |            |                  |       | - No toilet                               |
|            | 5,037      |                  |       | - No rehabilitation                       |
| Konene     | 10,000     | None             |       |   |
| Laka-bum   | 1,007      | None             |       |   |
| Mbamlu     | 8,000      | None             |       |   |
| Mbuk       |            | Bum Development  | Bad   | - Uncompleted                             |
|            |            | Union (BDU) Hall |       | - No door and window shutters, no ceiling |
|            |            |                  |       | , mud floor                               |
|            |            |                  |       | - No rehabilitation                       |
|            |            |                  |       | - No fence                                |
|            | 3,000      |                  |       | - Dilapidating                            |
| Mungong    | 7,000      | None             |       |   |
| Ngonavisi  | 860        | None             |       |   |
| Ngunabum   | 900        | None             |       |   |
| Ngunakimbi | 4,020      | None             |       |   |
| Saff       | 4,500      | None             |       |   |
| Sawi       | 473        | None             |       |   |
| Subum      | 2,500      | None             |       |   |

Source: Observation and discusions during CDP survey

# Part II.

### 4 RESULTS OF THE PARTICIPATORY DIAGNOSIS

#### 4.1 Consolidation of diagnosis information

The data in the sheets that follow below was collected during the survey with the objective of compiling a baseline on some key sectors; water education, health, social infrastructure, vulnerable populations etc

### 4.1.1 Other hydraulic

The table below presents the current water situation in fonfuka council area

Table 14 Water supply in Fonfuka

|         |                   | , , , , , , , , , , , , , , , , , , , | RE             | ALISATION           |               |                 | TRUCTUI<br>RACTERI |                 |                               | I                           | MAINTENAI  | NCE                 | QUANTITY AND QUALITY<br>OF WATER |                  |                            |  |
|---------|-------------------|---------------------------------------|----------------|---------------------|---------------|-----------------|--------------------|-----------------|-------------------------------|-----------------------------|--|---------------------|----------------------------------|------------------|----------------------------|--|
| Village | Population<br>(a) | Others(st and tap)                    | Enterpris<br>e | Source of financing | Fixed<br>Date | Covered<br>work | Cleaned<br>area    | Functioni<br>ng | State<br>of<br>water<br>point | Exploitat<br>ion of<br>work | Existence<br>of a<br>manageme<br>nt<br>committee | CG<br>functionality | Sufficient<br>quantity           | Water<br>quality | water<br>borne<br>diseases |  |
|         |                   | (b)                                   |                |                     |               | (O/N)           | (O/N)              | (O/N)           | (i)                           | (ii)                        | (O/N)  | (O/N)               | (O/N)                            | (iii)            | (O/N)                      |  |
| Buabua  | 3,000             | 1                                     |                | PIB                 |               | О               | О                  | 0               | В                             | EX                          | 0  | 0                   | 0                                | L                | N                          |  |
| Buabua  |                   | 1                                     |                | PIB                 |               | 0               | О                  | О               | R                             | AB                          | N  | N                   |                                  |                  | N                          |  |
| Buabua  |                   | 1                                     |                | PIB                 |               | О               | О                  | О               | R                             | AB                          | N  | N                   |                                  |                  | N                          |  |
| Buabua  |                   | 1                                     |                | PIB                 |               | О               | О                  | О               | В                             | EX                          | О  | 0                   | О                                | L                | N                          |  |
| Buabua  |                   | 1                                     |                | PIB                 |               | О               | О                  | О               | В                             | EX                          | 0  | 0                   | О                                | L                | N                          |  |
| Buabua  |                   | 1                                     |                | PIB                 |               | О               | О                  | О               | В                             | EX                          | О  | О                   | О                                | L                | N                          |  |
| Buabua  |                   | 1                                     |                | PIB                 |               | О               | О                  | 0               | В                             | EX                          | О  | 0                   | О                                | L                | N                          |  |
| Buabua  |                   | 1                                     |                | PIB                 |               | О               | О                  | О               | В                             | EX                          | О  | О                   | О                                | L                | N                          |  |

| Buabua  |        | 1 | PIB           | О | 0 | О | R | AB | N | N |   |   | N |
|---------|--------|---|---------------|---|---|---|---|----|---|---|---|---|---|
| Buabua  |        | 1 | PIB           | О | О | О | R | AB | N | N |   |   | N |
| Buabua  |        | 1 | PIB           | О | О | О | R | AB | N | N |   |   | N |
| Fonfuka | 12,000 | 1 | Communit<br>y | О | О | 0 | В | EX | О | 0 | 0 | L | N |
| Fonfuka |        | 1 | Communit<br>y | О | О | 0 | В | EX | О | О | О | L | N |
| Fonfuka |        | 1 | Communit<br>y | О | О | О | В | EX | 0 | О | О | L | N |
| Fonfuka |        | 1 | Communit<br>y | 0 | О | 0 | В | EX | 0 | О | О | L | N |
| Fonfuka |        | 1 | Communit<br>y | О | 0 | 0 | В | EX | 0 | О | О | L | N |
| Fonfuka |        | 1 | Communit<br>y | О | О | 0 | В | EX | 0 | О | О | L | N |
| KICHAKO | 350    |   |               |   |   |   |   |    |   |   |   |   |   |
| KICHOWI | 4,052  |   |               |   |   |   |   |    |   |   |   |   |   |
| Kimbi   | 5,037  |   |               |   |   |   |   |    |   |   |   |   |   |
| KONENE  | 10,000 |   | Communit      | О | 0 | О | В | EX | О | О | N | L | N |
| KONENE  |        | 1 | Communit<br>y | 0 | О | 0 | В | EX | 0 | О | N | L | N |
| KONENE  |        | 1 | Communit<br>y | N |   | N | R | AB | 0 | О |   |   | N |
| KONENE  |        | 1 | Communit<br>y | N |   | N | R | AB | 0 | О |   |   | N |
| KONENE  |        | 1 | Communit<br>y | 0 | 0 | 0 | В | EX | 0 | О | N | L | N |
| KONENE  |        | 1 | Communit<br>y | О | 0 | 0 | В | EX | 0 | О | N | L | N |
| KONENE  |        | 1 | Communit<br>y | О | 0 | 0 | В | EX | 0 | О | N | L | N |
| KONENE  |        | 1 | Communit<br>y | 0 | 0 | 0 | В | EX | 0 | О | N | L | N |
| KONENE  |        | 1 | Communit<br>y | 0 | О | 0 | В | EX | 0 | О | N | L | N |
| KONENE  |        | 1 | Communit<br>y | N |   | N | R | AB | 0 | О |   |   | N |
| KONENE  |        | 1 | Communit<br>y | 0 | 0 | 0 | В | EX | 0 | О | N | L | N |

|           |        |   | Communit |   |   |   |   |      |   |   |   |   |   |
|-----------|--------|---|----------|---|---|---|---|------|---|---|---|---|---|
| KONENE    |        | 1 | y        | N |   | N | R | AB   | О | О |   |   | N |
|           |        |   | Communit |   |   |   |   |      |   |   |   |   |   |
| KONENE    |        | 1 | у        | О | О | 0 | В | EX   | О | О | N | L | N |
| Laka-bum  | 1,007  |   |          |   |   |   |   |      |   |   |   |   |   |
| Mbamlu    | 8,000  |   |          |   |   |   |   |      |   |   |   |   |   |
| Mbuk      |        |   | Communit |   |   | _ |   |      |   |   |   |   |   |
|           | 3,000  |   | У        | N |   | О | R | EX   | 0 | О | N | L | N |
| Mbuk      |        |   | Communit |   |   |   | _ | T.Y. |   |   |   |   |   |
| 2.5       |        | 1 | y        | 0 |   | 0 | В | EX   | О | О | N | L | N |
| Mbuk      |        | 1 | Communit |   |   | N | R | AB   | О | О |   |   | N |
| Mbuk      |        |   | Communit |   |   |   |   |      |   |   |   |   | · |
|           |        | 1 | y        | О |   | О | В | EX   | О | О | N | L | N |
| Mbuk      |        |   | Communit |   |   |   |   |      |   |   |   |   |   |
|           |        | 1 | у        | О |   | О | В | EX   | О | О | N | L | N |
| Mbuk      |        |   | Communit |   |   |   |   |      |   |   |   |   |   |
|           |        | 1 | У        | О |   | О | В | EX   | 0 | О | N | L | N |
| Mbuk      |        | _ | Communit |   |   |   |   |      |   |   |   |   |   |
|           |        | 1 | У        |   |   | N | R | AB   | О | О |   |   |   |
| MUNGONG   | 7,000  |   |          |   |   |   |   |      |   |   |   |   |   |
| NGONAVISI | 860    |   |          |   |   |   |   |      |   |   |   |   |   |
| NGUNABU   |        |   |          |   |   |   |   |      |   |   |   |   |   |
| M         | 900    |   |          |   |   |   |   |      |   |   |   |   |   |
| NGUNAKIM  |        |   |          |   |   |   |   |      |   |   |   |   |   |
| BI        | 4,020  |   |          |   |   |   |   |      |   |   |   |   |   |
| Saff      | 4,500  |   |          |   |   |   |   |      |   |   |   |   |   |
| Sawi      | 473    |   |          |   |   |   |   |      |   |   |   |   |   |
| Subum     | 2,500  |   |          |   |   |   |   |      |   |   |   |   |   |
| TOTAL     | 66,699 |   |          |   |   |   |   |      |   |   |   |   |   |

# **4.1.2** Health

The table below presents the current situation of the 3 public halth facilities in the council area

Table 15: Health Situation in Fonfuka

|         |                    |            | Realisation        |                 | G              | enerality of       | the center       |                            |                   |     | Sta | ff     |         |       |                        | Infrastr | ucture      |     |
|---------|--------------------|------------|--------------------|-----------------|----------------|--------------------|------------------|----------------------------|-------------------|-----|-----|--------|---------|-------|------------------------|----------|-------------|-----|
| Village | Populatio<br>n (a) | Enterprise | Sourceof financing | Year of constru | Health<br>area | Health<br>district | Centre<br>status | Year<br>of<br>creati<br>on | Medical<br>doctor | IDE | IB  | A<br>S | Matrone | Comis | Nb of<br>buildi<br>ngs |          | State       |     |
|         |                    |            |                    |                 |                |                    | (i)              |                            |                   |     |     |        |         |       |                        | good     | avera<br>ge | bad |
| Buabua  | 3000               |            | PIB/GP<br>DERUDEP  | 1992            | Buabua         | Nkambe             | INT              | 1992                       | 0                 |     |     |        |         |       | 4                      |          | 1           |     |
| Konene  | 10000              |            |                    |                 | Konene         | Nkambe             | INT              |                            | 0                 |     |     | 1      |         | 5     | 1                      |          | 1           |     |
| Mbuk    | 3,000              |            | PIB/GP<br>DERUDEP  | 1984            | Fonfuka        | Nkambe             | INT              | 1984                       | 0                 |     |     | 2      |         | 6     |                        |          |             |     |
|         | TOTAL              |            |                    |                 |                |                    |                  |                            | 0                 | 0   | 0   | 3      | 0       | 11    | 5                      | 0        | 2           | 0   |

|         |                    |     | Equi         | pements o              | f the cento           | er               |                         |               | Amena           | gement     |                         |                          |                         | H                     | lealth data                           | ı   |               | Management of the Center                      |   |
|---------|--------------------|-----|--------------|------------------------|-----------------------|------------------|-------------------------|---------------|-----------------|------------|-------------------------|--------------------------|-------------------------|-----------------------|---------------------------------------|---|---------------|---|---|
| Village | Popula<br>tion (a) | Bed | Lab<br>(O/N) | Matern<br>ity<br>(O/N) | Pharm<br>acy<br>(O/N) | Refrigera<br>tor | Water<br>Point<br>(O/N) | Latrine (O/N) | Reafor estation | gate (O/N) | Waste treatme nt device | Lodging<br>for<br>Doctor | Level of sanitary cover | Level<br>of<br>visits | Averag<br>e<br>number<br>of<br>births | Level<br>of<br>vacci<br>natio<br>n<br>cover | Epide<br>mics | Existen ce of a manage ment committ ee  (O/N) | Existen<br>ce of a<br>health<br>commit<br>tee |
| Buabua  | 3000               |     |              |                        |                       |                  | 0                       | О             | N               | N          | M                       | N                        |                         |                       |                                       |   |               | О   | О   |
| Konene  | 10000              | 9   | N            | О                      | 0                     | N                | N                       | N             | N               | N          | M                       | N                        |                         | 60                    | 4                                     |   |               | О   | О   |
| Mbuk    | 3,000              | 16  | 1            | 1                      | 1                     | 1                | О                       | 0             | О               | N          | M                       | О                        |                         | 200                   | 20                                    |   |               | О   | О   |
| TOTAL   |                    | 25  |              |                        |                       |                  |                         |               |                 |            |                         |                          |                         |                       |                                       |   |               |   |   |

# 4.1.3 Education

The table below presents the current situation of educational facilities in Fonfuka council area

Table 16: School situation in Fonfuka

|         |                       | School<br>status | atus Level Year of students |          |       | Total | number of | f staff            |                   |                |
|---------|-----------------------|------------------|-----------------------------|----------|-------|-------|-----------|--------------------|-------------------|----------------|
| Village | Name of School        | (i)              | (ii)                        | creation | Girls | Boys  | Total     | Parent<br>teachers | Contract teachers | Civil servants |
|         |                       |                  |                             |          |       |       |           |                    |                   |                |
| Buabua  | GS Bua Bua            | PUB              | 3                           |          | 119   | 139   | 258       |                    |                   | 6              |
| Buabua  | GS Chunkang (Bua Bua) | PUB              | 1                           |          | 50    | 33    | 83        |                    |                   | 3              |
| Buabua  | GS Nguklung (Bua Bua) | PUB              | 0                           |          | 122   | 95    | 217       |                    |                   | 4              |
| Buabua  | GSS Bua Bua           | PUB              | 4                           |          | 9     | 21    | 30        |                    |                   | 3              |
| Fonfuka | GBPS Fonfuka          | PUB              | 1                           |          | 96    | 97    | 193       |                    |                   | 4              |
| Fonfuka | GHS Fonfuka           | PUB              | 5                           |          | 373   | 341   | 714       | 8                  |                   | 16             |
| Fonfuka | GNS Fonfuka           | PUB              | 0                           |          | 30    | 20    | 50        |                    |                   | 2              |
| Fonfuka | GS Mulung             | PUB              | 3                           |          | 129   | 141   | 270       |                    |                   | 6              |
| Fonfuka | GS Njinijou (Fonfuka) | PUB              | 3                           |          | 74    | 109   | 183       |                    |                   | 3              |
| Kichako | GS Kichako            | PUB              | 3                           |          | 43    | 37    | 80        |                    |                   | 3              |
| Kichowi | GS Kichowi            | PUB              | 3                           |          | 153   | 150   | 303       |                    |                   | 3              |
| Kimbi   | CS Kimbi              | PRI              | 3                           |          |       |       | 0         |                    |                   |                |
| Kimbi   | GS Kimbi              | PUB              | 3                           |          | 112   | 113   | 225       |                    |                   | 6              |
| Kimbi   | GTC Kimbi             | PUB              | 4                           |          | 45    | 87    | 132       |                    |                   | 5              |
| Kimbi   | IPS Kimbi             | PRI              | 3                           |          | 33    | 44    | 77        |                    |                   | 4              |
| Konene  | Baptist School Konene | PRI              | 3                           |          | 83    | 74    | 157       | 3                  |                   |                |
| Konene  | CS Konene             | PRI              | 3                           |          | 53    | 51    | 104       | 3                  |                   |                |
| Konene  | GSS Konene            | PUB              | 4                           |          | 115   | 106   | 221       |                    |                   |                |

| Konene     | IPS Konene                         | PRI | 2 |      |      |      |      |    |   |     |
|------------|------------------------------------|-----|---|------|------|------|------|----|---|-----|
| Laka-bum   | GS Bahli                           |     |   |      |      |      |      |    |   |     |
| Laka-bum   | GS Beng (Laka Bum)                 | PUB | 4 |      | 70   | 72   | 142  |    |   | 3   |
| Mbamlu     | GS Ngen                            | PUB | 3 |      | 88   | 113  | 201  |    |   | 3   |
| Mbuk       | GTC Fonfuka                        | PUB | 4 |      | 15   | 30   | 45   |    |   | 4   |
| Mbuk       | GS Songka (Mbuk)                   | PUB | 3 |      | 108  | 133  | 241  |    |   | 3   |
| Mbuk       | GS Tunghaki (Mbuk)                 | PUB | 3 |      | 151  | 151  | 302  |    |   | 5   |
| Mungong    | CNS Mungong                        | PRI | 0 |      | 12   | 18   | 30   | 1  |   |     |
| Mungong    | CS Mungong                         | PRI | 1 |      | 44   | 32   | 76   | 2  |   |     |
| Mungong    | GS Mungong                         | PUB | 1 |      | 90   | 120  | 210  |    |   | 5   |
| Mungong    | IPS Mungong                        | PRI | 3 |      |      |      |      |    |   |     |
| Ngunavisi  | GS Ngunavisi                       | PUB | 2 |      | 113  | 117  | 230  |    |   | 4   |
| Ngunabum   | GS Ngonabum                        | PUB | 3 |      | 146  | 176  | 322  |    |   | 6   |
| Ngunakimbi | GS Ngunakimbi                      | PUB | 2 |      | 108  | 133  | 241  |    |   | 3   |
| Saff       | Community Technical School<br>Saff | EP  | 4 |      |      |      | 0    |    |   |     |
| Saff       | GS Fisijou (Saff)                  | PUB | 3 |      | 110  | 101  | 211  |    |   | 7   |
| Saff       | GS Saff                            | PUB | 3 |      | 116  | 147  | 263  |    |   | 5   |
| Sawi       | GS Yonghachum (Sawi)               | PUB | 3 | _    | 124  | 122  | 246  |    |   | 6   |
| Subum      | Community School Subum             | EP  | 1 | 2009 | 30   | 24   | 54   | 1  |   |     |
|            |                                    |     |   |      | 2964 | 3147 | 6111 | 18 | 0 | 122 |

| Name of School           | Number and classroom equipment |       |                |       | nent             | general state of<br>buildings |             |     | Developments Oth |              |                   |                    |       |                | Management of the str. |     |                      |
|--------------------------|--------------------------------|-------|----------------|-------|------------------|-------------------------------|-------------|-----|------------------|--------------|-------------------|--------------------|-------|----------------|------------------------|-----|----------------------|
|                          | banco/s<br>eko/pot<br>o poto   | plank | semi-<br>block | block | Table -<br>desks | good                          | avera<br>ge | bad | Water<br>point   | latrin<br>es | Tras<br>h<br>cans | reafore<br>station | Gate  | logt.<br>Enst. | Othe rs(Pl aygr ound ) | РТА | School<br>counsellor |
| GS Bua Bua               |                                |       |                |       |                  |                               |             |     | (O/N)            | (O/N)        | )                 | (O/N)              | (O/N) | )              |                        |     |                      |
| GS Chunkang (Bua<br>Bua) |                                |       |                | 3     | 150              |                               |             | 3   | N                | 0            | N                 | 0                  | N     |                | N                      |     |                      |
| GS Nguklung (Bua<br>Bua) | 1                              |       |                |       | 30               |                               |             | 1   | N                | N            | N                 | N                  | N     |                | N                      |     |                      |
| GSS Bua Bua              | 3                              |       |                |       | 20               |                               |             | 3   | N                | N            | N                 | N                  | N     |                | N                      |     |                      |
| GBPS Fonfuka             |                                |       |                | 1     | 30               |                               |             |     | N                | N            | N                 | N                  | N     |                | N                      |     |                      |
| GHS Fonfuka              |                                |       |                | 2     | 120              | 2                             |             |     | О                | 0            | О                 | О                  | О     | О              | N                      |     |                      |
| GNS Fonfuka              |                                |       |                | 7     | 341              | 1                             | 2           | 4   | О                | О            | О                 | 0                  | О     | О              | О                      | PTA | School<br>counsellor |
| GS Mulung                |                                |       |                | 1     | 0                |                               |             |     | N                | N            | N                 | N                  | N     |                | N                      |     |                      |
| GS Njinijou<br>(Fonfuka) |                                |       |                | 2     | 68               | 2                             |             |     | N                | N            | N                 | N                  | N     |                | N                      |     |                      |
| GS Kichako               |                                |       |                | 2     | 40               | 2                             |             |     | N                | N            | N                 | N                  | N     |                | N                      |     |                      |
| GS Kichowi               |                                |       |                |       | 10               |                               |             |     | N                | N            | N                 | N                  | N     |                | N                      |     |                      |
| CS Kimbi                 |                                |       |                |       | 30               |                               |             |     | N                | N            | N                 | N                  | N     |                | N                      |     |                      |
| GS Kimbi                 | 0                              |       |                |       |                  |                               |             |     | N                | N            | N                 | N                  | N     |                | N                      |     |                      |
| GTC Kimbi                |                                |       |                | 2     | 40               |                               | 2           |     | N                | N            | N                 | N                  | N     |                | N                      |     |                      |
| IPS Kimbi                | 0                              |       |                | 5     | 240              |                               | 5           |     | N                | N            | N                 | N                  | N     |                | О                      |     |                      |
| Baptist School<br>Konene | 0                              |       |                |       |                  |                               |             |     | N                | N            | N                 | N                  | N     |                | N                      |     |                      |
| CS Konene                | 0                              |       |                |       |                  |                               |             |     | N                | N            | N                 | N                  | N     |                | О                      |     |                      |
| GSS Konene               | 0                              |       |                |       |                  |                               |             |     | N                | N            | N                 | N                  | N     |                | 0                      |     |                      |
| IPS Konene               | 0                              |       |                |       | 96               |                               |             |     | N                | N            | N                 | N                  | N     |                | О                      |     |                      |

|                                 | 0 | 0 | 0 | 38 | 1817 | 7        | 22 | 22 | 0      |        | 0 0    | 0      | 0      | 0 | 0      | 0 | 0 |
|---------------------------------|---|---|---|----|------|----------|----|----|--------|--------|--------|--------|--------|---|--------|---|---|
|                                 | 0 |   |   |    | 15   |          |    |    | N      | N      | N      | N      | N      |   | N      | О | N |
| Subum                           | 0 |   |   |    | 25   |          |    | 6  | N      | N      | N      | N      | N      |   | N      | О |   |
| (Sawi) Community School         | 0 |   |   | 2  | 60   |          | 2  |    | N      | N      | N      | N      | N      |   | О      |   |   |
| GS Yonghachum                   |   |   |   |    |      |          |    |    |        |        |        |        |        |   |        |   |   |
| GS Saff                         | 0 |   |   |    | 40   |          |    | 0  | N      | N      | N      | N      | N      |   | О      |   |   |
| GS Fisijou (Saff)               | 0 |   |   |    |      |          |    |    | N      | N      | N      | N      | N      |   | О      |   |   |
| Community Technical School Saff | 0 |   |   |    | 30   |          |    | 0  | N      | N      | N      | N      | N      |   | 0      |   |   |
| GS Ngunakimbi                   | 2 |   |   |    | 70   |          | 2  |    | N      | N      | N      | N      | N      |   | N      |   |   |
| GS Ngonabum                     | 0 |   |   |    | 30   |          |    |    | N      | N      | N      | N      | N      |   | N      |   |   |
| GS Ngunavisi                    | 0 |   |   |    | 100  | <b>A</b> |    |    | N      | N      | N      | N      | N      |   | N      |   |   |
| GS Mungong IPS Mungong          | 0 |   |   |    | 100  | X        |    |    | N<br>N | N<br>N | N<br>N | N<br>N | N<br>N |   | 0      |   |   |
|                                 |   |   |   |    | 0    |          |    |    |        |        |        |        |        |   | 0      |   |   |
| CNS Mungong CS Mungong          | 0 |   |   | 2  | 45   |          | 2  |    | N      | N<br>N | N      | N<br>N | N<br>N |   | 0      |   |   |
| GS Tunghaki (Mbuk)              |   |   |   | 2  | 42   |          | 2  |    | N      | N      | N      |        |        |   | 0      |   |   |
|                                 | U |   |   |    | 42   |          | 4  |    | N      | N      | N      | N      | N      |   | 0      |   |   |
| GS Songka (Mbuk)                | 0 |   |   | 2  | 50   |          | 3  | 2  | N      | N      | N      | N      | N      |   | 0      |   |   |
| GTC Fonfuka                     | U |   |   | 3  | 75   |          | 3  | 3  | N      | N      | N      | N      | N      |   | 0      |   |   |
| GS Beng (Laka Bum) GS Ngen      | 0 |   |   |    | 20   |          |    | 3  | N<br>N | N<br>N | N<br>N | N<br>N | N<br>N |   | N<br>N |   |   |
| GS Bahli                        | 0 |   |   |    |      |          |    |    | N      | N      | N      | N      | N      |   | N      |   |   |

# **4.1.4 Social infrastructure**

The table below presents the current situation of social infrastructure in the council area

Table 17: Social infrastructure in Fonfuka

|         |  |                    |                    | Type of                            | infrastru     | ctures                          |        |                | Réalisation         |                             | STR                      | UCTURE                        | CARAC                     | CTERISTICS   |
|---------|--|--------------------|--------------------|------------------------------------|---------------|---------------------------------|--------|----------------|---------------------|-----------------------------|--------------------------|-------------------------------|---------------------------|--|
| Village |  | Populatio<br>n (a) | Communi<br>ty hall | Women<br>empower<br>ment<br>centre | Social centre | Multi -<br>functional<br>Centre | Others | Enterpr<br>ise | Source of financing | Year of<br>constructi<br>on | Recepti<br>on<br>Capacit | Number<br>of<br>buildin<br>gs | Num ber of room s/ boxe s | Activities carried out                               |
|         | Name of infrastructure                             | _                  |                    |                                    |               |                                 |        |                |                     |                             | •                        |                               |                           |  |
| Buabua  | Bua Bua<br>Cooperative Hall                        | 3000               | 1                  | 0                                  | 0             | 0                               |        |                | PCC                 | 1993                        | 150                      | 1                             | 4                         | Nursery<br>school,<br>meetings                       |
| Fonfuka | BDU Hall   |                    | 1                  | 0                                  | 0             | 0                               |        |                | BDU                 |                             | 300                      | 2                             | 4                         | GTC<br>classrooms,Co<br>uncil<br>office,Meeting<br>s |
| Fonfuka | Bum Language<br>Translation and<br>Literacy Center | 25000              |                    | 0                                  | 0             | 0                               | 1      |                |                     |                             |                          |                               |                           |  |
| Fonfuka | Council Library                                    |                    |                    | 0                                  | 0             | 0                               | 1      |                |                     |                             |                          |                               |                           |  |
| Fonfuka | Grand Stand  |                    |                    | 0                                  | 0             | 0                               | 1      |                |                     |                             |                          |                               |                           |  |
| Kimbi   | Kimbi Community<br>Hall                            | 5,037              | 1                  | 0                                  | 0             | 0                               |        |                | Communit            |                             | 50                       | 1                             | 1                         | Nursery<br>School,<br>meetings                       |
|         |  | TOTAL              | 3                  | 0                                  | 0             | 0                               | 3      |                |                     |                             |                          | 4                             | 9                         |  |

|         |  |                 | Ex        | sisting equi | pment     |                      |                |         | De              | velopment |                         |                         |                | Management of the center            |
|---------|--|-----------------|-----------|--------------|-----------|----------------------|----------------|---------|-----------------|-----------|-------------------------|-------------------------|----------------|-------------------------------------|
| Village |  | Sewing machines | Furniture | Beds         | Computers | Photocopy<br>machine | Water<br>point | Latrine | Reafores tation | Gate      | Waste treatme nt device | Elect<br>rifica<br>tion | Play<br>ground | Existence of a management committee |
|         | Name of  |                 |           |              |           |                      |                |         |                 |           |                         | (O/N                    |                |                                     |
|         | infrastructure                                     |                 |           |              |           |                      | (O/N)          | (O/N)   | (O/N)           | (O/N)     | (O/N)                   | )                       | (O/N)          | (O/N)                               |
| Buabua  | Bua Bua<br>Cooperative Hall                        |                 |           |              |           |                      | N              | N       | N               | N         | N                       | N                       | N              | 0                                   |
| Fonfuka | BDU Hall   |                 |           |              |           |                      | 0              | О       | N               | N         | N                       | N                       | 0              | О                                   |
| Fonfuka | Bum Language<br>Translation and<br>Literacy Center |                 |           |              |           |                      |                |         |                 |           |                         |                         |                |                                     |
| Fonfuka | Council Library                                    |                 |           |              |           |                      |                |         |                 |           |                         |                         |                |                                     |
| Fonfuka | Grand Stand  |                 |           |              |           |                      |                |         |                 |           |                         |                         |                |                                     |
| Kimbi   | Kimbi<br>Community Hall                            |                 |           |              |           |                      | N              | N       | N               | N         | N                       | N                       | N              | 0                                   |
|         |  | 0               |           | 0            | 0         | 0                    |                |         |                 |           |                         |                         |                |                                     |

# 4.1.5 Vulnerable population

During the village meetings discussions were held with community members on the vulnerable persons within their communities. The table below presents figures with respect to vulnerable persons in each village

Table 18: Vulnerable persons in Fonfuka

|                |                          | NUMBE                      | R/VULNERA                         | BLE GROU | JPS .             |                                 | AV             | AILABLE  | EQUIPEME | NT                | TYPE OF                             |           | ROM WHICH T<br>NEFITS | THE GROUP   |
|----------------|--------------------------|----------------------------|-----------------------------------|----------|-------------------|---------------------------------|----------------|----------|----------|-------------------|-------------------------------------|-----------|-----------------------|---|
| Village        | physically<br>Handicaped | Visually<br>Handicap<br>ed | Vulnerable<br>Orphans(m<br>inors) | Bororo   | Old age<br>people | Others (<br>Deaf<br>and<br>Dumb | Tri-<br>cycles | Crutches | Lenses   | Walking<br>sticks | psychosoc<br>ial<br>supervisio<br>n | First Aid | Scholarships          | Subventions<br>income<br>generating<br>activities |
|                |                          |                            |                                   |          |                   |                                 |                |          |          |                   |                                     |           |                       |   |
| Buabua         | 5                        | 6                          | 90                                | 300      | 800               | 11                              | 0              | 0        | 0        | 0                 | 0                                   | 0         | 0                     | 0   |
| Fonfuka        | 3                        | 10                         | 50                                | 340      | 1900              | 6                               | 0              | 0        | 0        | 0                 | 0                                   | 0         | 0                     | 0   |
| KICHAKO        | 3                        | 2                          | 10                                | 75       | 150               | 6                               | 0              | 0        | 0        | 0                 | 0                                   | 0         | 0                     | 0   |
| KICHOWI        | 7                        | 9                          | 20                                | 560      | 73                | 6                               | 0              | 0        | 0        | 0                 | 0                                   | 0         | 0                     | 0   |
| Kimbi          | 2                        | 10                         | 70                                | 720      | 459               | 4                               | 0              | 0        | 0        | 0                 | 0                                   | 0         | 0                     | 0   |
| KONENE         | 5                        | 15                         | 60                                | 1330     | 2000              | 20                              | 0              | 0        | 0        | 0                 | 0                                   | 0         | 0                     | 0   |
| Laka-bum       | 2                        | 3                          | 18                                | 285      | 195               | 2                               | 0              | 0        | 0        | 0                 | 0                                   | 0         | 0                     | 0   |
| Mbamlu         | 2                        | 5                          | 34                                | 3150     | 316               | 2                               | 0              | 0        | 0        | 0                 | 0                                   | 0         | 0                     | 0   |
| Mbuk           | 3                        | 8                          | 40                                | 1300     | 230               | 2                               | 0              | 0        | 0        | 0                 | 0                                   | 0         | 0                     | 0   |
| MUNGONG        | 2                        | 4                          | 68                                | 1500     | 205               | 2                               | 0              | 0        | 0        | 0                 | 0                                   | 0         | 0                     | 0   |
| NGONAVISI      | 2                        | 3                          | 24                                | 900      | 150               | 4                               | 0              | 0        | 0        | 0                 | 0                                   | 0         | 0                     | 0   |
| NGUNABUM       | 5                        | 4                          | 20                                | 350      | 450               | 4                               | 0              | 0        | 0        | 0                 | 0                                   | 0         | 0                     | 0   |
| NGUNAKIMB<br>I | 1                        | 1                          | 3                                 | 100      | 5                 | 1                               | 0              | 0        | 0        | 0                 | 0                                   | 0         | 0                     | 0   |
| Saff           | 2                        | 3                          | 100                               | 1000     | 50                | 5                               | 0              | 0        | 0        | 0                 | 0                                   | 0         | 0                     | 0   |
| Sawi           | 9                        | 6                          | 18                                | 1340     | 65                | 7                               | 0              | 0        | 0        | 0                 | 0                                   | 0         | 0                     | 0   |
| Subum          | 2                        | 3                          | 400                               | 200      | 1                 | 2                               | 0              | 0        | 0        | 0                 | 0                                   | 0         | 0                     | 0   |
|                | 55                       | 92                         | 1025                              | 13450    | 7049              |                                 | 0              | 0        | 0        | 0                 | 0                                   | 0         | 0                     | 0   |

Source: Observation and discusions during CDP survey

### 4.2 Main problems identified per sector

During the process of elaborating the CDP, Problems were identified in the various sector in the council area. The analysis and proposed solutions are presented in the table below

Table 19: Main Problems identified per sector

| Sector                 | Core problem           | Causes                               | Effects                     | Solutions                            |
|------------------------|------------------------|--------------------------------------|-----------------------------|--------------------------------------|
| <b>Public Health</b>   | Insufficient access to | -Insufficient personnel              | -Poor quality of health     | -Recruit staff for health centres    |
|                        | quality health         | - Insufficient equipment             | services to the population  | -Equip health centres                |
|                        | services in the        | - Absence of VIP toilet              | -Low out put of staff       | -Improve on infrastructure in        |
|                        | villages of Fonfuka    | - insufficient in service training   | -Huge expenditure on        | health centres                       |
|                        | Council Area           | -Insufficient beds                   | treatment as population     | -Provide water to health centres     |
|                        |                        | -Insufficient wards                  | moves long distances        | -Construct toilets in health centres |
|                        |                        | -No health centre in some villages   | -Defaulter of treatment     |                                      |
|                        |                        | with large population                | -Spread of diseases         |                                      |
|                        |                        | - No road to health center in        | - Reduce labour force/      |                                      |
|                        |                        | Fonfuka                              | population                  |                                      |
|                        |                        | -Long distances to nearby centers    | -High death rate            |                                      |
|                        |                        | - No commitment by some health       | - Children are born at home |                                      |
|                        |                        | personnel in some health centres     | -Increase use of herbs      |                                      |
|                        |                        | -Expensive drugs                     | -Some medicines get bad     |                                      |
|                        |                        | -No mortuary                         | -Lot of pains and suffering |                                      |
|                        |                        | - Incomplete Doctor's residence      | trekking long distances     |                                      |
|                        |                        | - shortage of drugs                  | -High infant mortality      |                                      |
|                        |                        | -No security in the health posts due |                             |                                      |
|                        |                        | to no fences                         |                             |                                      |
| <b>Basic Education</b> | Inadequate access to   | -Insufficient trained teachers for   | -Low quality of primary     | -Recruit teachers                    |
|                        | quality basic          | most of the schools in Fonfuka.      | education                   | -Construct more classrooms           |
|                        | education services     | -Insufficient classrooms in most of  | -Poor performance of        | -supply desks to schools             |
|                        | and facilities         | the schools in Fonfuka.              | pupils                      | -provide water to schools            |
|                        |                        | - Insufficient benches, tables and   | -Low enrolment in           | Construct toilets                    |
|                        |                        | chairs in most of the schools in     | secondary school            | Construct play grounds               |
|                        |                        | Fonfuka.                             | - Poor performance in       | Construct domestic science centres   |
|                        |                        | -Some benches and chairs broken      | secondary schools.          | Electrify schools                    |
|                        |                        | - No water points in almost all      | - Many drop outs of school  |                                      |

|           |                         | schools in the area - No toilets in some schools, -No play ground -No electricity | <ul><li>High illiteracy rate</li><li>High delinquency rate.</li><li>Rural exodus</li><li>Unskilled youths</li></ul> |  |
|-----------|-------------------------|---|---|--|
|           |                         | - Insufficient learning and teaching  | -Trek long distances to   |  |
|           |                         | aids.   | school  |  |
|           |                         | -Some teachers refuse to take up  | -Pupil do not concentrate in  |  |
|           |                         | post of responsibility  | lesson  |  |
|           |                         | Long distance to nearest school for   |   |  |
|           |                         | most pupils   |   |  |
|           |                         | -Many streams without bridges on  |   |  |
|           |                         | school roads  |   |  |
|           |                         | -Inadequate tables, chairs and  |   |  |
|           |                         | benches in nearby schools to  |   |  |
|           |                         | villages without schools  |   |  |
|           |                         | -Ignorance on the importance of   |   |  |
|           |                         | education   |   |  |
|           |                         | - No Didactic materials and Library   |   |  |
|           |                         | in most schools   |   |  |
|           |                         | - No basic first Aid Kit in schools   |   |  |
|           |                         | -Insufficient government primary  |   |  |
|           |                         | schools   |   |  |
|           |                         | -High school fees in the private  |   |  |
|           |                         | school in the village   |   |  |
| Secondary | Inadequate access to    | -Insufficient trained teachers for  | -Heavy workload on some   | -Recruit teachers  |
| Education | quality education       | some of the secondary schools in  | teachers  | -Construct more classrooms                               |
|           | services and facilities | Fonfuka.  | -Incomplete coverage of   | Construct workshops                                      |
|           |                         | -Insufficient classrooms in some of   | work schemes.   | -supply desks to schools                                 |
|           |                         | the secondary and technical colleges  | -Over crowded classes   | -provide water to schools                                |
|           |                         | in Fonfuka.   | -Poor performance in  | -Construct toilets                                       |
|           |                         | - Insufficient benches in most of the   | examinations Track long distances to  | -Construct play grounds -Construct Administrative Blocks |
|           |                         | secondary schools in FonfukaInsufficient tables and chairs for                    | -Trek long distances to school  | -Construct Administrative Blocks -Construct Libraries    |
|           |                         | -msurrelent tables and chairs for   | SCH001  | -Construct Libraries                                     |

|        |                        | teachers                              | - High level of school drop   | -Supply automation equipment        |
|--------|------------------------|---------------------------------------|-------------------------------|-------------------------------------|
|        |                        | - No water points in some schools     | out                           | -Electrify schools                  |
|        |                        | - No toilets in some schools,         | -Low enrolment in             | ·                                   |
|        |                        | -No play ground in schools            | university                    |                                     |
|        |                        | -No electricity in schools            | - High illiteracy rate        |                                     |
|        |                        | Limited running cost or finance       | - High delinquency rate.      |                                     |
|        |                        | - Inability of communities to         | -Unskilled youths             |                                     |
|        |                        | mobilise basic needs for schools.     |                               |                                     |
|        |                        | -Bad roads to most areas.             |                               |                                     |
| Energy | Fonfuka council area   | Electricity is not extended to        | -Limited business initiatives | Extension of electricity from       |
|        | is not electrified     | Fonfuka council area                  | -Slow level of development    | Nkambe and Fundong to Fonfuka       |
|        |                        |                                       | -Few investors                |                                     |
|        |                        |                                       | -High level of rural exodus   |                                     |
| Water  | Insufficient and poor  | -Council does not submit written      | -Poor quality of execution    | -Provision of water points in all   |
|        | quality portable water | reports on problems or complaints to  | of works                      | villages in Fonfuka                 |
|        | in Fonfuka council     | Delegation                            | -Poor quality of drinking     | -Rehabilitation of Fonfuka          |
|        | Area                   | -The divisional office has no control | water                         | catchment                           |
|        |                        | on some issues eg control of          | -Insufficient quantity of     | -Construction of more catchments    |
|        |                        | contracts                             | water                         | -Buabua, -Lakabum, Mbamlu,          |
|        |                        | -Rivers are polluted by rain water    |                               | Kongkoli, Muachangha,               |
|        |                        | -Insufficient numbers/Absence of      | -Poor health                  | Kwokinganikwa, Ngunabum,            |
|        |                        | taps in the villages                  | -High risk of water borne     | Ngunavisi, Subum                    |
|        |                        | - Unprotected catchments              | diseases (diarrhea, scabies)  | - Extension of water to GS          |
|        |                        | - Bad stand taps.                     | -Waste of money               | Chunkang GSS Buabua, Hausa          |
|        |                        | The Water scheme in Fonfuka has a     | -Trek long distances to       | quarters, Nguklu quarters           |
|        |                        | technical problem                     | carry water                   | Newlayout, Yonbi quarters,          |
|        |                        | - Animals drink from same source      | -Conflict between water and   | - treatment of water                |
|        |                        | -Small storage and non functional     | grazers                       | - Replace small pipes in Fonfuka    |
|        |                        | tank in Fonfuka.                      |                               | water scheme Portable water in 5    |
|        |                        | - Small pipes in Fonfuka water        |                               | taps in Kichako, 5 taps in Kichowi, |
|        |                        | scheme                                |                               | 25 taps in mbamlu,5 taps in         |
|        |                        | - Insufficient water management       |                               | Lakabum, 29 taps in Mungong, 5      |
|        |                        | skills.                               |                               | taps in Ngunabum, 5 taps in         |

|                     |                       | -No pipe borne water                 |                               | Ngunavisi, 5 taps in Ngunakimbi,      |
|---------------------|-----------------------|--------------------------------------|-------------------------------|---------------------------------------|
|                     |                       | -Low technical know how              |                               | 20 taps in saff6 taps in Sawi, 5 taps |
|                     |                       | -Water often dry in dry season       |                               | in Subum                              |
|                     |                       | - water often dry in dry season      |                               | -Increase storage tank in Kimbi,      |
|                     |                       |                                      |                               | Konene                                |
|                     |                       |                                      |                               |                                       |
|                     |                       |                                      |                               | -Improved quantity and quality of     |
|                     |                       |                                      |                               | portable water in Konene              |
|                     |                       |                                      |                               | Study and redo the well in the        |
|                     |                       |                                      |                               | Subum.                                |
| <b>Public Works</b> | Limited accessibility | - Poor maintenance of foot paths and | -Low levels of investment     | -Opening up of new roads              |
|                     | within and out of     | road                                 | in th council area by         | -Regular Maintenance of existing      |
|                     | Fonfuka               | - Unconstructed bridges              | potential investors           | roads                                 |
|                     |                       | - No roads in certain parts of the   | -Low level of development     | -Construction of bridges              |
|                     |                       | council area                         | of the council area           | -Construction of culverts             |
|                     |                       | -Undeveloped foot paths to some      | -Increasing poverty           | -Putting in place of management       |
|                     |                       | villages                             | - Post harvest crop losses    | committees                            |
|                     |                       | - No good bridges over some rivers   | - Difficulty to market        | -Construction of farm to market       |
|                     |                       | (e.g. Rivers Mbuk, Kichimi,          | produce                       | roads                                 |
|                     |                       | Kiyamba, Kichifi).                   | -Accidents due to bad road    |                                       |
|                     |                       | - No culverts on some roads.         | network                       |                                       |
|                     |                       | -No motorable roads in some          | -Trekking for long distances  |                                       |
|                     |                       | villages (just foot paths)           | - High cost of basic          |                                       |
|                     |                       | -Rocky and rough topography at       | commodities and               |                                       |
|                     |                       | some points                          | movements.                    |                                       |
|                     |                       | -Poor drainage                       | - High cost of transportation |                                       |
|                     |                       | -No farm to market roads             | and services                  |                                       |
|                     |                       | -Floods                              | - Difficulty to evacuate sick |                                       |
|                     |                       | -No road maintenance Equipment       | persons to nearby health      |                                       |
|                     |                       | To roud maintenance Equipment        | facilities                    |                                       |
|                     |                       |                                      | - Difficulty to attend far-   |                                       |
|                     |                       |                                      | off schools for pupils        |                                       |
|                     |                       |                                      | - Rural exodus                |                                       |
|                     |                       |                                      |                               |                                       |
|                     |                       |                                      | - Difficulty in moving from   |                                       |

| Transport                               | Poor access to quality transport facilities and services            | -No stop points in the village for bikes and vehicles -No motor parks -Undeveloped motor park in Fonfuka village - Unorganized transport sectorBad roads -No council check points -The delegation has no activity in FonfukaAbsence of a delegation  | one village to another - Accidents from drowning - Few visitors come to the area - Government workers refuse working in the areaLow level of business - High transport rates - Difficulty to evacuate sick persons High prices of basic goods -Exploitation by transporters -Over loading leading to accedents -Slow business/economy -Low standard of livingPeople cannot travel when they want Difficulty in the movement of persons and | -Motor park for Fonfuka Urban -Organize and harmonize transport fairs - Pick up and drop off point for bikes - Transporters' union  |
|---|---|--|--|---|
|   |   |  | goods  |   |
| Environment<br>and Nature<br>protection | Degradation of the environment and destruction of natural resources | <ul> <li>Deforestation</li> <li>Degradation of ecological fragile zones by mans activities</li> <li>Destruction of biodiversity spots</li> <li>Encroachment into reserves</li> <li>Bush Fire</li> <li>Poor Farming method</li> <li>Poor waste disposal</li> <li>Over exploitation</li> <li>Erosion due to road construction</li> <li>Water pollution by man and</li> </ul> | Extinction of some species - Biodiversity loss at all levels - Drying off of water sources - Increased carbon dioxide in the atmosphere - Drop in Agric yields - Increased diseases - Irregular pattern of rainfall - Climate change.  | -Sensitise and educate on environmental issues - Development of a land use pattern - Environmental post. Procurement of garbage cans and elaboration of garbage collection system -Demarcation and creation of dump site. Creation of green space ( Konene and Fonfuka) |

|             |                       | animals.                             |                               | Environmental clubs in schools      |
|-------------|-----------------------|--------------------------------------|-------------------------------|-------------------------------------|
|             |                       | -Planting of trees in inappropriate  |                               |                                     |
|             |                       | places                               |                               |                                     |
|             |                       | No sub divisional delegation         |                               |                                     |
| Commerce    | Low level of          | -Bad roads limits buyers             | -Local goods are sold at low  | -Construction of close up market in |
|             | commercial activities | - No organized markets /limited      | prices.                       | Fonfuka, Konene, Kimbi              |
|             |                       | sheds                                | -High cost of living          | -Construction of 150 sheds and      |
|             |                       | - High taxes                         | - Expired goods are sold      | Slab in Buabua Market               |
|             |                       | - Few cattle markets                 | -Poor health                  | -Construction of a cattle market at |
|             |                       | - Insufficient daily markets in the  | -Imposed monopoly and its     | Tohnjick.                           |
|             |                       | council area                         | effects on the population     | -Employment of a guard for          |
|             |                       | - Traditional late start of Fonfuka  | -Trekking long distances to   | Fonfuka market                      |
|             |                       | market                               | nearest market                | -Creation and construction of sales |
|             |                       | - High cost of goods                 | -Increasing rural exodus      | point at Mbuk, Kichako,             |
|             |                       | - No electricity                     | -High cost of basic           | Kichowi, Subum, Mungong,            |
|             |                       | - Few variety of goods               | commodities                   | Ngunakimbi , Saff, Laka Bum,        |
|             |                       | -Old and unprotected shed in some    | -Low turn over                | Mbamlu, Ngunavisi, Sawi,            |
|             |                       | markets                              | - Low price of food stuff     | Ngunabum                            |
|             |                       | - Poor security                      | -Low market attendance.       | -Construction of VIP toilets        |
|             |                       | - No sale points in most villages    | -Spoilage of produce          | (Kimbi (1), Fonfuka (2),            |
|             |                       | - No storage facilities              | -Insecurity on farm to        | Konene(1), Kichowi(1) and           |
|             |                       | -The enclave nature does not         | market roads.                 | Saff(1)) markets                    |
|             |                       | encourage traders from outside       | -Production is low            |                                     |
|             |                       | Fonfuka                              |                               |                                     |
| Fishing and | Low production and    | Insufficient verterinary posts       | -Insufficient protein for the | -Recruitment of 3 chiefs of centre  |
| Animal      | productivity of       | -Insufficient crouches and dips in   | population                    | in Konene, Fonfuka and Mungong      |
| husbandry   | Animals               | Fonfuka council area                 | - Outbreak of diseases        | -Construct crouches -2 in           |
|             |                       | Lifestock disease                    | - Meat prices are high-       | Mungong, 2 in Konene and 2 in       |
|             |                       | Limited pasture in the dry season    | Conflict over resources       | Fonfuka ,Tohnjick -Buabua,          |
|             |                       | Insufficient follow up by veterinary | -Low Income                   | Kichako, Kichowi, Lakabum,          |
|             |                       | officers                             | -Trek long distances to       | Mbamlu grazing area                 |
|             |                       | - Insufficient complementary feed    | graze cattle                  | Jocowa, Tonghaki – Mbuk,            |
|             |                       | - Free range feeding                 | - Poor living standards       | Ngunavisi, Saff, Sawi               |

|                  |                       | - No improved animal breeds           | -Farmer- grazer conflict      | -Provision of improved animal         |
|------------------|-----------------------|---------------------------------------|-------------------------------|---------------------------------------|
|                  |                       | - Lack of promotion.                  | Scarcity of meat to the local | breeds (Chicken, Pigs, goats, cattle) |
|                  |                       | - Loss of cattle due to Lighting      | -Soil erosion                 | - Organisation of annual Pastoral     |
|                  |                       | -Insufficient animal markets in       | - Rural exodus                | Show                                  |
|                  |                       | Fonfuka council area                  |                               | - Follow up by veterinary officers    |
|                  |                       | -Insufficient water supply in the dry |                               | -Formation of farmers'                |
|                  |                       | season                                |                               | cooperatives/ Groups                  |
|                  |                       | -Ignorance                            |                               | - Sensitization on animal rearing     |
|                  |                       | Insufficient drugs for cattle         |                               | and farming methods                   |
|                  |                       | -Low knowledge on animal feed         |                               | -Create a cattle market in Kichowi    |
|                  |                       | composition                           |                               | -Organise training for fish farming   |
|                  |                       | _                                     |                               | and support farmers                   |
|                  |                       |                                       |                               | -Carry out pasture improvement        |
|                  |                       |                                       |                               | Mbuk, Subum Mungong,                  |
|                  |                       |                                       |                               | Ngunakimbi, Saff, Laka Bum,           |
|                  |                       |                                       |                               | Sawi                                  |
|                  |                       |                                       |                               | -Vaccination fence in Mungong,        |
|                  |                       |                                       |                               | Saff, Sawi, Subum                     |
| Industries,      | Inadequate            | -Inaccessibility of the council area  | -Un exploited mineral         | - Train and Recruit more              |
| Mines and        | exploitation of       | for potential users and exploiters    | resource                      | personnel                             |
| Technological    | natural resources     | -Absence of investors in the council  | -Wastage                      | - Elaborate a development plan for    |
| Development      | (Sand, Stones etc) in | area                                  |                               | exploitation of the mineral           |
|                  | the council area      | -Bad roads                            | -Unemployment                 | resources                             |
|                  |                       | -No market(external)                  | -poverty                      | -Provide enough incentives to         |
|                  |                       | -Ignorance                            |                               | crafts men and innovators             |
|                  |                       | -Little publicity of the natural      |                               |                                       |
|                  |                       | potentials                            |                               |                                       |
| Territorial      | Inadequate            | -Government's inability to recruit    | -D.O is over loaded with      | -Recruitment of 6 staff and 3         |
| Administration   | infrastructure and    | -Insufficient government investment   | work                          | support staff                         |
| and              | personnel             | in infrastructure in Fonfuka          | -Solution to problems take a  | -Construction of a permanent          |
| Decentralization |                       | -Inadequate equipment                 | long time.                    | building for the D.O s office and     |
|                  |                       | -No electricity and Telephone in      | - Slow development of the     | residence in Fonfuka                  |
|                  |                       | Fonfuka                               | council area                  |                                       |

|                       |   | -No authorization to recruit -No permanent building for the delegation -NoGovernment constructed residence for the D.O -Insufficient staff  | -Insecurity   |   |
|-----------------------|---|---|---|---|
| Forestry and Wildlife | Depletion of forest resource ( plant /animal) | - Ignorance on laws relating to conservation of biodiversity - High dependence on forest resources for livelihoods - Inadequate control by the service - Bush fire in the reserve - Grazers do not see the need to conserve the forest - No fence round the reserve - Insufficient personnel to guard the reserve - Overgrazing - Absence of nursery - No planting of trees | -Loss of biodiversity -Encroachment into reserve - Illegal exploitation and destruction of forest -Loss of medicinal plants - Extinction of some species -loss of touristic sites -Water shortage -Climate change | -Rehabitate Fonfuka office (Forestry Post)Building of sub divisional delegation of forest and wildlife -Supply of 3 bikes,1four wheel drive vehicle -Construct 5 public seats, Purchase Office equipment for the Sub divisional office -Recruitment of staff 7 trained personnel and 2 support staff -Mass Planting of water friendly trees around all catchments -Establishment of a land use plan for Fonfuka areaExtension of Konene Eucalyptus fuel plantationMass sensitization on the forest laws -Creation of community forests in Kichako, Lakabum, Saff, Sawi -Creation of tree nursery in Mbamlu, Fonfuka, Mbuk -Creation of Fuel wood plantations in Mbuk, Mungong, Ngunabum, Sawi Ngunavisi |

| Small and      | Insufficient initiative | -Poor development of sector in         | - slow growth of the sector  | Creation construction and            |
|----------------|-------------------------|--|------------------------------|--------------------------------------|
| Medium size    | for local craft         | Fonfuka council area                   | - Un exploited resources     | Equipping of 1handicraft centre in   |
| enterprise     | production and          | - Undeveloped craft work               | Poverty.                     | Fonfuka Council Area                 |
|                | transformation          | -No sub delegation.                    | -Unemployment                | - Centre                             |
|                |                         | - Difficulties to visit the area. eg   | -Can not benefit from global | -Employ animators handicraft         |
|                |                         | poor roads,                            | economy                      | centre.                              |
|                |                         | -Insufficient finances at the          |                              | -Organise trainings for craftsmen/   |
|                |                         | delegation                             |                              | -Motivation and financial support    |
|                |                         | -No support or promotion of local      |                              | to artist crafts men and innovators. |
|                |                         | initiatives                            |                              | -Organize annual exhibitions and     |
|                |                         | Local products are not bought          |                              | encourage artist crafts men and      |
|                |                         | The sector is not organized            |                              | innovators                           |
|                |                         | The young generation is Forgetting     |                              |                                      |
|                |                         | the skills                             |                              |                                      |
|                |                         | - Local products are not known         |                              |                                      |
| Employment     | High level of           | -Insufficient resources allocated to   | -Low productivity at work    | -Construction of SAR/SM in Bum       |
| and Vocational | unemployment            | DDEFOP                                 | -Rural exodus of youth       | Sub division                         |
| training       |                         | -No industries or factories in the     | -No jobs creation            | -Creation of NEF at Divisional       |
|                |                         | Division                               | Few visits are made to the   | levels                               |
|                |                         | -No private vocational centre          | Sub Divisions                | -Identification and support          |
|                |                         | -No investors in the division          | -Poverty                     | beneficiaries through PIAASI         |
|                |                         | -Insufficient means at the disposal of | - Juvenile delinquency       | -Construction of Sub divisional      |
|                |                         | PIAASI and NEF to promote              | -Job seekers do not benefit  | office in Bum                        |
|                |                         | employment                             | from the services            | -Youths organized into groups        |
|                |                         | -Absence of vocational centre in       | - Poor living standards      | -Construction of Training and        |
|                |                         | Fonfuka                                | -Frustration                 | Vocational centre in Fonfuka         |
|                |                         | -Ignorance on the services of the      |                              | -Recruitment of trainers             |
|                |                         | delegation                             |                              |                                      |
|                |                         | -No representation of the delegation   |                              |                                      |
|                |                         | in Fonfuka                             |                              |                                      |
|                |                         | -Insufficient information              |                              |                                      |
|                |                         | -Inadequate skills                     |                              |                                      |
|                |                         | -No training centers                   |                              |                                      |

|                |                        | -Low Qualification                    |                             |                                    |
|----------------|------------------------|---------------------------------------|-----------------------------|------------------------------------|
|                |                        | -Few jobs opportunities               |                             |                                    |
|                |                        | -lack of information on available     |                             |                                    |
|                |                        | jobs.                                 |                             |                                    |
|                |                        | -poor career orientation.             |                             |                                    |
| Social affairs | Inadequate access to   | -Insufficient personnel               | -Population does not have   | -Creation and construction of a    |
|                | social services by the | - Ignorance on services of the        | access to social services   | Social Action centre in Fonfuka    |
|                | vulnerable and         | delegation                            | -The significant number of  | -Creation of a support scheme for  |
|                | marginalised           | -Enclave nature of the council area   | of vulnerable children in   | the -Vulnerable and marginalized   |
|                |                        | -Inadequate means to go out to the    | Fonfuka do not benefit from | -Do a census of the disabled       |
|                |                        | target by the Divisional delegation   | the services of the         | persons                            |
|                |                        | -Insufficient credits for running the | delegation                  | -Construct a sheltered workshop    |
|                |                        | activities                            | -Low security of marriage   | for socio economic insertion       |
|                |                        | -No social centre in Fonfuka          | - unresolved marital        |                                    |
|                |                        | -Insufficient support from            | problems leading to many    |                                    |
|                |                        | government                            | broken homes                |                                    |
|                |                        |                                       | -Social issues are          |                                    |
|                |                        |                                       | inadequately managed        |                                    |
| Women          | High level of gender   | -No office and personnel.             | Many people living below    | Creation, Construction and         |
| Empowerment    | disparity and          | -Absence of a women empowerment       | poverty line                | equipment of a Women               |
| and the Family | discriminatory         | centre in the council area.           | -High school drop out       | Empowerment centre in Fonfuka      |
|                | practices on women     | - Women are inadequately              | -Early marriages            | council area                       |
|                |                        | empowered                             | - Unwanted pregnancies.     | -Recruit more staff for the        |
|                |                        | Low social and economic               | -Women shy away from        | delegation                         |
|                |                        | development of girls and families.    | responsibilities.           | -Creation of a grant and loan      |
|                |                        | -Poverty                              | -slow social and economic   | scheme to support women in         |
|                |                        | -Ignorance by Women of their          | progress in family          | Fonfuka Sub division.              |
|                |                        | Rights.                               | -Poor sponsorship of        | - Extension of the centre's        |
|                |                        | - Low educational level.              | children.                   | services to all areas in the sub   |
|                |                        | -Early marriages                      | -Poor representation and    | division                           |
|                |                        | -Low support of women by men.         | participation in decisions  | - Creation of 5 fuctional literacy |
|                |                        | - Tradition/ customs                  | that concern women.         | centres in Fonfuka sub division(   |
|                |                        | - Low registration of marriages and   | -Poor management of         | Konene, Kimbi, Buabua Fonfuka,     |

|             |                     | births.                              | family issues               | Sawi)                                |
|-------------|---------------------|--------------------------------------|-----------------------------|--------------------------------------|
|             |                     | -Women lack of confidence in         | -High rate of sexually      | Sawij                                |
|             |                     | themselves                           | transmissible diseases.     |                                      |
|             |                     | -Suppression from men                | -High mortality rate.       |                                      |
|             |                     | - Insufficient capital to start up a | -Poor family planning,      |                                      |
|             |                     | business                             |                             |                                      |
|             |                     |                                      | -High rate of illiteracy    |                                      |
|             |                     | - Insufficient support to widows and |                             |                                      |
|             |                     | orphans.                             |                             |                                      |
|             |                     | -Competition between spouses         |                             |                                      |
|             |                     | -Too much responsibility on women.   |                             |                                      |
| Agriculture | Low crop production | -Pest and disease                    | -Poverty and misery         | -Organisation of farmers into        |
|             | and productivity    | -Low soil fertility                  | -Hunger                     | farming groups                       |
|             |                     | -Insufficient knowledge on crop      | -Low income                 | -Carry out trainings for farmers on  |
|             |                     | production                           | -Low standards of living    | crop production                      |
|             |                     | -Insufficient farm inputs            | -Constraints in the         | -Organization of Annual Agric        |
|             |                     | ie seeds, capital, fertilizer, and   | education of children       | shows in Fonfuka.                    |
|             |                     | equipments                           | - Mal- nutrition            | -Construction of 2 Storage houses    |
|             |                     | -Rice potential of Fonfuka are not   | - Farmer –grazer conflict ( | in Fonfuka council area              |
|             |                     | exploited                            | conflict over resources)    | -Renovation of the Agric post at     |
|             |                     | -Farmers not organized into          | -Post harvest loss.         | Fonfuka.                             |
|             |                     | common initiative groups             | -Rural exodus               | -Purchsse office movables            |
|             |                     | -Insufficient support for agric      | -Low economic               | -Recruitment of 3 more staff         |
|             |                     | activities.                          | development.                | -Purchase office equipment           |
|             |                     | Low motivation of actors in the      |                             | -Construction and equipment of       |
|             |                     | sector.                              |                             | agricultural posts in Buabua, Saff,  |
|             |                     | -Few customers to boost up           |                             | Kimbi ,Konene,, Lakabum,             |
|             |                     | production.                          |                             | Mungong,,Ngunavisi ,Ngunakimbi       |
|             |                     | -Dilapidated office.                 |                             | - Provision and supply of agric      |
|             |                     | -Poor farm to market roads.          |                             | chemical and fertilizers to farmers. |
|             |                     | No follow up from –Agric personnel   |                             | - Construction of Storage house in   |
|             |                     | -No Storage House in the council     |                             | Fonfuka, Kimbi, Buabua, Saff.        |
|             |                     | area                                 |                             | -Put in place a land dispute         |
|             |                     | -Few agric technicians               |                             | committee in Fonfuka                 |

|                         |                                       | No processing machine.   |   | Provision of a farmer's bank in                |
|-------------------------|---------------------------------------|--|---|--|
|                         |                                       | -Bush fire   |   | Konene.  |
|                         |                                       | -Destruction by cattle   |   |  |
|                         |                                       | -No roads linking farms to market.                                 |   |  |
| Scientific research and | High losses on crop and animal and un | -Delegation has not provided a solution to the coco yam disease in | -Large quantities of coco<br>yam get rotten | -Research of the cocoa yam disease             |
| innovation              | exploited agric                       | Fonfuka -Delegation has not provided a                             | -Loss of cattle to disease and lightening   | -Research on the cattle foot and mouth disease |
|                         | potentials                            | solution to the cattle foot and mouth                              | -Continues spread of the                    | -Rehabilitation of the former                  |
|                         |                                       | disease in Fonfuka   | disease                                     | WADA rice fields in Subum and                  |
|                         |                                       | -The former WADA rice fields lie                                   | -Poverty                                    | Buabua   |
|                         |                                       | waste.   | -Hardship.                                  | -Construction of Lightening                    |
|                         |                                       | -Potential rice farmers do not know                                | -Underdevelopment of the                    | absorbers in the cattle areas of               |
|                         |                                       | how to go about rice production in                                 | area  | Fonfuka council                                |
|                         |                                       | Fonfuka  | -Demoralized producers                      | 1 omuka codnen                                 |
|                         |                                       | -Lightening  | Demoranzed producers                        |  |
| Sport and               | Poor participation in                 | -Inadequate sports infrastructure,                                 | -Talents of youth not                       | -Organization of youth groups                  |
| Physical                | sporting activities                   | equipment and services   | exploited                                   | -Creation of community play                    |
| Education               |                                       | -Youth are not organized   | - Exposure to health risk                   | grounds  |
|                         |                                       | - No community/youth Animator                                      | -Rural exodus                               | -Organization of holiday youth                 |
|                         |                                       | -No personnel  | -Dominant youths                            | activities/competitions                        |
|                         |                                       | -Absence of sporting activities                                    | -Lost of interest in sporting               | - Recruitment of 3 sport Animators             |
|                         |                                       | -No keep fit club  | activities                                  | - Creation and equiping of a sport             |
|                         |                                       | - No summer holiday activities                                     | -Juvenile Delinquencies due                 | and Physical Education center                  |
|                         |                                       |  | to idleness                                 | -Support to sport activities in                |
|                         |                                       |  | -Low level of physical                      | Fonfuka  |
|                         |                                       |  | fitness                                     |  |
|                         |                                       |  | -Youths are not integrated                  |  |
|                         |                                       |  | in the field of sports and                  |  |
|                         |                                       |  | physical education                          |  |
| Youth Affairs           | - Low intellectual and                | -Absence of a sub divisional                                       | -Limited information flow                   | Carryout sensitization on the                  |
|                         | socioeconomic                         | delegation of Youth Affairs  | -Youths activities are slow                 | delegation and it's activities                 |
|                         | empowerment of                        | -Literacy program are not  | -Opportunities are not taken                | -Creation of youths Associations               |

|         | youths                 | functioning adequately                | advantage of               | in Fonfuka with Empowering           |
|---------|------------------------|---------------------------------------|----------------------------|--------------------------------------|
|         |                        | -Insufficient technical personnel to  | -Citizenship and literacy  | objectives                           |
|         |                        | manage the activities due to the Vast | program not functional     | -Create and construct a Sub          |
|         |                        | nature of the area.                   | - Under skilled youths     | Divisional Delegation of Youth       |
|         |                        | -Inability of the Cameroon Youth      | - Rural exodus             | Affairs in Fonfuka                   |
|         |                        | Council to function                   | - Low National integration | -Supply 2 Inscription boards, 2      |
|         |                        | -Difficulties in organizing and       | - High Delinquencies       | Public Address systems, 1            |
|         |                        | carrying out public manifestations    | among youths               | projector, and 1 compound            |
|         |                        | Insufficient means of movement and    | - High dependency          | Generatorto the office in Fonfuka    |
|         |                        | equipment at the divisional           | - High unemployment        | -Recruitment of 18 youths            |
|         |                        | delegation.                           | -Early marriages           | instructors                          |
|         |                        | -Bad roads from divisional head       | - Unwanted pregnancies     | -Construction of a stadium in        |
|         |                        | quarter to Fonfuka                    | -High birth rates          | Fonfuka council area.                |
|         |                        | - High Illiteracy level amongst       |                            | -Construction of multi purpose -     |
|         |                        | youths                                |                            | municipal leisure centre             |
|         |                        | -Ignorance on the activities of the   |                            | -Creation of functional vocational   |
|         |                        | delegation                            |                            | centers /Schools in Fonfuka          |
|         |                        | -Few youth Associations               |                            | -sensitise youths on the             |
|         |                        | -Poor access to youth affairs'        |                            | services/opportunities such as (     |
|         |                        | programs and services                 |                            | PAJER-U, PIFMAS) available.          |
|         |                        | -Parents do not encourage young       |                            |                                      |
|         |                        | people to belong to groups            |                            |                                      |
|         |                        | -Lack of vocational center            |                            |                                      |
|         |                        | -Poor access to information           |                            |                                      |
| Tourism | -Unexploited and       | -Rough topography                     | -Poverty                   | -Creation of an information centre   |
|         | poorly developed       | -No promotion of the tourism sector   | -Low standards of living   | in Fonfuka council                   |
|         | potentials for tourism | -Absence of a rest house              | - No visitors              | -Creation of a web site for Fonfuka  |
|         |                        | -No tourism guide and center          | - No income from Tourism   | and market the tourism potentials    |
|         |                        | -The delegation is not adequately     |                            | -Recruitment of a tourist guard at   |
|         |                        | represented in the council area       |                            | the council                          |
|         |                        | -Bad roads                            |                            | - Identification and construction of |
|         |                        | -Insufficient knowledge about         |                            | the touristic sites                  |
|         |                        | potentials                            |                            | - Maintain the roads and bridges in  |

|                        |                         | -Potentials are not valorize        |                              | FonfukaConstruction of a municipal hotel and a rest house in Fonfuka -Rehabilitation of existing hotels in Fonfuka -Construction of a museum in Lakabum palace -Construction of a guest house in Lakabum |
|------------------------|-------------------------|-------------------------------------|------------------------------|--|
|                        |                         |                                     |                              | - Construction of a restoration  |
|                        |                         |                                     |                              | service in Subum.  |
| Small and              | Insufficient initiative | -Poor development of sector in      | - slow growth of the sector  | -Creation construction and   |
| medium                 | for local craft         | Fonfuka council area                | - Un exploited resources     | Equipping of 1handicraft centre in   |
| <b>Enterprises and</b> | production and          | - Undeveloped craft work            | Poverty.                     | Fonfuka Council Area   |
| social Economy         | transformation          | -No sub delegation.                 | -Unemployment                | -Employ animators handicraft   |
|                        |                         | -Insufficient finances at the       | -Can not benefit from global | centre.  |
|                        |                         | delegation                          | economy                      | -Organise trainings for craftsmen/   |
|                        |                         | -No support or promotion of local   |                              | -Motivation and financial support  |
|                        |                         | initiatives                         |                              | to artist, crafts men and innovators.  |
|                        |                         | -Local products are not bought      |                              | -Organize annual exhibitions and   |
|                        |                         | -The sector is not organized        |                              | encourage artist crafts men and  |
|                        |                         | -The young generation is Forgetting |                              | innovators   |
|                        |                         | the skills                          |                              |  |
|                        |                         | - Local products are not known      |                              |  |
| Post and               | Poor access to          | No post office in Fonfuka           | Poor access to information.  | -Creation of a Tele centre.  |
| Telecommunica          | information and         | Spotted signals from Camtel, MTN    | - Poor ICT connection with   | -Creation and construction of a  |
| tion                   | communication           | and Orange                          | other areas, Fonfuka not     | Post office in Fonfuka   |
|                        | technologies            | -No post and telecommunication      | connected to other parts of  |  |
|                        |                         | centre                              | the world                    |  |
|                        |                         | No Rely centre in Fonfuka           | Poor Access to postal and    |  |
|                        |                         | -Absence of P& T services in        | Telecommunication            |  |
|                        |                         | Fonfuka -Poor roads                 | services                     |  |
|                        |                         | No sub divisional office in Fonfuka | - Low /slow business         |  |

|                                     |   |   | activities Ignorance  |   |
|-------------------------------------|---|---|---|---|
| Communication                       | No access to communication services.                                    | -No TV and Radio signals -Absence of an Antenna in the council area -No extension of services of the delegation to the area -No activities of this sector in Fonfuka -No office vehicle -No print media - No electricity supply | - Ignorance  - Delays in reaction to information  - Dependence on 'I hear say'  - Population not current on latest happenings -Slow development -Distorted information -Poor mass sensitization coverage                              | Construction of transmission stations to extend TV and Radio signal to area.  |
| Urban<br>development<br>and Housing | Unplanned and<br>haphazard<br>development of<br>Fonfuka urban           | -No urbanization plan for the Fonfuka Urban -Enclave nature of the areaAbsence of a Sub divisional office in Fonfuka -Absence of a town planning service and staff at the council - Difficult terrain.                          | -Poor housing lay out - Un organized town layoutNo close follow up of housing and development   | -Employment of a town planner in the council -Creation and equipment of a sub delegation in Fonfuka -Elaboration and drawing up an urbanization plan for Fonfuka council area.                      |
| Culture                             | Inadequate cultural infrastructure and promotion of cultural activities | -No community hall in Fonfuka -No big individual hall in Fonfuka -No Sub divisional delegation in Fonfuka   | -Difficult to organize community events -Meetings and events are organized in open space - inadequate conservation of cultural norms and values - Little protect of the rights of artists Inability to show case cultural activities. | -Construction of multipurpose<br>community hall in Fonfuka<br>-Construction of community halls<br>in Subum, Buabua, Konene, kimbi,<br>saff, sawi, Ngunabum,<br>Ngunakimbi, Kichowi, Kichako<br>Mbuk |

Source: discusions during CDP survey

### 4.3 Needs identified per sector

The table that follows below is the result of the data that was collected and the discussions with sector heads and community members during the process of elaborating the CDP for Fonfuka Council area. It presents the needs in the key sector: education health, water, roads etc

### 4.3.1 Education needs

The table below presents the needs in the education sector

Table 20: Data table of Education needs for Fonfuka Council Area in the basic and secondary education sectors

| Name of school           | En     | nployees and | needs             |                      | Classroo | ms, equipment           | and needs    | -                    |                |          | Besoins en    | n aména                | gements |                               |                                 |
|--------------------------|--------|--------------|-------------------|----------------------|----------|-------------------------|--------------|----------------------|----------------|----------|---------------|------------------------|---------|-------------------------------|---------------------------------|
|                          | Pupils | Teachers     | Need for teachers | Number of classrooms | Desks    | Classroom rehabiliation | Construction | Need<br>for<br>desks | Water<br>point | latrines | Waste<br>bins | Reaf<br>orest<br>ation | Fence   | Logitivit<br>y of<br>teachers | others<br>(playg<br>round<br>s) |
|                          |        | (ii)         | (iii)             |                      | (iv)     | (ii)                    | (v)          |                      |                | (vi)     |               |                        |         |                               | (vii)                           |
| GS Bua Bua               | 258    | 6            | 0                 |                      | 150      | 3                       | 4            | 0                    | 1              | 1        | 3             |                        | 1       |                               | 1                               |
| GS Chunkang<br>(Bua Bua) | 83     | 3            | 0                 |                      | 30       | 1                       | 1            | 12                   | 1              | 1        | 3             |                        | 1       |                               | 1                               |
| GS Nguklung (Bua<br>Bua) | 217    | 4            | 0                 |                      | 20       | 3                       | 4            | 89                   | 1              | 1        | 3             |                        | 1       |                               | 1                               |
| GSS Bua Bua              | 30     | 3            | 0                 | 1                    | 30       |                         | 0            | 0                    | 1              | 1        | 3             |                        | 1       |                               | 1                               |
| GBPS Fonfuka             | 193    | 4            | 0                 | 2                    | 120      |                         | 1            | 0                    | 1              | 1        | 3             |                        | 1       |                               | 1                               |
| GHS Fonfuka              | 714    | 16           | 0                 | 7                    | 341      | 4                       | 5            | 16                   | 1              | 1        | 3             |                        | 1       |                               | 1                               |
| GS Mulung                | 50     | 2            | 0                 | 1                    | 0        |                         | 0            | 25                   | 1              | 1        | 3             |                        | 1       |                               | 1                               |
| GNS Fonfuka              | 270    | 6            | 0                 | 2                    | 68       |                         | 3            | 67                   | 1              | 1        | 3             |                        | 1       |                               | 1                               |
| GS Njinijou<br>(Fonfuka) | 183    | 3            | 0                 | 2                    | 40       |                         | 1            | 52                   | 1              | 1        | 3             |                        | 1       |                               | 1                               |
|                          | 80     | 3            | 0                 |                      | 10       |                         | 1            | 30                   | 1              | 1        | 3             |                        | 1       |                               | 1                               |
| GS Kichowi               | 303    | 3            | 2                 |                      | 30       |                         | 5            | 122                  | 1              | 1        | 3             |                        | 1       |                               | 1                               |
| CS Kimbi                 | 0      |              | 0                 |                      |          |                         | 0            | 0                    | 1              | 1        | 3             |                        | 1       |                               | 1                               |

| GS Kimbi                              | 225  | 6   | 0  | 2  | 40   |    | 2  | 73   | 1  | 1  | 3   | 1  |   | 1  |
|---------------------------------------|------|-----|----|----|------|----|----|------|----|----|-----|----|---|----|
| GTC Kimbi                             | 132  | 5   | 0  | 5  | 240  |    | 0  | 0    | 1  | 1  | 3   | 1  |   | 1  |
| IPS Kimbi                             | 77   | 4   | 0  |    |      |    | 1  | 39   | 1  | 1  | 3   | 1  |   | 1  |
| Baptist School<br>Konene              | 157  |     | 3  |    |      |    | 3  | 79   | 1  | 1  | 3   | 1  |   | 1  |
| CS Konene                             | 104  |     | 2  |    |      |    | 2  | 52   | 1  | 1  | 3   | 1  |   | 1  |
| GSS Konene                            | 221  |     | 4  |    | 96   |    | 4  | 15   | 1  | 1  | 3   | 1  |   | 1  |
| IPS Konene                            |      |     | 0  |    |      |    | 0  | 0    | 1  | 1  | 3   | 1  |   | 1  |
| GS Beng                               |      |     | 0  |    |      |    | 0  | 0    | 1  | 1  | 3   | 1  |   | 1  |
| GS Bahli                              | 142  | 3   | 0  |    | 20   | 3  | 2  | 51   | 1  | 1  | 3   | 1  |   | 1  |
| GS Ngen                               | 201  | 3   | 0  | 3  | 75   |    | 0  | 26   | 1  | 1  | 3   | 1  |   | 1  |
| GTC Fonfuka                           | 45   | 4   | 0  | 2  | 50   | 2  | 0  | 0    | 1  | 1  | 3   | 1  |   | 1  |
| GS Songka                             | 241  | 3   | 1  | 4  | 42   |    | 0  | 79   | 1  | 1  | 3   | 1  |   | 1  |
| GS Tunghaki                           | 302  | 5   | 0  | 2  | 45   |    | 3  | 106  | 1  | 1  | 3   | 1  |   | 1  |
| CNS Mungong                           | 30   |     | 1  |    | 0    |    | 1  | 15   | 1  | 1  | 3   | 1  |   | 1  |
| CS Mungong                            | 76   |     | 1  |    |      |    | 1  | 38   | 1  | 1  | 3   | 1  |   | 1  |
| GS Mungong                            | 210  | 5   | 0  |    | 100  |    | 4  | 5    | 1  | 1  | 3   | 1  |   | 1  |
| IPS Mungong                           |      |     | 0  |    |      |    | 0  | 0    | 1  | 1  | 3   | 1  |   | 1  |
| GS Ngonabum                           | 230  | 4   | 0  |    | 30   |    | 4  | 85   | 1  | 1  | 3   | 1  |   | 1  |
| GS Ngunakimbi                         | 322  | 6   | 0  |    | 70   |    | 5  | 91   | 1  | 1  | 3   | 1  |   | 1  |
| GS Ngunavisi                          | 241  | 3   | 1  |    | 30   | 0  | 4  | 91   | 1  | 1  | 3   | 1  |   | 1  |
| Community<br>Technical School<br>Saff | 0    |     | 0  |    |      |    | 0  | 0    | 1  | 1  | 3   | 1  |   | 1  |
| GS Fisijou (Saff)                     | 211  | 7   | 0  |    | 40   | 0  | 4  | 66   | 1  | 1  | 3   | 1  |   | 1  |
| GS Saff                               | 263  | 5   | 0  | 2  | 60   |    | 2  | 72   | 1  | 1  | 3   | 1  |   | 1  |
| GS Yonghachum                         | 246  | 6   | 0  |    | 25   | 6  | 4  | 98   | 1  | 1  | 3   | 1  |   | 1  |
| Community<br>School Subum             | 54   |     | 1  |    | 15   |    | 1  | 12   | 1  | 1  | 3   | 1  |   | 1  |
|                                       | 1567 | 122 | 16 | 35 | 1817 | 22 | 72 | 1506 | 37 | 37 | 111 | 37 | 0 | 37 |

# **4.3.2** Health

The table below presents the health needs of the council area

Table 21: Health Needs Fonfuka

| <b>-</b>   |                   |                                      |   |        |     |        | EX       | XISTING CE | NTRE  |                |                 |                                  |
|------------|-------------------|--------------------------------------|---|--------|-----|--------|----------|------------|-------|----------------|-----------------|----------------------------------|
| Village    | Population<br>(a) | Name Health Institution              | General<br>Information<br>on the Centre |        |     | Person | nnel nee | ds         |       | Infrastructu   | re needs        | Equipment<br>needs for<br>Centre |
|            |                   |                                      | Centre Status                           | Doctor | IDE | IB     | AS       | Matron     | Comis | Rehabilitation | New<br>building | Bed                              |
|            |                   |                                      | (i)                                     |        |     |        | (ii)     |            |       | (ii)           |                 | (ii)                             |
| Buabua     | 3000              | Bua Bua Health Center                | INT                                     | 1      | 1   | 1      | 3        |            |       | 1              |                 |                                  |
| Konene     | 10000             | Konene Health Center                 | INT                                     |        |     | 1      | 2        |            |       | 1              | 1               |                                  |
| Mbuk       | 3,000             | Fonfuka Medicalised Health<br>Center | INT                                     | 1      | 2   | 2      | 8        |            |       | 1              |                 |                                  |
| Kimbi      |                   |                                      |   |        |     |        |          |            |       |                |                 |                                  |
| Ngunakimbi |                   |                                      |   |        |     |        |          |            |       |                |                 |                                  |
|            | TOTAL             |                                      | •                                       | 2      | 3   | 4      | 13       | 0          | 0     | 3              | 1               | 0                                |

|            |            |           |          |              |                |         | Developm       | nent needs |                              |                          | Managem<br>Centi                  |                                |                          |
|------------|------------|-----------|----------|--------------|----------------|---------|----------------|------------|------------------------------|--------------------------|-----------------------------------|--------------------------------|--------------------------|
| Village    | Laboratory | Maternity | Pharmacy | Refrigerator | Water<br>point | Latrine | Reaforestation | Fence      | Waste<br>treatment<br>device | Lodging<br>for<br>Doctor | Training of Managemen t Committee | Trainin g of health commit tee | IN NEED OF A NEW CENTR E |
| D 1        |            | I         |          |              |                |         | (i             | 11)<br>T   | 1                            |                          | (O/N)                             | (O/N)                          | (iii)                    |
| Buabua     |            |           |          | 1            | 1              | 1       | О              | 1          | 1 incernerator               |                          | О                                 | 0                              |                          |
| Konene     |            |           |          | 1            | 1              | 1       | 0              | 1          | 1 incernerator               |                          | 0                                 | О                              |                          |
| Mbuk       |            |           |          | 1            | 1              | 1       | 0              | 1          | 1 incernerator               |                          | 0                                 | О                              |                          |
| Kimbi      |            |           |          |              |                |         |                |            |                              |                          |                                   |                                | 1                        |
| Ngunakimbi |            |           |          |              |                |         |                |            |                              |                          |                                   |                                | 1                        |
|            | 0          | 0         | 0        | 3            | 3              | 3       | 0              | 3          | 0                            | 0                        |                                   |                                | 2                        |

## **4.3.3** Water

The table below presents the water needs of the council area *Table 22: Water needs Fonfuka* 

|         |                    | Пуики               | FUNCTIONIN           | NG OF EXISTING                       | G WATER P                       | OINT             |                         | NEW HYDR | AULIC NEE | DS             |            |
|---------|--------------------|---------------------|----------------------|--------------------------------------|---------------------------------|------------------|-------------------------|----------|-----------|----------------|------------|
| Village | Populatio<br>n (a) | Water<br>point type | Exploitation of work | if any break<br>down, state<br>cause | Sufficient<br>water<br>quantity | Water<br>quality | Maintenance and repairs |          | New wate  | er points (vi) |            |
|         |                    | (i)                 | (iii)                |                                      | (O/N)                           | (iv)             | (v)                     | Borehole | Wells     | Source         | stand Taps |
| Buabua  |                    | Stand Tap           | Community            |                                      |                                 |                  |                         |          |           |                | 2          |
| Buabua  |                    | Stand Tap           | Community            |                                      |                                 |                  |                         |          |           |                |            |
| Buabua  |                    | Stand Tap           | Community            |                                      |                                 |                  |                         |          |           |                |            |
| Buabua  |                    | Stand Tap           | Community            |                                      |                                 |                  |                         |          |           |                |            |
| Buabua  |                    | Stand Tap           | Community            | Loose tap                            |                                 |                  | RE                      |          |           |                |            |
| Buabua  | 3,000              | Stand Tap           | Community            | 1 of 2 taps<br>flowing               |                                 |                  | RE                      |          |           |                |            |
| Buabua  |                    | Stand Tap           | Community            | Loose tap                            |                                 |                  | RE                      |          |           |                |            |
| Buabua  |                    | Stand Tap           | Community            | Abandoned                            |                                 |                  | MN                      |          |           |                |            |
| Buabua  |                    | Stand Tap           | Community            | Abandoned                            |                                 |                  | MN                      |          |           |                |            |
| Buabua  |                    | Stand Tap           | Community            | Abandoned                            |                                 |                  | MN                      |          |           |                |            |
| Buabua  |                    | Stand Tap           | Community            | Abandoned                            |                                 |                  | MN                      |          |           |                |            |
| Fonfuka |                    | Stand Tap           | Community            |                                      |                                 |                  |                         |          |           |                | 28         |
| Fonfuka |                    | Stand Tap           | Community            |                                      |                                 |                  |                         |          |           |                |            |
| Fonfuka | 12,000             | Stand Tap           | Community            |                                      |                                 |                  |                         |          |           |                |            |
| Fonfuka | 12,000             | Stand Tap           | Community            |                                      |                                 |                  |                         |          |           |                |            |
| Fonfuka |                    | Stand Tap           | Community            |                                      |                                 |                  |                         |          |           |                |            |
| Fonfuka |                    | Stand Tap           | Community            | Abandoned                            |                                 |                  | MN                      |          |           |                |            |
| KICHAKO | 350                | None                |                      |                                      |                                 |                  |                         |          |           |                | 1          |
| KICHOWI | 4,052              | None                |                      |                                      |                                 |                  |                         |          |           |                | 13         |
| Kimbi   | 5,037              | None                |                      |                                      |                                 |                  |                         |          |           |                | 15         |
| KONENE  | 10,000             | Stand Tap           | Community            | Loose Tap                            |                                 |                  | RE                      |          |           |                | 2          |
| KONENE  | 10,000             | Stand Tap           | Community            |                                      |                                 |                  |                         |          |           |                |            |

| Total              | 66,699 |           |           |           | 0  | 0 | 0 | 0 | 66 |
|--------------------|--------|-----------|-----------|-----------|----|---|---|---|----|
| Subum              | 2,500  | None      |           |           |    |   |   |   | 8  |
| Sawi               | 473    | None      |           |           |    |   |   |   | 2  |
| Saff               | 4,500  | None      |           |           |    |   |   |   | 15 |
| NGUNAKIMBI         | 4,020  | None      |           |           |    |   |   |   | 12 |
| NGUNABUM           | 900    | None      |           |           |    |   |   |   | 3  |
| NGONAVISI          | 860    | None      |           |           |    |   |   |   | 3  |
| MUNGONG            | 7,000  | None      |           |           |    |   |   |   | 23 |
| Mbuk               |        | Stand Tap | Community |           |    |   |   |   |    |
| Mbuk               | _      | Stand Tap | Community |           |    |   |   |   |    |
| Mbuk               | _      | Stand Tap | Community | Abandoned | MN |   |   |   |    |
| Mbuk               | 3,000  | Stand Tap | Community |           |    |   |   |   |    |
| Mbuk               | _      | Stand Tap | Community |           |    |   |   |   |    |
| Mbuk               | _      | Stand Tap | Community |           |    |   |   |   |    |
| Mbuk               | _      | Stand Tap | Community |           |    |   |   |   | 2  |
|                    | 8,000  | None      |           |           |    |   |   |   | 25 |
| Laka-bum<br>Mbamlu | 1,007  | None      |           |           |    |   |   |   | 3  |
| KONENE             |        | Stand Tap | Community | Abandoned | MN |   |   |   |    |
| KONENE             | _      | Stand Tap | Community | Abandoned | MN |   |   |   |    |
| KONENE             | _      | Stand Tap | Community | Abandoned | MN |   |   |   |    |
| KONENE             | _      | Stand Tap | Community |           |    |   |   |   |    |
| KONENE             |        | Stand Tap | Community | Loose Tap | RE |   |   |   |    |
| KONENE             |        | Stand Tap | Community |           |    |   |   |   |    |
| KONENE             |        | Stand Tap | Community |           |    |   |   |   |    |
| KONENE             |        | Stand Tap | Community | No Tap    | RE |   |   |   |    |
| KONENE             |        | Stand Tap | Community | Loose Tap | RE |   |   |   |    |
| KONENE             |        | Stand Tap | Community |           |    |   |   |   |    |
| KONENE             |        | Stand Tap | Community |           |    |   | - |   |    |

# **4.3.4 Social Infrastructure**

The table below presents social infrastructure needs in the council area

Table 23: Social Infrastructure needs Fonfuka

|           | <i>y</i>       |                    | Infrastru                      | cture Typ        | es                             |        |                           |                |                 |           |      |           |             |
|-----------|----------------|--------------------|--------------------------------|------------------|--------------------------------|--------|---------------------------|----------------|-----------------|-----------|------|-----------|-------------|
| Village   | Population (a) | Communit<br>y hall | Women<br>Empowerment<br>Centre | Social<br>Centre | Multi-<br>functional<br>Centre | Others | Number<br>of<br>buildings | Rehabilitation | Sewing machines | Furniture | Beds | Computers | Photocopier |
| Buabua    | 3,000          | 1                  | 0                              | 0                | 0                              | 0      | 1                         | 1              |                 |           |      |           |             |
| Fonfuka   |                | 0                  | 0                              | 0                | 0                              | 1      | 1                         |                |                 |           |      |           |             |
| Fonfuka   | 12,000         | 0                  | 0                              | 0                | 0                              | 1      | 1                         |                |                 |           |      |           |             |
| Fonfuka   |                | 0                  | 0                              | 0                | 0                              | 1      | 1                         |                |                 |           |      |           |             |
| KICHAKO   | 350            | 0                  | 0                              | 0                | 0                              | 0      |                           |                |                 |           |      |           |             |
| KICHOWI   | 4,052          | 0                  | 0                              | 0                | 0                              | 0      |                           |                |                 |           |      |           |             |
| Kimbi     | 5,037          | 1                  | 0                              | 0                | 0                              | 0      | 1                         |                |                 |           |      |           |             |
| KONENE    | 10,000         | 0                  | 0                              | 0                | 0                              | 0      |                           |                |                 |           |      |           |             |
| Laka-bum  | 1,007          | 0                  | 0                              | 0                | 0                              | 0      |                           |                |                 |           |      |           |             |
| Mbamlu    | 8,000          | 0                  | 0                              | 0                | 0                              | 0      |                           |                |                 |           |      |           |             |
| Mbuk      | 3,000          | 1                  | 0                              | 0                | 0                              | 0      | 1                         | 1              |                 |           |      |           |             |
| MUNGONG   | 7,000          | 0                  | 0                              | 0                | 0                              | 0      |                           |                |                 |           |      |           |             |
| NGONAVISI | 860            | 0                  | 0                              | 0                | 0                              | 0      |                           |                |                 |           |      |           |             |
| NGUNABUM  | 900            | 0                  | 0                              | 0                | 0                              | 0      |                           |                |                 |           |      |           |             |
| NGUNAKIMB | 4,020          | 0                  | 0                              | 0                | 0                              | 0      |                           |                |                 |           |      |           |             |
| Saff      | 4,500          | 0                  | 0                              | 0                | 0                              | 0      |                           |                |                 |           |      |           |             |
| Sawi      | 4,500          | 0                  | 0                              | 0                | 0                              | 0      |                           |                |                 |           |      |           |             |
| Subum     | 2,500          | 0                  | 0                              | 0                | 0                              | 0      |                           |                |                 |           |      |           |             |
| TOTAL     | 66,699         | 3                  | 0                              | 0                | 0                              | 3      | 0                         | 0              | 0               |           | 0    | 0         | 0           |

|            | т т            |        | I              |         |                |          |                              |                 |                 |                                  |
|------------|----------------|--------|----------------|---------|----------------|----------|------------------------------|-----------------|-----------------|----------------------------------|
|            |                |        |                |         | Besoins        | en aména | gement                       | 1               | I               |                                  |
| Village    | Population (a) | Others | Point<br>d'eau | Latrine | Reaforestation | Fence    | Waste<br>treatment<br>device | Electrification | Play<br>grounds | NEED FOR A NEW<br>INFRASTRUCTURE |
|            |                |        |                | Г       | <u> </u>       | (i)      | ı                            | 1               | T               | (ii)                             |
| Buabua     | 3,000          |        | 1              | 1       | 1              | 1        | 3 cans                       | YES             | 1               |                                  |
| Fonfuka    |                |        |                |         |                |          | 2 cans                       | YES             |                 | 1                                |
| Fonfuka    | 12,000         |        |                |         |                |          | 3 cans                       | YES             |                 |                                  |
| Fonfuka    |                |        |                |         |                |          | 4 cans                       | YES             | 1               |                                  |
| KICHAKO    | 350            |        |                |         |                |          |                              |                 | 1               | 1                                |
| KICHOWI    | 4,052          |        |                |         |                |          |                              |                 | 1               | 1                                |
| Kimbi      | 5,037          |        | 1              | 1       | 1              |          | 2 cans                       |                 | 1               | 1                                |
| KONENE     | 10,000         |        |                |         |                |          |                              |                 | 1               | 1                                |
| Laka-bum   | 1,007          |        |                |         |                |          |                              |                 | 1               | 1                                |
| Mbamlu     | 8,000          |        | 1              | 1       | 1              | 1        | 3 cans                       | Yes             | 1               |                                  |
| Mbuk       | 3,000          |        |                |         |                |          |                              |                 | 1               | 1                                |
| MUNGONG    | 7,000          |        |                |         |                |          |                              |                 | 1               | 1                                |
| NGONAVISI  | 860            |        |                |         |                |          |                              |                 | 1               | 1                                |
| NGUNABUM   | 900            |        |                |         |                |          |                              |                 | 1               | 1                                |
| NGUNAKIMBI | 4,020          |        |                |         |                |          |                              |                 | 1               | 1                                |
| Saff       | 4,500          |        |                |         |                |          |                              |                 | 1               | 1                                |
| Sawi       | 473            |        |                |         |                |          |                              |                 | 1               | 1                                |
| Subum      | 2,500          |        |                |         |                |          |                              |                 | 1               | 1                                |
| TOTAL      | 66,699         |        | 0              | 0       | 0              | 0        | 0                            | 0               | 0               | 0                                |

# **4.3.5 Roads**

The table below presents the raod needs of the council area

Table 24: Road needs Fonfuka

|            | Name road                            |                | REI                                | HABILITA        | TION |                    | CRIT          | ICAL POIN       | ITS                     |
|------------|--------------------------------------|----------------|------------------------------------|-----------------|------|--------------------|---------------|-----------------|-------------------------|
| Village    |                                      | Population (a) | Length of road to be rehabilitated | Nature of works |      | eteristic<br>tacts | Nature        | Work to be done | Characteristic contacts |
|            |                                      |                | (in kms)                           |                 | X    | Y                  |               |                 | X                       |
| Buabua     | Bua Bua - Subum - Kimbi -<br>Fonfuka | 3,000          | 42.7                               | Grading         |      |                    | Rural Road    | Grading         |                         |
| Fonfuka    | Fonfuka - Misaje                     | 12,000         | 9.7                                | Grading         |      |                    | Rural Road    | Grading         |                         |
| KICHAKO    |                                      | 350            |                                    |                 |      |                    |               |                 |                         |
| KICHOWI    | Kichowi                              | 4,052          | 1.3                                | opening         |      |                    | Foot path     | Opening         |                         |
| Kimbi      |                                      | 5,037          |                                    | Grading         |      |                    | National Road |                 |                         |
| KONENE     | Mbamlu - Konene                      | 10,000         | 21.6                               | Opening         |      |                    | Foot path     | Opening         |                         |
| Laka-bum   | Mbamlu - Lakabum                     | 1,007          | 7.2                                | Opening         |      |                    | Foot path     | Opening         |                         |
| Mbamlu     | Fonfuka -Mbamlu Junction             | 8,000          | 0.7                                | Opening         |      |                    | Foot path     | Opening         |                         |
| Mbuk       | Songka - Tonghaki                    | 3,000          | 6.9                                | Opening         |      |                    | Foot path     | Opening         |                         |
| MUNGONG    | Kimbi - Mungong                      | 7,000          | 16.3                               | Grading         |      |                    | National Road | Grading         |                         |
| NGONAVISI  | Saff - Ngunavisi                     | 860            | 2.7                                | Opening         |      |                    | Foot path     | Opening         |                         |
| NGUNABUM   | Konene - Ngunabum                    | 900            | 1.7                                | Opening         |      |                    | Foot path     | Opening         |                         |
| NGUNAKIMBI | Fonfuka - Ngunakimbi - Kichowi       | 4,020          | 16.2                               | opening         |      |                    | Foot path     | Opening         |                         |
| Saff       | Saff - Fisijou                       | 4,500          | 1.7                                | opening         |      |                    | Foot path     | Opening         |                         |
| Sawi       | Konene - Sawi                        | 473            | 3.3                                | opening         |      |                    | Foot path     | Opening         |                         |
| Sawi       | Lakabum - Sawi                       | 473            | 5.7                                | Opening         |      |                    | Foot path     | Opening         |                         |
| Subum      |                                      | 2,500          |                                    |                 |      |                    |               |                 |                         |

# 4.4 Table of priority projects per village (in the main key sectors: Education, Heath, Water and energy, Public works, Transport, Trade, Culture, Environment)

The tables that follow below are the result of the 16 village meetings. In each village, community members listed their priority as shown in the table

Table 25: Priority projects per village

| Sector          | Village | Priority project  |
|-----------------|---------|---|
| Basic Education | Buabua  | - Construction of classrooms and offices                            |
|                 |         | G.S Nguklu (6,) class rooms/ office                                 |
|                 |         | GS Chongkang (6)classrooms/ Office                                  |
|                 |         | GSS Buabua 5classrooms / administrative block)                      |
|                 |         | Construct of (4) VIP latrines in above schools and GS Buabua.       |
|                 |         | - Construction of (4) stand taps in above schools                   |
|                 |         | -Recruitment of staff.[12]  |
|                 |         | For the G.S and G.S.S   |
|                 |         | - Provision of desks (150), tables, chairs.                         |
|                 |         | - Computer lab ( 5 computers)                                       |
|                 |         | -Rehabilitation of G.S Buabua                                       |
|                 | Fonfuka | -Recruitment of 10 trained teachers in G.BPS Fonfuka, GBNS          |
|                 |         | Fonfuka, G.S Mungong, G.S Kichimi, G.S Njinijuoh                    |
|                 |         | - Construction of 10 classrooms in schools (2 in G.BPS Fonfuka, 2   |
|                 |         | in GBNS Fonfuka,2 in G.S Kichimi, 2 in G.S Mulung                   |
|                 |         | -Supply of 300 benches, 30 tables, 30 chairs to G.BPS Fonfuka,G.S   |
|                 |         | Mulung, G.S Kichimi, G.S Njinijuoh                                  |
|                 |         | -Construction of offices in G.BPS Fonfuka, GBNS Fonfuka             |
|                 |         | -Rehabilitation of stone building[7 classrooms]and extension of G.S |
|                 |         | Fonfuka   |
|                 |         | -Construction of 1 stand tap each in G.BPS Fonfuka, GBNS Fonfuka    |
|                 |         | and G.S Mulung  |
|                 |         | -Construction of 1 VIP toilet each in G.BPS Fonfuka, GBNS           |
|                 |         | Fonfuka, G.S Kichimi, G.S Mulung, G.S Fonfuka, G.S Njinijuoh        |
|                 |         | -Construction and equipping of a domestic science centres G.BPS     |
|                 |         | Fonfuka   |
|                 |         | -Supply 4 computers each to G.BPS Fonfuka, GBNS Fonfuka, G.S        |
|                 |         | kichimi,G.S Mulung,G.S Njinijuoh                                    |
|                 |         | Dig play grounds in G.BPS Fonfuka, GBNS Fonfuka                     |
|                 |         | -Set up Sick bays for nursery schools.                              |
|                 | Kichako | -Construct and equip 6 classrooms and one office GS Kichako.        |
|                 |         | recruit 4 trained teachers  |
|                 |         | -Provide portable water and a stand tap at GS Kichako               |
|                 |         | - Construction of VIP latrine (1) in GS Kichako                     |
|                 | Kichowi | -Construct 6 classrooms at G.S Kichowi                              |
|                 |         | - Recruit 3 trained teachers  |
|                 |         | - Construct 1 modern V.I.P toilets.                                 |
|                 |         | -Supply 70 benches.   |

| Kimbi       | -Construction of 6 classrooms and administrative block at GS Kimbi.Creation of G.S Kwofaat |
|-------------|--|
|             | -Recruit Four trained teachers at GS -Provide 200 benches benches and equipment.           |
| <b>T</b> 7  | -Construct VIP toilet and water point  |
| Konene      | -Create, construct and equip G.S Konene  |
| T . 1 . 1   | -Rehabilitate CS and CBC primary schools( Building /benches                                |
| Lakabum     | -Creation and construction of GS lakabum, construction of 6                                |
|             | classrooms and administrative block at GS Beng   |
|             | -Equipment of classrooms (150 desks tables and chairs) -Construction of VIP latrines       |
|             | -Construction of vir faitnes -Construct a portable drinking water point                    |
|             | -Recruitment of 6 teachers   |
| Mbamlu      | -Creation and construction of 4 classrooms in school at Wolfugwan                          |
| Mibailia    | for muslim community   |
|             | -Equip the headmaster's office at GS Ngen- tables and chairs                               |
|             | -Construction of 8 classrooms (3 at GS Songka and 5 at GS Ngen)                            |
|             | <i>g.</i> ,  |
| Mbuk        | -Construction of classrooms (2 GS Songka, Tongaki  |
|             | 2 toilets  |
|             | -2 administrative  |
|             | Blocks)  |
|             | -Construction 2 of toilets.  |
|             | -Equip schools (benches (108 in Songka, 105 in Tonghaki), tables,                          |
|             | chairs.  |
|             | -Provision of portable water(2)  |
|             | Tonghaki   |
|             | -Recruit staff (4 Songka, 5Tonghaki)   |
| Mungong     | -Construction of two classrooms at G.S Mungong.  |
|             | -Supply 60 benches and 2   |
|             | Tables   |
| Ngunabum    | - Recruitment of 4 teachers  |
|             | Construction of 3 classrooms   |
|             | -Construction of a VIP latrine   |
|             | Supply of 100 benches, chairs, cupboards, tables   |
| NT 1 * 1. * | -construction of a water point   |
| Ngunakimbi  | -Construct 6 classrooms at G.S Nguna kimbi   |
|             | -Supply 60 benches at G.S Nguna kimbi.   |
| Ngunovici   | -Recruit 2 trained teachers  Construction of 3 class rooms at GS Naunavisi                 |
| Ngunavisi   | -Construction of 3 class rooms at GS Ngunavisi -Construction of an administrative block    |
|             | -Build toilet  |
|             | Provide portable water (1 Tap)   |
|             | -Supply 25 benches, 3 tables, boards and dialectic materials                               |
|             | -Recruitment of 4 teacher  |
| Saff        | -Construct 3 class rooms and one administration block                                      |
| Dan         | Construct 5 class rooms and one administration block                                       |

| -Recruitment of teachers   |     |
|--|-----|
| Supply 75 benches  |     |
| -Construct Latrine   |     |
|  |     |
| $\mathcal{E}$  |     |
| -Construct an administrative block.  |     |
| -Supply of 150 benches, chairs, cupboards, tables e.t.c.                   |     |
| -Construction of VIP latrine   |     |
| Subum -Create and construct Government school Su-Bum                       |     |
| Secondary Buabua -Construct and Equip classrooms in GSS (5classes /office) |     |
| Education -V.I.P lantrines   |     |
| Fonfuka - Recruitment of 9 trained staff for GTC Fonfuka and GHS Fon       |     |
| - Construction and equipping of of a science lab, ICT, Library             | and |
| Home Economic centre in GHS Fonfuka.                                       |     |
| - Construction of 4 classrooms in GTC Fonfuka.                             |     |
| - Provision of V.I.P toilet in GHS Fonfuka.                                |     |
| And GTC Fonfuka  |     |
| Construction of playing grounds in GHS Fonfuka.                            |     |
| Supply 60 benches, 12 chairs and 12 tables in GTC Fonfuka                  |     |
| <b>Kichako</b> -Create and construct a government secondary school.        |     |
| -Supply 50 benches to community secondary school kichowi                   |     |
| -Equip community school library  |     |
| Kimbi Employ more train teachers   |     |
| Construct four class rooms and office at GTC                               |     |
| Provide 150 benches  |     |
| Provide VIP toilet   |     |
| Improve play ground.   |     |
| Construct water point  |     |
| <b>Konene</b> -Construct 4 class rooms and office.                         |     |
| Employ more train ed teachers.   |     |
| -Provide 150 benches   |     |
| Construct play ground,   |     |
| Provide VIP toilets  |     |
| Mbuk -Construct workshop in GTC Fonfuka and equip them                     |     |
| Create SAR/SM  |     |
| -Recruit trainers  |     |
| -Recruit trainers -Creation of CEAC  |     |
|  |     |
| Ngunakimbi -Create a secondary school                                      |     |
| Subum -Create and construct government school                              |     |
| Public Health Buabua -Procurement of delivery room equipment.              |     |
| - Recruitment of trained personnel [05]                                    |     |
| - Construction of VIP latrine (1)  |     |
| - Provision of stand (1)   |     |
| equip health unit at Buabua  |     |
| Fonfuka -Recruitment trained staff for the Fonfuka health centre.          |     |
| -Supply 20 beds to Health centre   |     |
| Fonfuka medicalised health centre  |     |

|         |             | -Electrify the hospital.   |
|---------|-------------|--|
|         |             | -Complete uncompleted building in health centre.                               |
|         |             | -Equipping of the laboratory and maternity to a standard level                 |
|         | Kichako     | -Construction of a health centre   |
|         |             |  |
|         | Kichowi     | -Create, construct and equip health centre for kichowi                         |
|         | Kimbi       | -Employ more train   |
|         |             | -Staff in nearby health center/ Create a health centre                         |
|         |             | -Provide pipe born water   |
|         |             | -Provide security guard  |
|         | T/          | -Increase structure by 1 mor building and equipment                            |
|         | Konene      | -Recruit 2 more trained staff  |
|         | T . 1 . 1   | -Extend pipe borne water to health centre (1 stand tap)                        |
|         | Lakabum     | -Creation of a health post at Laka Bum   |
|         | Mungong     | -Creation and construction of a health centre                                  |
|         |             | -Recruit trained personnel   |
|         | NT I        | -Equip hospital laboratory and pharmacy with drugs                             |
|         | Ngunabum    | -Creation and equipment of a health post                                       |
|         |             | -Recruit trained health personnel  |
|         |             | -Buy enough drugs and equipment  |
|         | Ngunakimbi  | -Construction of a well equipped laboratory -Create health unit at Nguna kimbi |
|         | Ngunavisi   | -Creation of a health post   |
|         | nguliavisi  | -Creation of a health post<br>-Construction of roads to the nearby health post |
|         |             | -Recruit trained personnel in the nearby post                                  |
|         |             | -Buy enough drugs and equipments   |
|         |             | -Construction of a well equipped laboratory                                    |
|         | Saff        | -Create a health post  |
|         | Sali        | -Equip health post   |
|         |             | -Sensitization.  |
|         | Sawi        | -Creation and equipment of a health post                                       |
|         | Sawi        | -Recruit health personnel  |
|         | Subum       | Recruit more staff and equip health unit at Buabua                             |
| Water   | Buabua      | Construction of water catchments and taps 6 in the quarters.                   |
| ,, 4101 | Fonfuka     | -Extension of pipes borne water in the village                                 |
|         | - viii uiiu | Construction of water catchment-fonfuka.                                       |
|         |             | Training of caretaker on - treatment of water                                  |
|         |             | Renovation and repair of catchment   |
|         |             | - Relaying down of pipes to correct error from Catement.                       |
|         | Kichako     | - construction of pipe born water (1) tap                                      |
|         | Kichowi     | Supply pipe borne water to the village.  |
|         |             | -construct a water catchment at kichowi  |
|         | Kimbi       | Identify and construct all areas and provide portable water (2 Taps)           |
|         |             | Increase storage tank  |
|         | Konene      | -Increase storage tank.  |
|         |             | -Extend pipes to all areas.10 stand taps.                                      |
|         | Lakabum     | Construction of a catchment, storage tank and 5 stand taps                     |
|         | Lakabam     | Construction of a catemnent, storage tank and 3 stand taps                     |

|          | Mbamlu          | Construction of catchment and supply of pipe borne water (25 Taps)  |  |  |  |  |  |  |
|----------|-----------------|---|--|--|--|--|--|--|
|          | Mbuk            | Rehabilitation of catchment and supply of pipe borne water (10  |  |  |  |  |  |  |
|          |                 | Taps)   |  |  |  |  |  |  |
|          | Mungong         | -Construction of a water catchment at Kongkoli, muachangha, and   |  |  |  |  |  |  |
|          | . 6. 6          | Kwokinganikwa.  |  |  |  |  |  |  |
|          |                 | -Construction of 29 stand taps  |  |  |  |  |  |  |
|          |                 | - Trained personnel   |  |  |  |  |  |  |
|          | Ngunabum        | - Construction of a catchment   |  |  |  |  |  |  |
|          | 1 (8011000111   | -Provide chemicals for the treatment of water   |  |  |  |  |  |  |
|          |                 | Construct 5 water points.   |  |  |  |  |  |  |
|          | Ngunakimbi      | -Supply pipe borne water in the village with 13 stand taps around   |  |  |  |  |  |  |
|          | 1 (Sullaisilli) | strategic areas with high settlements.  |  |  |  |  |  |  |
|          | Ngunavisi       | -Construction of a water catchment  |  |  |  |  |  |  |
|          | rigunavisi      | -Provide chemicals for the treatment of water.  |  |  |  |  |  |  |
|          |                 | -Construction of 5 stand taps   |  |  |  |  |  |  |
| }        | Saff            | -construction of a catchment tank   |  |  |  |  |  |  |
|          | Sam             | -Construction of 20 stand taps.   |  |  |  |  |  |  |
|          | Sawi            | - Supply of portable water to Sawi (6) water points.  |  |  |  |  |  |  |
| -        | Subum           | Construction of water catchments and taps (5 taps)  |  |  |  |  |  |  |
|          | Subum           | 1 \ 1 /   |  |  |  |  |  |  |
| C        | D 1             | Study and redo the well in the community.  -Creation of a market and construction of 150 sheds and Slab.                |  |  |  |  |  |  |
| Commerce | Buabua          | - Creation and construction of a cattle market at Tohnjick.   |  |  |  |  |  |  |
|          | T. 6.1          |   |  |  |  |  |  |  |
|          | Fonfuka         | <ul><li>Construction of a close up market in Fonfuka</li><li>Construct two toilets in the Fonfuka main Market</li></ul> |  |  |  |  |  |  |
|          |                 |   |  |  |  |  |  |  |
|          |                 | - Employ a guard for the market   |  |  |  |  |  |  |
|          | Kichako         | - Creation of a market with 40 sheds  |  |  |  |  |  |  |
|          |                 | Construction of 40 sheds  |  |  |  |  |  |  |
|          | Kichowi         | -Construct a modern market with 50 sheds  |  |  |  |  |  |  |
|          |                 | -Construct market 1 toilet  |  |  |  |  |  |  |
|          | Kimbi           | Create and construct a modern market with modern facilities   |  |  |  |  |  |  |
|          | Konene          | -Create and construct a modern market with modern facilities (50  |  |  |  |  |  |  |
|          |                 | sheds).   |  |  |  |  |  |  |
|          |                 | Construct a VIP toilet in the present market.   |  |  |  |  |  |  |
|          | Lakabum         | Creation of a sales point at Laka Bum   |  |  |  |  |  |  |
|          | Mbamlu          | Creation of a sales point at Juokwo junction  |  |  |  |  |  |  |
|          | Mbuk            | Creation of a sales point in the village  |  |  |  |  |  |  |
|          | Mungong         | -Creation of Mungong market (legalized)   |  |  |  |  |  |  |
|          |                 | -Construction of sheds (20)   |  |  |  |  |  |  |
|          | Ngunabum        | -Legalise the market  |  |  |  |  |  |  |
|          |                 | -Construction of sales point(15)  |  |  |  |  |  |  |
|          | Ngunakimbi      | Construct a modern market 20 sheds  |  |  |  |  |  |  |
|          | Ngunavisi       | -construction of sales point (15)   |  |  |  |  |  |  |
|          | Ü               | -Legalise the market  |  |  |  |  |  |  |
|          | Saff            | Create a sales point (150 sheds)  |  |  |  |  |  |  |
|          |                 | -construct toilet   |  |  |  |  |  |  |
|          |                 | Provide stand taps  |  |  |  |  |  |  |
|          |                 | Provide stand taps  |  |  |  |  |  |  |

|              |            | -Provide five (5) thrash cans  |  |  |  |  |
|--------------|------------|--|--|--|--|--|
|              | Sawi       | Construction of a sales point(76 sheds)  |  |  |  |  |
|              | Subum      | Construct village market   |  |  |  |  |
| Culture      | Buabua     | Construction and equipment of cultural hall  |  |  |  |  |
|              | Fonfuka    | -Construct Fonfuka multipurpose Hall.  |  |  |  |  |
|              |            | - Recruit youth animator for Fonfuka   |  |  |  |  |
|              |            | - Creation of sub delegation of culture in Fonfuka,  |  |  |  |  |
|              | Kichako    | Construction of a community hall in Kichako.   |  |  |  |  |
|              | Kichowi    | construct a community hall   |  |  |  |  |
|              | Kimbi      | Construction of a community hall   |  |  |  |  |
|              | Konene     | Construction of a community hall   |  |  |  |  |
|              |            | -Posting of animators.   |  |  |  |  |
|              | Lakabum    | Construction of a multipurpose community hall  |  |  |  |  |
|              | Mbamlu     | Construction of Mbamlu multipurpose Hall   |  |  |  |  |
|              | Mbuk       | Construction of Mbuk multipurpose Hall   |  |  |  |  |
|              | Mungong    | - Construct a cultural centre  |  |  |  |  |
|              | Ngunabum   | Construction of a cultural hall  |  |  |  |  |
|              | Ngunakimbi |  |  |  |  |  |
|              | Ngunavisi  | Construction of a cultural centre  |  |  |  |  |
|              | Saff       | -construction and equipment of a cultural center   |  |  |  |  |
|              | Sawi       | Construction and equipment of a cultural and multipurpose centre                                     |  |  |  |  |
|              | Subum      | Construct community hall   |  |  |  |  |
| Public works | Buabua     | -Construction of bridges1(Buabua – Konene, (R. Juongah) Camp   |  |  |  |  |
|              |            | to market,( River Ilenilen )   |  |  |  |  |
|              |            | -Chongkang and Jouhkwoh bridge)  |  |  |  |  |
|              |            | Construction of culverts 1 (Pa Soh, 2 (market to Newlayout   |  |  |  |  |
|              |            | - 3) Huasa to Yongbi)  |  |  |  |  |
|              | Fonfuka    | -Construction f a over river Mbuk  |  |  |  |  |
|              |            | construction of a bridge over river Kichimi,   |  |  |  |  |
|              |            | -Renovation of Njinijuo road.  |  |  |  |  |
|              |            | -Opening up of internal roads in the village   |  |  |  |  |
|              | Kichako    | Opening of road to make it motorable roads from Fonfuka-Kichako,                                     |  |  |  |  |
|              |            | -Kichako-,mulung   |  |  |  |  |
|              |            | -Kichako-Mbem[misaje]  |  |  |  |  |
|              |            | Bridges over River kimeh, Sawla and kichifi.(4)  |  |  |  |  |
|              | T7: -1:    | Construction of (3) culverts to link roads   |  |  |  |  |
|              | Kichowi    | Construct roads to link: Kchowi- Fonfuka,  |  |  |  |  |
|              |            | -Kchowi – Bamti, Kichowi -Saff,  |  |  |  |  |
|              | V:h:       | - Kichowi –Nkor, Kchowi-Mual.  |  |  |  |  |
|              | Kimbi      | Construction of road from Fundong to kimbi and to Fonfuka Construction of road from Kimbi to Fonfuka |  |  |  |  |
|              |            | Bridge on river kimbi  |  |  |  |  |
|              |            | Construction of road from kimbi to Sali, mbuk and Fonfuka road                                       |  |  |  |  |
|              |            | following bridges;   |  |  |  |  |
|              |            | Rivers Kimbi, ndongh Sali, yido,machou and culverts.   |  |  |  |  |
|              | Konene     | Construction of road from Fundong to Konene and to Fonfuka   |  |  |  |  |
|              | IZOHEHE    | Construction of road from Fundong to Konche and to Folliuka  |  |  |  |  |

|             |             | -Construction of road from Konene to Buabua                         |
|-------------|-------------|---|
|             |             | Construction of bridges on river joungah, river Kimbi, river nguma, |
|             |             | river kisajo, river Ngonghayang, river Kalala. and 3 culverts       |
|             | Lakabum     | Creation of road from Fonfuka to Laka Bum                           |
|             |             | Construction of 10 bridges and 20 culverts                          |
|             | Mbamlu      | Opening raod fron Songka to Mbamlu palace                           |
|             |             | Construction of 1 bridge and 3 culverts Fudanges, kisajuo and       |
|             |             | watenabang- Mbamlu palace road.                                     |
|             | Mbuk        | Construct bridges(River Mbuk(Fonfuka-Mbuk)3 from Fonfuka to         |
|             | 1120 422    | palace.1 at Jocowa with 3 rain gates                                |
|             |             | -1 at tonghaki, 1 at Neh, 1 at saali                                |
|             |             | Songka –Mbamlu  |
|             |             | 2 before palace.  |
|             |             | -Palace church CBC.   |
|             |             |   |
|             |             | -Construct ring road (Mbuk ring road)                               |
|             |             | -Palace Saali- ring road  |
|             |             | Expand – Mbuk – Konene.   |
|             |             | -Mbuk to health centre  |
|             | 3.5         | - Equipment for road maintenance.                                   |
|             | Mungong     | - Construction of the Mungong –Kichambo –Blamua road and            |
|             |             | Mungong- Fonfuka road   |
|             |             | - Construction of 1 culvert   |
|             | Ngunabum    | -Construct of Ngunavisi Saff, Konene Fundong road.                  |
|             |             | -Ngunavisi, Saff, Fonfuka   |
|             |             | -Ngunavisi, Kichowi road  |
|             |             | -Construction of bridges and culvers                                |
|             | Ngunakimbi  | -Construct of roads from  |
|             |             | Fonfuka -Ngunakimbi, Nguna kimbi-Lison,                             |
|             |             | Nguna kimbi –Kichowi,Ngunakimbi-Saff.                               |
|             | Ngunavisi   | -Construction of Ngonavisi-   |
|             |             | Fundong road, Ngonavisi   |
|             |             | Saff-Fonfuka road   |
|             |             | -Construction of bridges and culvert.                               |
|             | Saff        | -create road from Konene, Saff to Fonfuka, construct bridges over   |
|             |             | river Fungwle, Nguma and tatiba                                     |
|             |             | -construction of culverts (16)                                      |
|             | Sawi        | -Construct road from Konene to Sawi palace to Laka-Bum              |
|             |             | Construct bridges and culverts                                      |
|             | Subum       | Regular maintenance   |
|             | ~ W. W. III | Tar bad patches of ring road  |
|             |             | -construct bridges over river Ngato, Nein and Neh and culvert along |
|             |             | ring road.  |
| Electricity | Buabua      | Extend electricity from Fundong to Buabua                           |
| Licenterty  | Fonfuka     | Extension of electricity from Nkambe to supply Fonfuka              |
|             | Kichako     |   |
|             |             | Extension of Electricity from Nkambe or Fonfuka                     |
|             | Kichowi     | - supply Electricity to the village.                                |

|             | Kimbi      | Extension of electricity from fundong to kimbi                 |
|-------------|------------|--|
|             | Konene     | Extension of electricity from Fundong                          |
|             | Lakabum    | Extension of electricity to Bum Sub Division                   |
|             | Mbamlu     | Extention of electricity to Mbamlu                             |
|             | Mbuk       | Extention of electricity to Mbuk                               |
|             | Mungong    | -Extension of electricity and Solar energy                     |
|             | Ngunabum   | -Electricity extension   |
|             |            | -Exploit alternative energy sources(solar energy)              |
|             | Ngunakimbi | -Extend electricity to the village                             |
|             | Ngunavisi  | -Electricity extension   |
|             | Saff       | -Extension of hydro-electricity                                |
|             |            | -Provision of alternate sources of energy.                     |
|             | Sawi       | -Electricity extension to Sawi                                 |
|             | Subum      | Extend electricity from Fundong to Su-Bum                      |
| Transport   | Buabua     | Creation and construction of Buabua motor park.                |
| •           |            | -Construction of a bridge over pa wandia's stream before G.S.S |
|             |            | -Construction of a bridge over Ilenilen near the market        |
|             |            | -Construction of a bridge over G.S.S stream[after GSS]         |
|             |            | Construct and Equip classrooms in GSS (5classes /office)       |
|             | Fonfuka    | Construction of Fonfuka motor park.                            |
|             | Kichowi    | Create and construct roads.                                    |
|             | Kimbi      | Creation of a motor park                                       |
|             |            | Construction of a public toilet                                |
|             |            | Organize and harmonise the sectors                             |
|             | Konene     | Creation of a motor park.                                      |
|             |            | Construction of a public toilet                                |
|             |            | Organize and harmonize the transport fares.                    |
|             | Lakabum    | Create a pick up and drop off point for bikes                  |
|             | Mbamlu     | Creation and construction of motor park at Juokwo Junction     |
|             | Mbuk       | Construction of motor park- Fonfuka                            |
|             | Mungong    | -Creation of motor park  |
|             |            | -Formation of transporters' union.                             |
|             | Ngunabum   | Construction of a motor park                                   |
|             | Ngunakimbi | Create and construct a motor park                              |
|             | Ngunavisi  | -Create a motor park   |
|             | Saff       | -Creation of a motor park                                      |
|             | Sawi       | Construction of a motor park at Sawi                           |
|             | Subum      | Construct a motor park   |
| Environment | Buabua     | Create and plant community forest.                             |
|             | Fonfuka    | Plant 25,000 trees in the village                              |
|             |            | - Creation of community forest in Fonfuka                      |
|             | Kichako    | Create community forest and plant trees.[5000] trees           |
|             | Kichowi    | -Create an environmental Awareness Centre                      |
|             | Kimbi      | Creation of an Environmental post                              |
|             |            | More sensitization on protection and farming methods           |
|             |            |  |

|            | Provide good tree species.                                       |
|------------|--|
| Konene     | -Creation of a sub divisional delegation.                        |
|            | -Provide and encourage planting of good tree species.            |
| Lakabum    | -Development of a land use pattern and garbage collection system |
| Mbamlu     | -Creation of a community forest in Mbamlu and planting of 10,000 |
|            | trees  |
| Mbuk       | -Creation of a community forest in Mbuk and planting of 10,000   |
|            | trees  |
| Mungong    | -Provide mosquitoes nets   |
|            | -Waste disposal systems.   |
|            | - Deploy sanitation staff  |
| Ngunabum   | -Put in place a Waste disposal system                            |
| Ngunakimbi | -Create an environmental awareness                               |
|            | Centre.  |
| Ngunavisi  | - Sensitization on the waste and systems                         |
| Saff       | -Garbage disposal system   |
|            | -sensitization   |
|            | -land use zoning   |
| Subum      | -Create and plant community forest                               |

## Part III

### **5 STRATEGIC PLANNING**

### 5.1 Vision and objectives of the CDP

### Vision

Fonfuka Council becomes an empowered local governance structure that works to improve the standard of living of the population of Bum sub-division in social, cultural, infrastructural, economic and political domains for the population while ensuring environmental sustainability for posterity

This CDP has as objectives to;

- Develop and enable inhabitants of the Council area have access to basic services (Schools, water, energy, roads, health, etc.) by 2015

## **5.2 Logical framework by sector**

The logical framework of the different sectors is presented as follows;

Table 26: Logical framework Public Health

| Strategy of                             | the Ministry of Public Health  | Indicator by level of strate verification Percentage reduction in the                    | 1  | Assumptions Health personnel and technician                                | Indicators of Assumptions and source of verification  Percentage increase in the number of personnel recruited in health institutions  Number of adequately equipped health centres. |   |  |
|---|--|--|--|--|--|---|--|
|   |  | of endemic dise  | eases  | are recruited and health centres   |  |   |  |
| Level                                   | Formulation  | Indicators   | Source of verification   | constructed and equipped   | Indicators   | Source of verification  |  |
| Vision,<br>Goal,<br>Global<br>Objective | Improved access to quality health care facilities and services to the population including the Mbororos in Fonfuka Municipality by 2015    | constructed, adequately equipped and sufficiently  | Council report<br>Health report<br>Physical<br>presence of<br>structures | Resources are adequately mobilised   | Resource mobilization strategy in place.   | Council reports.  |  |
| Specific objective 1.                   | To improve the number and quality of health personnel in Fonfuka Municipality  | Number of health personnel increases from 20 to 58.                                      | District medical report.   | Availability of qualified staff that can be posted to Fonfuka Municipality | <ul> <li>Number of persons<br/>graduating from the state<br/>training centres</li> <li>Percentage increase of<br/>council budget in Public<br/>Health</li> </ul>                     | DMO report  |  |
| Result 1                                | 29 staff (16 Fonfuka, 6<br>Konene and 7 Buabua) and 9<br>support staff (4 Fonfuka, 3<br>Konene and 2 Buabua) are<br>recruited              | Increase in number of health personnel in the council area                               | Health Centre reports  | Health District<br>submits a request<br>to the Minister                    | Request letter   | <ul><li>SDO's report.</li><li>MINEPAT report.</li><li>DMO report</li><li>Mayor's Report</li></ul> |  |
| Specific objective 2                    | To adequately equip health centers in the municipality.  | 3 health centres equipped following sector norms   | -DMO's report<br>-Physical<br>observation                                | Increase in public investment  | Allocation to Fonfuka Council within the budget.   | -PIB log book<br>-MINEPAT<br>-DMO report  |  |
| Results 2                               | R2. 60 beds, 3 complete sets of laboratory equipments, 3 complete sets of delivery room equipments, 3 complete sets of pharmacy equipments | Fonfuka, Konene and<br>Buabua health centres have<br>standard equipment and<br>materials | -DMO's report<br>-Physical<br>observation                                | Increase in public investment  | Allocation to Fonfuka Council within the budget.   | -PIB log book<br>-MINEPAT<br>-DMO report  |  |

| Specific objective 3 | To improve the quality of health centre infrastructures in the municipality | -3 health centres are rehabilitated -Completion of building in Fonfuka Health centre -Construction of new building in Konene Health centre 3 health centres are fenced | -DMO's report<br>-Physical<br>observation<br>Council reports<br>MINEPAT | Increase in public investment      | Allocation to Fonfuka<br>Council within the budget. | -PIB log book<br>-MINEPAT<br>-DMO report |
|----------------------|---|--|---|------------------------------------|---|--|
| Result 3             | R3.1 Old buildings in Fonfuka, Konene and Buabua are rehabilitated          | Standard building in the health centres  | -DMO's report<br>-Council report<br>-Physical<br>observation            | Resources are adequately mobilised | Resource mobilization strategy in place.            | Council reports.                         |
|                      | R3.2 Uncompleted building in Fonfuka health centre is completed             | Increase in number of buildings in the health center   | -DMO's report<br>-Council report<br>-Physical<br>observation            | Resources are adequately mobilised | Resource mobilization strategy in place.            | Council reports.                         |
|                      | R3.3 Konene Health centre<br>Wards and delivery rooms<br>are constructed    | Increase in number of buildings in the health center   | -DMO's report<br>-Council report<br>-Physical<br>observation            | Increase in public investment      | Allocation to Fonfuka<br>Council within the budget. | -PIB log book<br>-MINEPAT<br>-DMO report |
|                      | R3.4 Three health centres are fenced  | Fences round health centres  | -Physical<br>observation  | Increase in public investment      | Allocation to Fonfuka<br>Council within the budget. | -PIB log book<br>-MINEPAT<br>-DMO report |
| Specific objective 4 | To improve access to health services  | 3 new health centers are created and constructed in Kimbi, Saff and Ngunakimbi New health centres equipped to standand   | -DMO's report<br>-Council report<br>-Physical<br>verification           | Increase in public investment      | Allocation to Fonfuka<br>Council within the budget. | -PIB log book<br>-MINEPAT<br>-DMO report |
| Result 4             | R4.1<br>3 health centres constructed  | Number of health centres<br>in Fonfuka increase from 3<br>to 6   | -DMO's report<br>-Council report<br>-Physical<br>verification           | Increase in public investment      | Allocation to Fonfuka<br>Council within the budget. | -PIB log book<br>-MINEPAT<br>-DMO report |

|   | with 20 beds<br>of laboratory<br>3 complete s<br>room equipm  | tres are equipped<br>s, 3 complete sets<br>requipments,<br>ets of delivery<br>nents,<br>ets of pharmacy | centres  | ipment3 health  | -DMO's report<br>-Council repor<br>-Physical<br>verification |  | public   |   | ion to Fonfuka<br>within the bu                     |                                | -MII                           | log book<br>NEPAT<br>IO report        |
|---|---|---|--|---|--|--|--|---|---|--------------------------------|--------------------------------|---------------------------------------|
| Specific objective 5  | To improve the quality of facilities in the health centres in the municipality                            |   | Construction of 1 toilet in each of the health centres Construction of 2water points in each of the 3 health centres Construction of residence for chief staff of Konene and buabua Health centres |   | -DMO's report -Council report -Physical verification         |  | blic Allocation to Fonfuka Council within the budget |   |   | -MII                           | log book<br>NEPAT<br>IO report |                                       |
| Result 5  | R5.1Three toilets are constructed one each Fonfuka, Konene and Buabua health centres                      |   | Increase in number of toilets in each of the health centres  |   | -DMO's report<br>-Council repor<br>-Physical<br>verification |  |  | Allocation to Fonfuka<br>Council within the budget. |   |                                | -MII                           | log book<br>NEPAT<br>IO report        |
|   | R5.2 Six water points are constructed two each Fonfuka, Konene and  |   | Increase in water points in each of the 3 health centres   |   | -DMO's report<br>-Council repor<br>-Physical<br>verification | ncil report investment investment                                      |  | Allocation to Fonfuka<br>Council within the budge   |   |                                | -MII                           | log book<br>NEPAT<br>IO report        |
|   | Buabua health centres R5.3 Two staff residences are constructed one each Konene and Buabua health centres |   | buildings in   | Increase in number of<br>buildings in Konene and<br>Buabua Health centres |  | Increase in public investment  |  | Allocation to Fonfuka<br>Council within the budget. |   |                                | -MII                           | log book<br>NEPAT<br>IO report        |
| For R1  | For R2  | For R3.1  | For R 3.2  | For R3.3  | Activities For R3.4  | For R 4.1  | For F  | R4.2  | For R 4.1   | For R 4                        | .2                             | For R 4.3                             |
| Assess<br>staffing<br>situation of<br>the health<br>centres | 2.1<br>Launch<br>tenders for<br>suppliers   | 3.1.1.<br>Mobilisation<br>of the  | 3.2.1. Mobilisation of the communities   | 3.3.1.<br>Mobilisation<br>of the<br>communities                           | 3.4.1.<br>Mobilisation<br>of the<br>communities              | 4.1.1 Request for Creation of 2 Health centres in Kimbi and Ngunakimbi | 4.2.1I<br>tender<br>suppli                           |   | 5.1.1<br>Mobilisatio<br>n of the<br>communitie<br>s | 5.2.1Mo sation of the commun s | bili                           | 5.3.1Mobilisa tion of the communities |

|                 |                    |                      |                      |                     |                     | 4.1.2<br>Mobilisation | 4.2.2 Recruit and engage | 5.1.2<br>Feasibility  | 5.2.2<br>Feasibility  | 5.3.2<br>Feasibility |
|-----------------|--------------------|----------------------|----------------------|---------------------|---------------------|-----------------------|--------------------------|-----------------------|-----------------------|----------------------|
|                 |                    |                      |                      |                     |                     | of the                | supplier                 | studies               | studies               | studies              |
|                 |                    |                      |                      |                     |                     | communities           |                          |                       |                       |                      |
|                 |                    | 3.1.2                | 3.2.2                | 3.3.2               | 3.4.2               |                       | 4.2.3Supply              | 5.1.3                 | 5.2.3                 | 5.3.3 Launch         |
|                 |                    | Feasibility          | Feasibility          | Feasibility studies | Feasibility studies |                       | of equipment             | Launch                | Launch                | tenders              |
|                 |                    | studies 3.1.3 Launch | studies 3.2.3 Launch | 3.3.3 Launch        | 3.4.3 Launch        | 4.1.3                 | 4.2.4 Receive            | tenders 5.1.4 Select  | tenders               | 5.3.4Select          |
|                 |                    | tenders              | tenders              | tenders             | tenders             | Feasibility           |                          |                       | 5.2.4Select           | and engage           |
|                 |                    | tenders              | tenders              | tenders             | tenders             | studies               | equipment                | and engage contractor | and engage contractor | contractor           |
|                 |                    | 3.1.4 Select         | 3.2.4Select          | 3.3.4Select         | 3.4.4Select         | 4.1.4 Launch          | -                        | 5.1.5                 | 5.2.5                 | 5.3.5 Follow         |
|                 |                    | and engage           | and engage           | and engage          | and engage          | tenders               |                          | Follow up             | Follow up             | up contract          |
|                 |                    | contractor           | contractor           | contractor          | contractor          |                       |                          | contract              | contract              | implementati         |
|                 |                    |                      |                      |                     |                     |                       |                          | implementa            | implementa            | on                   |
|                 |                    |                      |                      |                     |                     |                       |                          | tion                  | tion                  |                      |
|                 |                    | 3.1.5 Follow         | 3.2.5 Follow         | 3.3.5 Follow        | 3.4.5 Follow        | 4.1.5 Select          |                          | 5.1.6                 | 5.2.6                 | 5.3.6Receive         |
|                 |                    | up contract          | up contract          | up contract         | up contract         | and engage            |                          | Receive               | Receive               | works                |
|                 |                    | implementati         | implementati         | implementati        | implementati        | contractor            |                          | works                 | works                 |                      |
| <b>XX</b> 7     | 2.2 Di4            | on 3.1.6Receive      | on<br>3.2.6Receive   | on 3.3.6Receive     | on 3.4.6Receive     | 4.1.6 Follow          | -                        |                       |                       |                      |
| Write a request | 2.2 Recruit and    | works                | works                | works               | works               | up contract           |                          |                       |                       |                      |
| to the          | engage             | WOIKS                | WOIKS                | WOIKS               | WOIKS               | implementat           |                          |                       |                       |                      |
| ministr         | supplier           |                      |                      |                     |                     | ion                   |                          |                       |                       |                      |
| у               | 2                  |                      |                      |                     |                     | 4.1.7                 | -                        |                       |                       |                      |
|                 |                    |                      |                      |                     |                     | Receive               |                          |                       |                       |                      |
| Recruit         | 2.3Supply          |                      |                      |                     |                     | works                 |                          |                       |                       |                      |
| 38 staff        | of                 |                      |                      |                     |                     |                       |                          |                       |                       |                      |
|                 | equipment          |                      |                      |                     |                     |                       |                          |                       |                       |                      |
|                 | 2.4 Receive        |                      |                      |                     |                     |                       |                          |                       |                       |                      |
|                 | equipment          |                      |                      |                     |                     |                       |                          |                       |                       |                      |
| <b>ESTIMAT</b>  | ESTIMAT            | <b>ESTIMATE</b>      | <b>ESTIMATE</b>      | <b>ESTIMATE</b>     | ESTIMATE            | ESTIMAT               | ESTIMATE                 | ESTIMAT               | ESTIMAT               | <b>ESTIMATE</b>      |
| ED COST         | ED                 | D COST:              | D COST:              | D COST:             | D COST:             | <b>ED COST:</b>       | D COST:                  | ED                    | ED                    | D COST:              |
| 242,100,00      | COST:              | 45,000,000           | 9,000,000            | 12,000,000          | 50,000,000          | 100,000,000           | 75,000,000               | COST:                 | COST:                 | 10,000,000           |
| 0               | 125,000,00         |                      |                      |                     |                     |                       |                          | 10,000,000            | 6,000,000             |                      |
| Crand Tata      | 0<br>  684,100,000 | <u> </u>             |                      |                     |                     |                       |                          |                       |                       | <u> </u>             |
| Grand Tota      | 1 004,100,000      |                      |                      |                     |                     |                       |                          |                       |                       |                      |

Table 27: Logical framework Basic Education

| Strategy of the Ministry of Basic<br>Education |   | Indicator by level of strateg<br>verification<br>Increase in access and qua<br>education                |  | Assumptions Qualified teachers are recruited and school infrastructure     | Indicators of Assumptions and source of verification  Percentage increase in the number teachers recruited number of stand schools constructed  Basic education annual statistics |  |
|--|---|---|--|--|---|--|
| Level  | Formulation   | Indicators  | Source of verification                                       | improved   | Indicators  | Source of verification   |
| Vision,<br>Goal,<br>Global<br>Objective        | Improve access to quality Basic Education for primary school pupils and Mbororos of the municipality by the year 2013   | Existence of 52 well<br>constructed, adequately<br>equipped and sufficiently<br>staffed primary schools | -Reports of inspectorate of basic education -Council reports | Resources are adequately mobilised   | Resource mobilization strategy in place.  | Council reports.   |
| Specific objective 1.                          | To improve the number and quality of Teachers in Fonfuka Municipality   | Number of teachers increases from 90 to 179.  | Reports of inspectorate of basic education.                  | Availability of qualified staff that can be posted to Fonfuka Municipality | <ul> <li>Number of persons graduating from the state training schools</li> <li>Percentage increase of council budget in Public Health</li> </ul>                                  | Reports of inspectorate of basic education   |
| Result 1                                       | R1. Recruitment of 93 trained teachers; 4 in G.BPS Fonfuka,4 in GS Bahli,6 in GS Beng in Lakabum,3 in G.S Buabua, 5 in G.S Chongkang of Buabua,5 in G.S Finyangha, 2 in G.S Fonfuka, 3 in G.S Fusejuo, 5 in G.S Kichako, 4 in G.S kichimi (Fonfuka), 4 trained teachers in G.S Kichowi 2 trained teachers in G.S Kituma 3 Trained teachers in G.S Kituma 3 Trained teachers in G.S Mulung (Fonfuka) 3 trained teachers in G.S Mungong | All 52 existing primary schools are adequately staffed  | Reports of inspectorate of basic education.                  | Inspectorate submits a request to the Minister                             | Request letter  | - SDO's report MINEPAT report Reports inspectorate of basic education - Mayor's Report |

| Specific             | 3 trained teachers in G.S Ngen (Mbamlu) 3 Trained teachers in G.S Ngonavisi 2 Trained teachers in G.S Ngunabum 4 Trained teachers in G.S Ngunakimbi 5 Trained teachers in G.S Nguklu (Buabua) 4 teachers in G.S Njinijuo (Fonfuka) 2 Trained teachers in G.S Saff 4 Trained teachers in G.S Songka (Mbuk) 3 trained teachers in G.S Tonghaki (Mbuk) 3 trained teachers in G.S Yunghachum 2 trained teachers in GBNS Fonfuka 3 Trained teachers in GNS Buabua 3 Trained teachers in GNS Buabua 3 Trained teachers in GNS Ngunabum, 4 GNS Beng, 4 GNS Ngunabum, 4 GS Subum. To improve school | The number of standard  | -Reports of  | Resources are                      | Resource mobilization                    | Council          |
|----------------------|---|---|--|------------------------------------|--|------------------|
| Specific objective 2 | To improve school infrastructure in terms of quantity and quality in the municipality.  | The number of standard classrooms increases from 37 to 153 10 Administrative blocks 25 Domestic Science rooms | -Reports of inspectorate of basic education -Council reports | Resources are adequately mobilised | Resource mobilization strategy in place. | reports.         |
| Results 2            | R2.1 The number of classrooms in the following schools: 4 in GBPS Fonfuka, 6 in GS Bahli,   | Increase in number of classrooms Primary schools in Fonfuka have 116 standard classrooms constructed          | -Reports of inspectorate of basic education -Council         | Resources are adequately mobilised | Resource mobilization strategy in place. | Council reports. |

| (; () () () () () () ()       |                                    |                       |               |                       |          |
|-------------------------------|------------------------------------|-----------------------|---------------|-----------------------|----------|
| 6 in G.S Chongkang in Buabua, |                                    | reports               |               |                       |          |
| 6 in G.S Finyangha (Mbuk),    |                                    |                       |               |                       |          |
| 6 in G.S Fusejuo (Saff),      |                                    |                       |               |                       |          |
| 6 in G.S Kichako,             |                                    |                       |               |                       |          |
| 4 in G.S kichimi (Fonfuka), 6 |                                    |                       |               |                       |          |
| classrooms in G.S Kichowi     |                                    |                       |               |                       |          |
| 6 classrooms in G.S Kimbi     |                                    |                       |               |                       |          |
| 4 classrooms in G.S Kituma    |                                    |                       |               |                       |          |
| 4 classrooms in G.S Mulung    |                                    |                       |               |                       |          |
| (Fonfuka)                     |                                    |                       |               |                       |          |
| 2 classrooms in G.S Mungong   |                                    |                       |               |                       |          |
| 3 classrooms in G.S Ngen      |                                    |                       |               |                       |          |
| (Mbamlu)                      |                                    |                       |               |                       |          |
| 6 classrooms in G.S Ngonavisi |                                    |                       |               |                       |          |
| 4 classrooms in G.S Ngunabum  |                                    |                       |               |                       |          |
| 6 classrooms in G.S           |                                    |                       |               |                       |          |
| Ngunakimbi                    |                                    |                       |               |                       |          |
| 6 classrooms in G.S Nguklu    |                                    |                       |               |                       |          |
| (Buabua)                      |                                    |                       |               |                       |          |
| 4 classrooms in G.S Njinijuo  |                                    |                       |               |                       |          |
| (Fonfuka)                     |                                    |                       |               |                       |          |
| 4 classrooms in G.S Saff      |                                    |                       |               |                       |          |
| 2 classrooms in G.S Songka    |                                    |                       |               |                       |          |
| (Mbuk)                        |                                    |                       |               |                       |          |
| 4 classrooms in G.S Tonghaki  |                                    |                       |               |                       |          |
| (Mbuk)                        |                                    |                       |               |                       |          |
| 6 classrooms in G.S           |                                    |                       |               |                       |          |
| Yunghachum (Sawi)             |                                    |                       |               |                       |          |
| 4 classrooms in GBNS Fonfuka  |                                    |                       |               |                       |          |
| 4 classrooms in GNS Buabua    |                                    |                       |               |                       |          |
| 4 classrooms in GNS Kimbi     |                                    |                       |               |                       |          |
| 4 classrooms in GS Subum      |                                    |                       |               |                       |          |
| R 2.2 Administration block in | Increase in number of              | -Reports of           | Resources are | Resource mobilization | Council  |
|                               |                                    |                       |               | strategy in place.    | reports. |
| GBPS Fonfuka, GS Bahli, GS    | buildings Administrative blocks in | inspectorate of basic | adequately    | briategy in place.    | reports. |
| Beng in Lakabum, G.S          |                                    |                       | mobilised     |                       |          |
| Buabua, G.S Chongkang in      | schools                            | education             |               |                       |          |

| Buabua, G.S Finyangha           |                            | -Council        |               |                       |          |
|---------------------------------|----------------------------|-----------------|---------------|-----------------------|----------|
| (Mbuk), G.S Fonfuka, G.S        |                            | reports         |               |                       |          |
| Fusejuo (Saff), G.S Kichako,    |                            | reports         |               |                       |          |
| G.S kichimi (Fonfuka), GS       |                            |                 |               |                       |          |
| Subum                           |                            |                 |               |                       |          |
| R2.3. A domestic science room   | Increase in number of      | -Reports of     | Resources are | Resource mobilization | Council  |
| is constructed in the following | buildings in schools       | inspectorate of | adequately    | strategy in place.    | reports. |
| schools: GS Bahli, G.S          | Twenty six (26) Domestic   | basic           | mobilised     | strategy in prace.    | reports. |
| Chongkang GS Beng, G.S          | Science rooms in schools   | education       | inoomsed      |                       |          |
| Finyangha (Mbuk), G.S           | Science rooms in schools   | -Council        |               |                       |          |
| Fonfuka, G.S Fusejuo (Saff),    |                            | reports         |               |                       |          |
| G.S Kichako, G.S kichimi        |                            | reports         |               |                       |          |
| (Fonfuka), G.S Kichowi, G.S     |                            |                 |               |                       |          |
| Kimbi ,G.S Kituma ,G.S          |                            |                 |               |                       |          |
| Mulung, G.S Mungong, G.S        |                            |                 |               |                       |          |
| Ngen (Mbamlu)                   |                            |                 |               |                       |          |
| G.S Ngonavisi, G.S Ngunabum     |                            |                 |               |                       |          |
| ,G.S Ngunakimbi, G.S Nguklu     |                            |                 |               |                       |          |
| (Buabua) ,G.S Njinijuo          |                            |                 |               |                       |          |
| (Fonfuka), G.S Tonghaki         |                            |                 |               |                       |          |
| (Mbuk) ,G.S Yunghachum          |                            |                 |               |                       |          |
| (Sawi), GBNS Fonfuka,GNS        |                            |                 |               |                       |          |
| Kimbi, GS Subum                 |                            |                 |               |                       |          |
| R2.4 A library room and a store | Number of school libraries | -Reports of     | Resources are | Resource mobilization | Council  |
| room are constructed in the     | and store rooms            | inspectorate of | adequately    | strategy in place.    | reports. |
| following: GS Bahli, G.S        | and store rooms            | basic           | mobilised     |                       | 1        |
| Chongkang GS Beng, G.S          |                            | education       | moomsea       |                       |          |
| Finyangha (Mbuk), G.S           |                            | -Council        |               |                       |          |
| Fonfuka, G.S Fusejuo (Saff),    |                            | reports         |               |                       |          |
| G.S Kichako, G.S kichimi        |                            | - F             |               |                       |          |
| (Fonfuka), G.S Kichowi, G.S     |                            |                 |               |                       |          |
| Kimbi ,G.S Kituma ,G.S          |                            |                 |               |                       |          |
| Mulung, G.S Mungong, G.S        |                            |                 |               |                       |          |
| Ngen (Mbamlu)                   |                            |                 |               |                       |          |
| G.S Ngonavisi , G.S Ngunabum    |                            |                 |               |                       |          |
| ,G.S Ngunakimbi, G.S Nguklu     |                            |                 |               |                       |          |

|                            | (Buabua) ,G.S Njinijuo<br>(Fonfuka), G.S Tonghaki<br>(Mbuk) ,G.S Yunghachum<br>(Sawi), GBNS Fonfuka,GNS<br>Kimbi, GS Subum<br>R2.5 inspectorate of basic<br>education is constructed and<br>equipped   | Increase in infrastructure. Inspectorate of basic education Bum   | -Reports of inspectorate of basic education -Council                 | Resources are adequately mobilised | Resource mobilization strategy in place. | Council reports. |
|----------------------------|--|---|--|------------------------------------|--|------------------|
| Specific<br>Objective<br>3 | To provide equipment and materials to schools in the municipality  | The number of benches increases from 1028 to 4035 The number of teachers tables increases from 40 to 205 The number of teachers chairs increases from 45 to 209 The number of infant tables and stools increases from 0 to 200 stools and 40 tables | reports -Reports of inspectorate of basic education -Council reports | Resources are adequately mobilised | Resource mobilization strategy in place. | Council reports. |
| Results 3                  | R 3.1 3007 Benches are supplied to the following schools :30 GBPS Fonfuka, 90 in GS Bahli,130 in Beng all of Lakabum,120 in G.S Chongkang 137 in G.S Finyangha (Mbuk),50 in G.S Fonfuka,110 in G.S Fusejuo (Saff),140 in G.S Kichako,120 in G.S kichimi (Fonfuka), 120 benches in G.S Kichowi 110 benches in G.S Kituma, 82 benches in G.S Mulung 50 benches in G.S Mulung 50 benches in G.S Mungong, 75 benches in G.S Ngen | Increase in number of benches in schools school   | -Reports of inspectorate of basic education -Council reports         | Resources are adequately mobilised | Resource mobilization strategy in place. | Council reports. |

| tables, 10 chairs (Mbuk),5 tables, tables, 7 in in G. 7 tables, 9 chairs Kichako,7 tables kichimi (Fonfuka 5 tables, 9 chair Kichowi 5 tables, 8 chair | G.S Nguklu G.S Njinijuo G.S Saff, G.S Songka G.S Tonghaki G.S Sawi), S Subum  Increase in number of tachairs in schools school chairs in schools school g,G.S Buabua,7 G.S Chongkang,7 in G.S Finyangha in G.S Fonfuka, 7 S Fusejuo (Saff), in G.S 10 chairs , G.S 1), 10 chairs s in G.S | inspectorate of | Resources are adequately mobilised | Resource mobilization strategy in place. | Council reports. |
|--|---|-----------------|------------------------------------|--|------------------|
|--|---|-----------------|------------------------------------|--|------------------|

| 5 tables, 9 chairs in G.S Ngen (Mbamlu) 5 tables, 8 chairs in G.S Ngonavisi 5 tables, 8 chairs in G.S Ngunabum 6 tables, 10 chairs in G.S Ngunakimbi 7 tables, 10 chairs 7 tables, 8 chairs in G.S Njinijuo 6 tables, 9 chairs in G.S Saff 8 chairs in G.S Songka (Mbuk) 5 tables, 8 chairs in G.S Tonghaki (Mbuk) 9 chairs in G.S Yunghachum (Sawi) 4 chairs, 2 tables in GBNS Fonfuka 7 chairs, 6 tables in GS Subum R3.3 Infant stools(600) and tables(120) are supplied in the following schools: 100 stools and 20 tables GNS Buabua 100 stools and 20 tables GNS Kimbi 100 stools and 20 tables GNS Beng 100 stools and 20 tables GNS Ngunabum 100 stools and 20 tables GNS Ngunabum 100 stools and 20 tables GNS Saff 100 stools and 20 tables GNS Saff | Increase in number of infant tables and chairs in schools school  Number of computers in GS | -Reports of inspectorate of basic education -Council reports | Resources are adequately mobilised  Resources are | strategy in place.  Resource mobilization | Council reports. |
|--|---|--|---|---|------------------|
| 10computers are supplied in GS Fonfuka   | *   | inspectorate of basic  | adequately<br>mobilised                           | strategy in place.                        | reports.         |

|                            | R3.5 Basic text books in Maths, English, French are supplied in school libraries in the following: GS Bahli, G.S Chongkang GS Beng, G.S Finyangha (Mbuk), G.S Fonfuka, G.S Fusejuo (Saff), G.S Kichako, G.S kichimi (Fonfuka), G.S Kichowi, G.S Kimbi ,G.S Kituma ,G.S Mulung , G.S Mungong, G.S Ngen (Mbamlu) G.S Ngonavisi , G.S Ngunabum ,G.S Ngunakimbi, G.S Ngunakim (Buabua) ,G.S Njinijuo (Fonfuka), G.S Tonghaki (Mbuk) ,G.S Yunghachum (Sawi), GBNS Fonfuka,GNS Kimbi, GS Subum | Increase in basic text books in schools  | education -Council reports -Reports of inspectorate of basic education -Council reports | Resources are adequately mobilised | Resource mobilization strategy in place. | Council reports. |
|----------------------------|--|--|---|------------------------------------|--|------------------|
| Specific<br>Objective<br>4 | To improve the quantity and quality of facilities in the primary schools   | The number of standard toilets increases from 2 to 21 The number of water points ( Stand Taps) increase from 4to 110 24 Play grounds Electricity in 57 primary schools | -Reports of inspectorate of basic education -Council reports                            | Resources are adequately mobilised | Resource mobilization strategy in place. | Council reports. |
| Results 4                  | R4.1 VIP Latrine are constructed<br>in the following schools: GBPS<br>Fonfuka, GS Bahli, GS Beng, 1 in<br>G.S Buabua,<br>G.S Chongkang, G.S Finyangha  | 22 toilets in primary schools<br>by 2015   | -Reports of<br>inspectorate of<br>basic<br>education                                    | Resources are adequately mobilised | Resource mobilization strategy in place. | Council reports. |

| (Mhula) C C Fusaina (Caff) CC                    |                           | C:1             |               |                       |          |
|--|---------------------------|-----------------|---------------|-----------------------|----------|
| (Mbuk), G.S Fusejuo (Saff), GS                   |                           | -Council        |               |                       |          |
| Sonka, G.S Kichako, 1 VIP latrine in G.S Kichowi |                           | reports         |               |                       |          |
| 1 VIP latrine in G.S Kimbi                       |                           |                 |               |                       |          |
| 1 VIP latrine in G.S Kituma                      |                           |                 |               |                       |          |
| 1 VIP latrine in G.S Mulung                      |                           |                 |               |                       |          |
| (Fonfuka)  |                           |                 |               |                       |          |
| 1 VIP latrine in G.S Ngonavisi                   |                           |                 |               |                       |          |
| 1 VIP latrine in G.S Ngunabum                    |                           |                 |               |                       |          |
| 1 VIP latrine in G.S (Vgunabum)                  |                           |                 |               |                       |          |
| Ngunakimbi                                       |                           |                 |               |                       |          |
| 1 VIP latrine in G.S Nguklu                      |                           |                 |               |                       |          |
| (Buabua)   |                           |                 |               |                       |          |
| 1 VIP latrine in G.S Tonghaki                    |                           |                 |               |                       |          |
| (Mbuk)   |                           |                 |               |                       |          |
| 1 VIP latrine in G.S                             |                           |                 |               |                       |          |
| Yunghachum (Sawi)                                |                           |                 |               |                       |          |
| 1 VIP latrine in GBNS Fonfuka                    |                           |                 |               |                       |          |
| 1 VIP latrine in GNS Buabua                      |                           |                 |               |                       |          |
| 1 VIP latrine in GNS Kimbi                       |                           |                 |               |                       |          |
| 1 VIP latrine in GS Subum                        |                           |                 |               |                       |          |
| R4.2 Water and stand taps are                    | 112 Stand taps in primary | -Reports of     | Resources are | Resource mobilization | Council  |
| implanted in the following                       | schools by 2015           | inspectorate of | adequately    | strategy in place.    | reports. |
| schools:; 2 in Fonfuka, 2 in                     | Schools by 2013           | basic           | mobilised     | strategy in place.    | reports. |
| *  |                           | education       | modifised     |                       |          |
| Bahli, 2 in Beng, 2 in G.S.                      |                           | -Council        |               |                       |          |
| Buabua, 2 in G.S Chongkang in                    |                           |                 |               |                       |          |
| Buabua,2 in G.S Fonfuka,2 in                     |                           | reports         |               |                       |          |
| G.S Fusejuo (Saff),2 in G.S                      |                           |                 |               |                       |          |
| Kichako,2 in G.S kichimi                         |                           |                 |               |                       |          |
| (Fonfuka), 2 stand taps in G.S                   |                           |                 |               |                       |          |
| Kichowi  |                           |                 |               |                       |          |
| 2 stand taps in G.S Kimbi                        |                           |                 |               |                       |          |
| 2 stand taps in G.S Kituma                       |                           |                 |               |                       |          |
| 2 stand taps in G.S Mulung                       |                           |                 |               |                       |          |
| (Fonfuka)  |                           |                 |               |                       |          |
| 2 stand taps in G.S Mungong                      |                           |                 |               |                       |          |
| 2 stand taps in G.S Ngen                         |                           |                 |               |                       |          |

| (Mbamlu) 2 stand taps in G.S Ngonavisi 2 stand taps in G.S Ngunabum 2 stand taps in G.S Ngunakimbi 2 stand taps in G.S Nguklu (Buabua) 2 stand taps in G.S Njinijuo (Fonfuka) 2 stand taps in G.S Tonghaki (Mbuk) 2 stand taps in G.S Yunghachum (Sawi) 2 stand taps in GBNS Fonfuka 2 stand taps in GNS Buabua 2 stand taps in GNS Kimbi 2 stand taps in GS Subum | 25 playarayada in cabas la ba     | Domonto of   | Paganaga and                       | Dagayraa mabilization                    | Council          |
|--|-----------------------------------|--|------------------------------------|--|------------------|
| 2 stand taps in GBNS Fonfuka<br>2 stand taps in GNS Buabua<br>2 stand taps in GNS Kimbi  | 25 playgrounds in schools by 2020 | -Reports of inspectorate of basic education -Council reports | Resources are adequately mobilised | Resource mobilization strategy in place. | Council reports. |
| -Rehabilitation of play ground in G.S Mungong -Expansion of play ground in G.S Ngen (Mbamlu) G.S Ngonavisi   |                                   |  |                                    |  |                  |

|   | Nguna<br>Reloc<br>G.S N<br>Rehab<br>G.S N<br>A play<br>(Mbul<br>A play<br>Yungl<br>A play<br>Fonfu<br>Const<br>in GN<br>Const<br>in GS | ation of plagunakimboilitation of guklu (Bubilitation of ginijuo (Foy ground in k)  y ground in hachum (Soy gr | ay ground i f play grou abua) f play grou onfuka) n G.S Tong awi) n GBNS a play grou a play grou | und in ghaki und                                   | Electricity in | the 57 priv  | nary   | -Reports of                      | Resour  | ces are                                      | Resource   | mobiliza                                 | ation Cou                               | ncil                                    |
|---|--|--|--|--|----------------|--|--|----------------------------------|---|--|--|--|---|---|
|   |  | mary scho  |  |  | schools in the |  | lity   | inspectorate de basic education  |   | tely   | strategy in  | place.                                   | repo                                    | orts.                                   |
|   |  |  |  |  |                |  |  | -Council reports                 |   |  |  |  |   |   |
|   | 1  | ı  | ı  | ı  |                | ı  | Activit  |                                  |   | 1  | 1  | 1  |   |   |
| For   | For  | For  | For  | For  | For            | For  | For R3   |                                  | For <b>R3.4</b>   | For  | For  | For                                      | For                                     | For                                     |
| <b>R1</b>                                   | R2.1   | R2.2   | R2.3   | R2.4   | R2.5           | R3.1   | 3.2.1La  | <b>R3.3</b><br>u 3.3.1La         |   | <b>R3.5</b> 3.5.1La                          | R4.1   | R4.2                                     | R4.3                                    | R4.4                                    |
| Assess staffin g situati on of the primar y | 2.1.1.<br>Mobilis<br>ation of<br>the<br>commun<br>ities  | 2.2.1.<br>Mobilis<br>ation of<br>the<br>commun<br>ities  | 2.3.1. Mobilis ation of the commun ities   | 2.4.1.<br>Mobili<br>ation of<br>the<br>communities | ation of the   | 3.1.1La<br>unch<br>tenders<br>for<br>supply<br>of<br>Benches | nch<br>tenders<br>for<br>supply of<br>Teacher<br>Tables<br>and<br>Chairs | unch<br>tenders<br>for<br>supply | 3.4.1Lau<br>nch<br>tenders<br>for<br>supply of<br>computer<br>s | unch<br>tenders<br>for<br>supply<br>of books | 4.1.1<br>Mobilis<br>ation of<br>the<br>commun<br>ities | 4.2.1. Mobilis ation of the commun ities | 4.3.1. Mobilis ation of the communities | 4.4.1. Mobilis ation of the communities |

| school<br>s   |  |  |   |   |   |  |  |                                     |  |                                     |  |  |   |  |
|---|--|--|---|---|---|--|--|-------------------------------------|--|-------------------------------------|--|--|---|--|
|   | 2.1.2Fea sibility studies  | 2.2.2Fea sibility studies  | 2.3.2Fea sibility studies   | 2.4.2Fea sibility studies   | 2.5.2Fea sibility studies   | 3.1.2Re<br>cruit and<br>engage<br>supplier | 3.2.2Recr<br>uit and<br>engage<br>supplier | 3.3.2Re cruit and engage supplier   | 3.4.2Recr<br>uit and<br>engage<br>supplier | 3.5.2Re cruit and engage supplier   | 4.1.2Fea sibility studies  | 4.2.2Fea sibility studies  | 4.3.2Fea sibility studies   | 4.4.2Fe asibilit y studies   |
|   | 2.1.3La<br>unch<br>tenders<br>for<br>construc<br>tion and<br>rehabilit<br>ation of<br>classroo<br>ms | 2.2.3La<br>unch<br>tenders<br>for<br>construc<br>tion of<br>Adminis<br>trative<br>Blocks | 2.3.3La<br>unch<br>tenders<br>for<br>construc<br>tion<br>Domesti<br>c<br>Science<br>rooms | 2.4.3La<br>unch<br>tenders<br>for<br>construc<br>tion<br>Domesti<br>c<br>Science<br>rooms | 2.5.3La<br>unch<br>tenders<br>for<br>construc<br>tion<br>Domesti<br>c<br>Science<br>rooms | 3.1.3Su<br>pply of<br>equipme<br>nt        | 3.2.3Sup<br>ply of<br>equipme<br>nt        | 3.3.3Su<br>pply of<br>equipme<br>nt | 3.4.3Sup<br>ply of<br>equipme<br>nt        | 3.5.3Su<br>pply of<br>equipme<br>nt | 4.1.3La<br>unch<br>tenders<br>for<br>construc<br>tion VIP<br>Toilets | 4.2.3La<br>unch<br>tenders<br>for<br>construc<br>tion<br>Stand<br>Taps | 4.3.3La<br>unch<br>tenders<br>for<br>construc<br>tion<br>Play<br>ground | 4.4.3La<br>unch<br>tenders<br>for<br>Extensi<br>on of<br>electric<br>ity to<br>schools |
| 1.2<br>Write<br>a<br>reques<br>t to the<br>minist<br>ry | 2.1.4Sel ect and engage contract or  | 2.2.4Sel ect and engage contract or  | 2.3.4Sel ect and engage contract or   | 2.4.4Sel ect and engage contract or   | 2.5.4Sel ect and engage contract or   | 3.1.4Re ceive equipme nt                   | 3.2.4Rec eive equipme nt                   | 3.3.4Re ceive equipme nt            | 3.4.4Rec eive equipme nt                   | 3.5.4Re ceive equipme nt            | 4.1.4Sel ect and engage contract or                                  | 4.2.4Sel ect and engage contract or                                    | 4.3.4Sel ect and engage contract or                                     | 4.4.4Se lect and engage contrac tor  |
| 1.3   | 2.1.5. Follow up contract impleme ntation  | 2.2.5. Follow up contract impleme ntation  | 2.3.5. Follow up contract impleme ntation   | 2.4.5. Follow up contract impleme ntation   | 2.5.5. Follow up contract impleme ntation   |  |  |                                     |  |                                     | 4.1.5. Follow up contract impleme ntation                            | 4.2.5<br>Follow<br>up<br>contract<br>impleme<br>ntation<br>4.2.6Re     | 4.3.5<br>Follow<br>up<br>contract<br>impleme<br>ntation<br>4.3.6Re      | .4.4.5<br>Follow<br>up<br>contrac<br>t<br>implem<br>entatio<br>n<br>4.4.6Re            |
|   | ceive  | ceive  | ceive   | ceive   | ceive   |  |  |                                     |  |                                     | ceive  | 4.2.6Re<br>ceive   | ceive   | ceive  |

|                 | works          | works    | works         | works    | works |               |                |                |                |               | works         | works          | works         | works             |
|-----------------|----------------|----------|---------------|----------|-------|---------------|----------------|----------------|----------------|---------------|---------------|----------------|---------------|-------------------|
| ESTI            |                |          |               |          |       |               |                |                |                |               |               |                |               |                   |
| MAT             |                |          |               |          |       |               |                |                |                |               |               |                |               | ECOL              |
| ED<br>COST      | ESTIM<br>ATED  | ATED     | ESTIM<br>ATED | ATED     | ATED  | ESTIM<br>ATED | ESTIM<br>ATED  | ESTIM<br>ATED  | ESTIM<br>ATED  | ESTIM<br>ATED | ESTIM<br>ATED | ESTIM<br>ATED  | ESTIM<br>ATED | ESTI<br>MATE<br>D |
| 400,50<br>0,000 | COST: 928,000, | 110,000, | 260,000,      | 260,000, |       | 51,966,0      | COST: 2,370,00 | COST: 1,200,00 | COST: 2,500,00 | 25,000,0      | 73,500,0      | COST: 11,000,0 | 12,000,0      | :                 |
| for 3<br>years  | 000            | 000      | 000           | 000      | 00    | 00            | 0              | 0              | 0              | 00            | 00            | 00             | 00            | 28,500,<br>000    |
|                 |                |          |               |          |       |               |                |                |                |               |               |                |               |                   |

Grand Total: 2,256,536,000

Table 28:Logical framework Secondary Education

|   | the Ministry of Education  | Indicator by level of strategy verification   |  | Assumptions Qualified   | Indicators of Assum<br>source of verifi  | cation   |  |
|---|--|---|--|---|--|--|--|
|   |  | Increase in access and quality of Sec   | teachers are recruited and school infrastructure                           | Percentage increase in the number of teachers recruited number of standard schools constructed  Secondary education annual statistics |  |  |  |
| Level                                   | Formulation  | Indicators  | Source of verification   | improved  | Indicators   | Source of verification   |  |
| Vision,<br>Goal,<br>Global<br>Objective | Improve access to quality Secondary Education for students and Mbororos of the municipality by the year 2015   | Existence of 5 well constructed, adequately equipped and sufficiently staffed secondary schools (technical and general education) | -Reports of<br>Delegation of<br>secondary<br>education<br>-Council reports | Resources are<br>adequately<br>mobilised  | Resource mobilization strategy in place.   | Council reports.   |  |
| Specific objective 1.                   | To improve the number and quality of Teachers in Fonfuka Municipality  | Number of teachers increases by 65teachers and 4 support staff  | -Reports of Delegation of secondary education -Council reports.            | Availability of qualified staff that can be posted to Fonfuka Municipality  | <ul> <li>Number of persons<br/>graduating from the<br/>state training schools</li> <li>Percentage increase<br/>of council budget in<br/>Education</li> </ul> | -Reports of<br>Delegation of<br>secondary<br>education                                     |  |
| Result 1                                | R1. 65 trained teachers and 4 support staff are recruited in the following schools: -32 trained staff and 4 support staff (1 secretary, 3 watchmen) G.H.S Fonfuka - 9 trained staff G.T.C Fonfuka - 13 trained teachers G.T.C Kimbi, -7 trained teachers G.S.S Konene -4 trained teachers G.S.S Buabua | -Increase in number of teachers -All 5 existing secondary schools are adequately staffed.   | -Reports of Delegation of secondary education -Council reports             | Inspectorate submits a request to the Minister  | Request letter   | - SDO's report MINEPAT reportReports of Delegation of secondary education - Mayor's Report |  |
| Specific                                | To improve school  | The number of standard classrooms   | -Reports of  | Inspectorate  | Request letter   | - SDO's  |  |

| objective 2 | infrastructure in terms of quantity and quality in the municipality.   | administrative blocks,Library, Infimary and specialized rooms increases by: 4 classrooms G.T.C Fonfuka 6 classrooms G.T.C Kimbi 3 classrooms G.S.S Konene 2 specialised rooms G.T.C Kimbi  Rehabilitated PTA / community constructed classrooms GSS Chonkang Buabua PTA / community constructed classrooms G.T.C Kimbi Administrative Block 1G.S.S Konene 1G.T.C Fonfuka Library GSS Chonkang Buabua G.S.S Konene G.T.C Kimbi G.T.C Fonfuka GHS Fonfuka Infirmary GHS Fonfuka | Delegation of secondary education -Council reports                            | submits a request to the Minister              |                | report MINEPAT reportReports of Delegation of secondary education - Mayor's Report         |
|-------------|--|---|---|--|----------------|--|
| Results 2   | R2.1 Standard classrooms are constructed in the following schools: 4 classrooms G.T.C Fonfuka 6 classrooms G.T.C Kimbi 3 classrooms G.S.S Konene 2 specialised rooms G.T.C Kimbi | -Increase in number of school infrastructure -the 5 Secondary schools in Fonfuka have standard classrooms   | -Reports of<br>Delegation of<br>secondary<br>education<br>-Council<br>reports | Inspectorate submits a request to the Minister | Request letter | - SDO's report MINEPAT reportReports of Delegation of secondary education - Mayor's Report |
|             | R 2.2 Two Administrative blocks are constructed in: G.S.S Konene G.T.C Fonfuka   | Increase in number of Administration blocks   | -Reports of<br>Delegation of<br>secondary<br>education                        | Inspectorate submits a request to the Minister | Request letter | - SDO's report MINEPAT report.   |

|             |                           |   | -Council      |                   |                | -Reports of   |
|-------------|---------------------------|---|---------------|-------------------|----------------|---------------|
|             |                           |   |               |                   |                |               |
|             |                           |   | reports.      |                   |                | Delegation of |
|             |                           |   |               |                   |                | secondary     |
|             |                           |   |               |                   |                | education     |
|             |                           |   |               |                   |                | - Mayor's     |
|             |                           |   |               |                   |                | Report        |
|             | R2.3.                     | Increase in number of classrooms in     | -Reports of   | Inspectorate      | Request letter | - SDO's       |
|             | PTA / community           | schools                                 | Delegation of | submits a request |                | report.       |
|             | constructed building      |   | secondary     | to the Minister   |                | - MINEPAT     |
|             | Rehabilitated in: GSS     |   | education     |                   |                | report.       |
|             | Chonkang Buabua           |   | -Council      |                   |                | -Reports of   |
|             | G.T.C Kimbi               |   | reports       |                   |                | Delegation of |
|             |                           |   | Геропа        |                   |                | secondary     |
|             |                           |   |               |                   |                | education     |
|             |                           |   |               |                   |                | - Mayor's     |
|             |                           |   |               |                   |                | Report        |
|             | R2.4 Library constructed  | 5 libraries in secondary schools in the | -Reports of   | Inspectorate      | Request letter | - SDO's       |
|             | in:                       | municipality                            | Delegation of | submits a request | 1              | report.       |
|             | GSS Chonkang Buabua       | 1 3                                     | secondary     | to the Minister   |                | - MÎNEPAT     |
|             | G.S.S Konene              |   | education     | to the Minister   |                | report.       |
|             | G.T.C Kimbi               |   | -Council      |                   |                | -Reports of   |
|             | G.T.C Fonfuka             |   |               |                   |                | Delegation of |
|             | GHS Fonfuka               |   | reports       |                   |                | secondary     |
|             |                           |   |               |                   |                | education     |
|             |                           |   |               |                   |                | - Mayor's     |
|             |                           |   |               |                   |                | Report        |
|             | R2.5                      | 5 infirmaries in secondary schools in   | -Reports of   | Inspectorate      | Request letter | - SDO's       |
|             | Infirmary constructed in: | Fonfuka                                 | Delegation of | submits a request | Request letter | report.       |
|             | GSS Chonkang Buabua       | Tomuna                                  | secondary     | to the Minister   |                | - MINEPAT     |
|             | G.S.S Konene              |   | education     | to the Minister   |                | report.       |
|             | G.T.C Kimbi               |   | -Council      |                   |                | -Reports of   |
|             | G.T.C Fonfuka             |   |               |                   |                | Delegation of |
|             | GHS Fonfuka               |   | reports       |                   |                | secondary     |
|             |                           |   |               |                   |                | education     |
|             |                           |   |               |                   |                | - Mayor's     |
|             |                           |   |               |                   |                | Report        |
| Specific    | To provide equipment      | The number of benches, chairs,          | -Reports of   | Inspectorate      | Request letter | - SDO's       |
|             |                           |   | -             | -                 | Request letter |               |
| Objective 3 | and materials to          | tables and workshop benches             | Delegation of | submits a request |                | report.       |

|           | secondary schools in the municipality   | increases by 20 benches, 10 chairs and 7 tables G.T.C Fonfuka 30 benches, 8 chairs and 8 tables GSS Chonkang Buabua of 20 benches, 10 chairs, 10 tables and 11 workshop benches G.T.C Kimbi, 30 benches, 8 chairs and 8 tables GSS Konene Office automation equipment is in place (Photocopier, Duplicator, Printers, Computers and accessories | secondary<br>education<br>-Council<br>reports                                 | to the Minister                                |                | - MINEPAT reportReports of Delegation of secondary education - Mayor's Report              |
|-----------|---|---|---|--|----------------|--|
| Results 3 | R 3.1 100 Benches, 36 chairs, 33 Tables, 11 workshop benches are supplied: 20 benches, 10 chairs and 7 tables G.T.C Fonfuka Supply 30 benches, 8 chairs and 8 tables GSS Chonkang Buabua Supply of 20 benches, 10 chairs, 10 tables and 11 workshop benches G.T.C Kimbi, Supply 30 benches, 8 chairs and 8 tables GSS Konene Office automation equipment is in place (Photocopier, Duplicator, Printers, Computers and assessories GHS Fonfuka, GTC Fonfuka, GSS Chonkang Buabua, G.T.C Kimbi, GSS Konene | Increase in school equipment  | -Reports of<br>Delegation of<br>secondary<br>education<br>-Council<br>reports | Inspectorate submits a request to the Minister | Request letter | - SDO's report MINEPAT reportReports of Delegation of secondary education - Mayor's Report |

|                         | R3.2 Office automation equipment is supplied (Photocopier, Duplicator, Printers, Computers and assessories GHS Fonfuka, GTC Fonfuka, GSS Chonkang Buabua, G.T.C Kimbi, GSS Konene | 5 sets of Office automation equipment supplied and is being used  | -Reports of Delegation of secondary education -Council reports                | Inspectorate submits a request to the Minister | Request letter | - SDO's report MINEPAT reportReports of Delegation of secondary education - Mayor's Report |
|-------------------------|---|---|---|--|----------------|--|
| Specific<br>Objective 4 | To improve the quantity and quality of facilities in the primary schools  | The number of standard toilets increases by 4 The number of water points ( Stand Taps) increase 5 4 Play grounds Electricity in 5 secondary schools | -Reports of<br>Delegation of<br>secondary<br>education<br>-Council<br>reports | Inspectorate submits a request to the Minister | Request letter | - SDO's report MINEPAT reportReports of Delegation of secondary education - Mayor's Report |
| Results 4               | R4.1 VIP Latrine Constructedin GTC Fonfuka GTC Kimbi GSS Chonkang Buabua GSS Konene   | 4 VIP toilets in Secondary schools  | -Reports of<br>Delegation of<br>secondary<br>education<br>-Council<br>reports | Inspectorate submits a request to the Minister | Request letter | - SDO's report MINEPAT reportReports of Delegation of secondary education - Mayor's Report |
|                         | R4.2 Water and stand taps<br>extended to: 2 stand taps<br>GHS Fonfuka<br>1 Stand tap GTC Kimbi<br>1 Stand Tap GSS<br>Chonkang Buabua<br>1 Stand tap GSS Konene                    | Increase in stand taps by 5 in secondary schools  | -Reports of<br>Delegation of<br>secondary<br>education<br>-Council<br>reports | Inspectorate submits a request to the Minister | Request letter | - SDO's report MINEPAT reportReports of Delegation of secondary education                  |

|  | and or rehable following sets schools: GS. Buabua G.S.S Koner G.T.C Kimb                   | 4 Playgrounds Constructed and or rehabilitated in the following secondary schools: GSS Chonkang Buabua G.S.S Konene G.T.C Kimbi G.T.C Fonfuka |  | aygrounds in                      | Delegation of secondary education -Council reports                         |  | Inspectorate submits a request to the Minister |                            | Request lette                                   | <ul> <li>Mayor's Report</li> <li>SDO's report.</li> <li>MINEPAT report.</li> <li>Reports of Delegation of secondary education</li> <li>Mayor's Report</li> </ul> |  |  |
|--|--|---|--|-----------------------------------|--|--|--|----------------------------|---|--|--|--|
|  | R4.4 Electri<br>to<br>GSS Chonka<br>G.S.S Koner<br>G.T.C Kimb<br>G.T.C Fonfu<br>GHS Fonful | ne<br>vi<br>uka   |  |                                   | -Reports of<br>Delegation<br>secondary<br>education<br>-Council<br>reports |  |  | a request                  | Request letter                                  |  | - SDO's report MINEPAT reportReports of Delegation of secondary education - Mayor's Report |  |
| For R1   | For R2.1   | For R2.2  | For R2.3                               | For R2.4                          | For R2.5   | vities<br>For R3.1                         | Fo   | r R3.2                     | For <b>R4.1</b>                                 | For <b>R4.2</b>  | For R4.3   | For R4.4                               |
| 1. 1Assess staffing situation of the secondary schools | 2.1.1. Mobilisatio n of the communitie s   | 2.2.1.<br>Mobilisatio<br>n of the   | 2.3.1. Mobilisation of the communities | 2.3.1.<br>Mobilisat<br>ion of the | 2.3.1. Mobilisatio n of the communitie s                                   | 3.1.1Launc h tenders for supply of Benches | 3.2.1<br>tende<br>supp<br>offic<br>autor       | Launch<br>ers for<br>ly of | 4.1.1<br>Mobilisat<br>ion of the<br>communities | 4.2.1.<br>Mobilisat<br>ion of the  | 4.3.1. Mobilisati on of the communiti es   | 4.4.1. Mobilisation of the communities |
| SCHOOLS  | 2.1.2Feasibi<br>lity studies   | 2.2.2Feasib ility studies   | 2.3.2Feasib<br>ility<br>studies        | 2.3.2Feas ibility studies         | 2.3.2Feasibi<br>lity studies   | 3.1.2Recru<br>it and<br>engage<br>supplier |  | Recruit<br>engage<br>lier  | 4.1.2Feas ibility studies                       | 4.2.2Feas ibility studies  | 4.3.2Feasi<br>bility<br>studies  | 4.4.2Feasibil ity studies              |

|  | 2.1.3Launc h tenders for constructio n of 13classroo ms and 2 specialised rooms | 2.2.3Launc<br>h tenders<br>for<br>constructio<br>n of<br>Administrat<br>ive Blocks | 2.3.3Launc<br>h tenders<br>for<br>rehabilitati<br>on of 2<br>blocks | 2.3.3Laun<br>ch<br>tenders<br>for<br>constructi<br>on of 5<br>Libraries | 2.3.3Launch<br>tenders for<br>construction<br>of 1<br>infirmary<br>block at<br>GHS<br>Fonfuka | 3.1.3Suppl<br>y of 100<br>benches,<br>36 chiars,<br>33 table<br>and 11<br>workshop<br>benches | 3.2.3Supply of 5 sets of equipment | ch tenders<br>for                         | 4.2.3Laun ch tenders for constructi on of 5 Stand Taps  |  | 4.4.3Launch<br>tenders for<br>Extension of<br>electricity to<br>5 secondary<br>schools |
|--|---|--|---|---|---|---|------------------------------------|---|---|--|--|
| Write a request to the ministry                                  | 2.1.4Select<br>and engage<br>contractor   | 2.2.4Select<br>and engage<br>contractor  | 2.3.4Select<br>and engage<br>contractor                             | 2.3.4Sele ct and engage contractor                                      | 2.3.4Select<br>and engage<br>contractor   | 2.1.45  |                                    | 4.1.4Sele ct and engage contractor        | 4.2.4Sele ct and engage contractor                      | 4.3.4Selec<br>t and<br>engage<br>contractor          | 4.4.4Select<br>and engage<br>contractor  |
| Recruit<br>65qualifie<br>d teachers<br>and 4<br>support<br>staff | 2.1.5.<br>Follow up<br>contract<br>implementa<br>tion                           | 2.2.5.<br>Follow up<br>contract<br>implementa<br>tion                              | 2.3.5.<br>Follow up<br>contract<br>implement<br>ation               | 2.3.5. Follow up contract implemen tation                               | 2.3.5.<br>Follow up<br>contract<br>implementat<br>ion   | 3.1.4Recei<br>ve<br>equipment   | 3.2.4Receiv<br>e equipment         | 4.1.5. Follow up contract implemen tation | 4.2.5<br>Follow<br>up<br>contract<br>implemen<br>tation | 4.3.5<br>Follow up<br>contract<br>implement<br>ation | .4.4.5 Follow<br>up contract<br>implementati<br>on                                     |
|  | 2.1.6Receiv<br>e works  | 2.2.6Receiv<br>e works   | 2.3.6Recei ve works   | 2.3.6Rece ive works   | 2.3.6Receiv<br>e works  |   |                                    |   | 4.2.6Rece ive works                                     | 4.3.6Recei ve works                                  | 4.4.6Receive works   |
| ESTIMAT<br>ED<br>COST:<br>900,000,00<br>0 for 3<br>years         | ESTIMATE D COST: 600,000,000  | ESTIMATE<br>D COST :<br>600,000,000  | ESTIMATE<br>D COST:<br>10,000,000                                   | ESTIMAT ED COST: 125,000,00   |   | ESTIMATE<br>D COST :<br>60,000,000  | ESTIMATED<br>COST:<br>6,250,000    | ESTIMAT ED COST: 14,000,000               | ESTIMAT<br>ED<br>COST:<br>2,500,000                     | ESTIMATE<br>D COST :<br>10,000,000                   |  |

Grand total: 2,392,750,000

Table 29: Logical framework Water and Energy

|   | the Ministry of Water and  | Indicator by level of strat   | egy & source of                  | Assumptions                        | Indicators of Assumptions                   | s and source of  |  |
|---|--|---|----------------------------------|------------------------------------|---|------------------|--|
| Energy                                  |  | verification  | n                                | Availability of                    | verification                                |                  |  |
|   |  | Percentage increase in the supply of  |                                  | water sources                      | Number of water sources that are adequately |                  |  |
|   |  | portable water and electrical energy  |                                  | and an increase                    | protected                                   |                  |  |
|   |  |   |                                  | in the wattage of                  | Wattage of energy supplied to the           |                  |  |
|   |  |   |                                  | electricity from                   | Municipality                                |                  |  |
| Level                                   | Formulation  | Indicators  | Source of                        | the energy                         | Indicators                                  | Source of        |  |
|   |  |   | verification                     | supply network                     |   | verification     |  |
| Vision,<br>Goal,<br>Global<br>Objective | Improved access to quality portable water and electrical energy to the population including the Mbororos in Fonfuka Municipality   | water schemes and 5 transformers in the   | Reports of the                   | Resources are adequately mobilised | Resource mobilization strategy in place.    | Council reports. |  |
| Specific objective 1.                   | To improve the quantity and quality of portable water in Fonfuka Municipality  | The number of catchments increase from 3 to 11 The number of stand taps increases from 20 to 226. | Council report<br>Reports of the | Resources are adequately mobilised | Resource mobilization strategy in place.    | Council reports. |  |
| Result 1                                | 1. Catchments constructed in :Buabua, Lakabum, Mbamku, kongkoli, muachangha, Kwokinganikwa, Ngunabum, Ngunavisi, Subum -Water treated before distribution - Pipe borne water extended to: - 10 taps Buabua, 5 taps in Kichako, 5 taps in Kichowi, 25 taps in mbamlu,5 taps in Lakabum, 29 taps in Mungong, 5 taps in Ngunabum, 5 taps in | At least 11 catchments and 1 tap for every 300 persons in the villages on Fonfuka                 | •                                | Resources are adequately mobilised | Resource mobilization strategy in place.    | Council reports. |  |

| Specific objective 2 | Ngunavisi, 5 taps in<br>Ngunakimbi, 20 taps in<br>saff6 taps in Sawi, 5 taps in<br>Subum<br>To extend electricity to<br>Fonfuka municipality. | 5 Transpformers with 129<br>KM of High tension and | Council report Reports of the   | adequately | Resource mo strategy in place. | obilization | Council reports. |
|----------------------|---|--|---|------------|--------------------------------|-------------|------------------|
|                      |   | 68.75KMof low tension with 1375poles               | Delegation of<br>water and energy<br>presence of<br>structures                      | mobilised  |                                |             |                  |
| Results 2            | R2 Electrification of :Fonfuka Kichako Kichowi Kimbi Konene Laka-Bum Mbamlu Mbuk Mungong Ngonavisi Ngunabum Ngunakimbi Saff Sawi Subum        | 16 villages supplied with electricity              | Council report Reports of the Delegation of water and energy presence of structures |            | Resource mo strategy in place. | obilization | Council reports. |
| Specific objective 3 | To improve access to quality fuel   | 1 Fueling station exists in the municipality       | Council report Reports of the Delegation of water and energy presence of structures |            | Resource mo strategy in place. | obilization | Council reports. |
| Result 3             | R1 Fueling station constructed in Fonfuka   | One Fueling station in the urban space of Fonfuka  | Council report Reports of the Delegation of water and energy                        |            | Resource mo strategy in place. | obilization | Council reports. |

|   | presence of   |  |
|---|---|--|
|   | structures  |  |
|   | Activities  |  |
| For R1  | For R 2   | For R3   |
| 1.1.1. Mobilisation of the communities  | 2.2.1. Mobilisation of the communities  | 3.3.1Feasibility studies   |
| 1.1.2 Feasibility studies   | 2.2.2 Feasibility studies   |  |
| 1.1.3 Launch tenders to construct cathments extend pipes and build stand taps | 2.2.3 Launch tenders to Link Fonfuka to the electricity network and extend electricity to the 10 villages | 3.3.2 Launch tenders to construct a fueling station in Fonfuka Urban |
| 1.1.4Select and engage contractor   | 2.2.4Select and engage contractor   | 3.3.3Select and engage contractor                                    |
| 1.1.5 Follow up contract implementation                                       | 2.2.5 Follow up contract implementation   | 3.3.4 Follow up contract implementation                              |
| 1.1.6Receive works  | 2.2.6Receive works  | 3.3.5Receive works   |
| ESTIMATED COST: 420,300,000   | ESTIMATED COST : 810,000,000  | ESTIMATED COST : 250,000,000   |
| Grand Total 870,300,000   |   |  |

Table 30: Logical framework Commerce

| Strategy of                             | the Ministry of Commerce   | Indicator by level of strate  | 0.0                              | Assumptions                        | Indicators of Assumptions                |                  |
|---|--|---|----------------------------------|------------------------------------|--|------------------|
|   |  | verification  |                                  | Availability of                    | verification                             |                  |
|   |  | Percentage increase in  | commercial                       | local produce to                   | Number of persons doing business in the  |                  |
|   |  | activities  |                                  | fuel the markets                   | markets                                  |                  |
|   |  |   |                                  |                                    | Number of buyers visiting the markets    |                  |
|   |  |   |                                  |                                    | Quantity of produce in                   | the markets      |
| Level                                   | Formulation  | Indicators  | Source of                        |                                    | <b>Indicators</b>                        | Source of        |
|   |  |   | verification                     |                                    |  | verification     |
| Vision,<br>Goal,<br>Global<br>Objective | Improved level of commercial activities through improved Market infrastructure for the population including the Mbororos in Fonfuka Municipality by 2015 | commercial infrastructure in  |                                  | Resources are adequately mobilized | Resource mobilization strategy in place. | Council reports. |
| Specific objective 1.                   | To increase level of income generation through improved Market infrastructure in Fonfuka Municipality  | -The number of standard market infrastructure increase by 4 -The number of sales points increases by 12 -The number of cattle markets increases by 1 -The number of slaughter slabs increases by 1 The number of toilet facilities in the market increases by 5 The number of stand taps increases by 5 | Council report<br>Reports of the | Resources are adequately mobilized | Resource mobilization strategy in place. | Council reports. |
| Result 1                                | R1.1 4 standard markets constructed in the municipality in Fonfuka,  | At least 4 close up market in the municipality  | _                                | Resources are adequately mobilized | Resource mobilization strategy in place. | Council reports. |

| Konene, Kim   | bi and Buabua  |                                  | presence<br>structures   | of             |                                      |                    |                                    |                  |
|---|--|----------------------------------|--|----------------|--------------------------------------|--------------------|------------------------------------|------------------|
| the municipal   | 12 villages in<br>ity in Mbuk,<br>chowi, Subum,<br>gunakimbi,<br>im, Mbamlu, | crease in the number of es point | Council re<br>Reports<br>Delegatio<br>commerce<br>presence<br>structures | of the         | Resources<br>adequately<br>mobilized | re Resou<br>in pla | urce mobilization strategy<br>ace. | Council reports. |
| R1. Cattle ma constructed at                                    | t Tohnjick Incr  | rease in number of<br>le markets | Council re<br>Reports<br>Delegatio<br>commerce<br>presence<br>structures | of the         | Resources<br>adequately<br>mobilized | re Resou<br>in pla | urce mobilization strategy<br>ace. | Council reports. |
| R1.4 Slab cor<br>Buabua Mark                                    |  | rease in number of aghter slabs  | Council re<br>Reports<br>Delegatio<br>commerce<br>presence<br>structures | of the         | Resources<br>adequately<br>mobilized | re Resou<br>in pla | urce mobilization strategy<br>ace. | Council reports. |
| R1.5 VIP toil constructed i Fonfuka (2), I Kichowi(1) a markets | n:(Kimbi (1), mar<br>Konene(1),  | IP toilets in the<br>kets        | Council re<br>Reports<br>Delegatio<br>commerce<br>presence<br>structures | of the         | Resources<br>adequately<br>mobilized | re Resou<br>in pla | urce mobilization strategy<br>ace. | Council reports. |
| in: (Kimbi (1)  | ), Fonfuka (2), ichowi(1) and  | and taps in the markets          | Council re<br>Reports<br>Delegatio<br>commerce<br>presence<br>structures | of the n of of | Resources<br>adequately<br>mobilized | re Resou<br>in pla | urce mobilization strategy<br>ace. | Council reports. |
| For R1.1  | For R1.2   | For R1                           | Activitie<br>.3  | S              | For R1.4                             |                    | For R1.5                           | For R1.6         |

| 2.1.1. Mobilisation of the communities            | 2.2.1. Mobilisation of the communities                  | 2.3.1. Mobilisation of the communities  | 2.3.1. Mobilisation of the communities                       | 2.3.1. Mobilisation of the communities                                 | 2.3.1. Mobilisation of the communities                                |
|---|---|---|--|--|---|
| 2.1.2Feasibility studies                          | 2.2.2Feasibility studies                                | 2.3.2Feasibility studies  | 2.3.2Feasibility studies                                     | 2.3.2Feasibility studies   | 2.3.2Feasibility studies  |
| 2.1.3Launch tenders for construction of 4 markets | 2.2.3Launch tenders for construction of 12 sales points | 2.3.3Launch tenders<br>for construction of<br>fences for cattle<br>market in Tohnjick | 2.3.3Launch tenders for<br>Sluaghter slab in<br>Buabua maket | 2.3.3Launch tenders<br>for construction of 5<br>VIP toilets in Markets | 2.3.3Launch tenders<br>for construction of 5<br>stand taps in Markets |
| 2.1.4Select and engage contractor                 | 2.2.4Select and engage contractor                       | 2.3.4Select and engage contractor   | 2.3.4Select and engage contractor                            | 2.3.4Select and engage contractor                                      | 2.3.4Select and engage contractor                                     |
| 2.1.5. Follow up contract implementation          | 2.2.5. Follow up contract implementation                | 2.3.5. Follow up contract implementation  | 2.3.5. Follow up contract implementation                     | 2.3.5. Follow up contract implementation                               | 2.3.5. Follow up contract implementation                              |
| 2.1.6Receive works                                | 2.2.6Receive works                                      | 2.3.6Receive works  | 2.3.6Receive works   | 2.3.6Receive works   | 2.3.6Receive works  |
| ESTIMATED COST : 240,000,000                      | ESTIMATED COST: 3,000,000                               | ESTIMATED<br>COST:<br>5,500,000   | ESTIMATED COST: 5,000,000                                    | ESTIMATED<br>COST:<br>17,500,000                                       | ESTIMATED<br>COST:<br>1,000,000                                       |
| Grand total 132,000,000                           |   |   |  |  |   |

Table 31: Logical framework Transport

| Strategy of the Ministry of Transport   |  | Indicator by level of strate verification  Percentage increase in trans  | 1  | Assumptions Transport are willing to adhere to a union | Indicators of Assumptions and source of verification  Number of transporters involved |                        |
|---|--|--|--|--|---|------------------------|
| Level                                   | Formulation  | Formulation Indicators Source of verification  |  |  | Indicators  | Source of verification |
| Vision,<br>Goal,<br>Global<br>Objective | Improved access to quality<br>transport facilities and services<br>for the population including<br>the Mbororos in Fonfuka<br>Municipality by 2015 | transport facilities and organistion of the sector in  |  | Resources are adequately mobilized                     | Resource mobilization strategy in place.  | Council reports.       |
| Specific objective 1.                   | To create transport facilities and infrastructure in Fonfuka Municipality  | -The number of motor<br>parks increase by 1<br>-The number of pick up<br>and drop off points<br>increases by 12                | Council report Reports of the Delegation of Transport Presence of structures | Resources are adequately mobilised                     | Resource mobilization strategy in place.  | Council reports.       |
| Result 1                                | R1. 1 Motor park<br>constructed in Fonfuka<br>Urban  | 1 Motor park in the municipality   | Council report Reports of the Delegation of Transport presence of structures | Resources are adequately mobilised                     | Resource mobilization strategy in place.  | Council reports.       |
|   | R1.2 Pick up and drop off points for bikes constructed in 12 villages in the municipality  | point at Mbuk,<br>Kichako, Kichowi,<br>Subum, Mungong,<br>Ngunakimbi , Saff, Laka<br>Bum, Mbamlu, Ngunavisi,<br>Sawi, Ngunabum | Council report Reports of the Delegation of Transport presence of structures | Resources are adequately mobilised                     | Resource mobilization strategy in place.  | Council reports.       |
| Specific<br>Objective 2                 | To organize and harmonize the transport sector in the municipality   | A transporters union of Fonfuka  | Council report Reports of the Delegation of Transport presence of structures | Resources are adequately mobilised                     | Resource mobilization strategy in place.  | Council reports.       |

| Result 1  | R1 Fonfuka Transporter union created | Functional Transporters<br>union Fonfuka |   | Council reports of Delegation Transport presence structures | the                | Resources<br>adequately<br>mobilised | are                         | Resource mobilization strategy in place. | Council reports.                                      |  |
|---|--------------------------------------|--|---|---|--------------------|--------------------------------------|-----------------------------|--|---|--|
|   | E D1 1                               |  |   | Activities  | 2                  |                                      |                             | F D2                                     | 2   |  |
| For R1.1 2.1.1. Mobilisation of the communities               |                                      |  | For R1.2  2.2.1. Mobilisation of the communities  |   |                    |                                      |                             |  | For R2.3  2.3.1. Mobilisation of actors in the sector |  |
| 2.1.2Feasibility studies                                      |                                      |  | 17.7.7 Heacibility chidies  |   |                    |                                      |                             | 2.3.2Elaboration of Unio regulations     | 2.3.2Elaboration of Union Rules and regulations       |  |
| 2.1.3Launch tenders for construction of Fonfuka<br>Motor park |                                      | onfuka                                   | 2.2.3Launch tenders for construction of 12 Pick up and drop off points in Fonfuka for bikes |   |                    |                                      | d 2.3.3 Election of Union E | 2.3.3 Election of Union Executive        |   |  |
| 2.1.4Select   | and engage contractor                | actor 2.2.4Select and engage contractor  |   | 2.3.4 Identification and so office                          | etting up of union |                                      |                             |  |   |  |
| 2.1.5. Follow up contract implementation 2.2.5.               |                                      | 2.2.5. Follow up                         | 2.2.5. Follow up contract implementation  |   |                    |                                      |                             |  |   |  |
| 2.1.6Receiv   | e works                              |  | 2.2.6Receive wor  | :ks   |                    |                                      |                             |  |   |  |
|   | ED COST:                             |  | ESTIMATED COST:   |   |                    |                                      |                             | <b>ESTIMATED COST:</b>                   | _   |  |
| 5,000,000   |                                      |  | 3,000,000   |   |                    |                                      |                             | 500,000                                  |   |  |
| <b>Grand Tota</b>   | al 8,500,000                         |  |   |   |                    |                                      |                             |  |   |  |

Table 32: Logical framework Public Works

| Strategy of  | the Ministry of Public                  | Indicator by level of strate       | egy & source of        | Assumptions     | Indicators of Assumptions             | s and source of        |  |
|--------------|---|------------------------------------|------------------------|-----------------|---------------------------------------|------------------------|--|
| Works        |   | verification                       |                        | Availability of | verification                          |                        |  |
|              |   | Development of Road infi           |                        | funds           | Number of infrastructural development |                        |  |
|              |   | disenclavement of the municipality |                        |                 | projects executed p                   |                        |  |
|              |   |                                    |                        |                 | Delegation of Public W                | orks report.           |  |
| Level        | Formulation                             | Indicators                         | Source of verification |                 | Indicators                            | Source of verification |  |
| Vision,      | Alleviate poverty through               | Increase in the number of          | Council report         | Availability of | Number of infrastructural             | . Council report       |  |
| Goal,        | •                                       | raods and infrastructure in        |                        | funds           | projects funded per year.             | Delegation of          |  |
| Global       |   | the municipality                   | Public Works           |                 |                                       | Public Works           |  |
| Objective    | Municipality                            |                                    |                        |                 |                                       |                        |  |
| Specific     | To foster development                   | -Rehabilitation of                 | Council report         | Resources are   | Resource mobilization strategy        | Council reports.       |  |
| objective 1. | through the creation of new             | National 11                        | Delegation of          | adequately      | in place.                             |                        |  |
|              | roads in Fonfuka                        | -6 main road axis opened           | Public Works           | mobilised       |                                       |                        |  |
|              | Municipality and linking                | up                                 |                        |                 |                                       |                        |  |
|              | Fonfuka to the National                 | -30 Bridges constructed            |                        |                 |                                       |                        |  |
|              | road network                            | over rivers                        |                        |                 |                                       |                        |  |
|              |   | -64 culverts constructed           |                        |                 |                                       |                        |  |
|              |   | over streams                       |                        |                 |                                       |                        |  |
| Result 1     | R1.1 The Roads Fundong-                 | National 11 and Fundong-           | Council report         |                 | Resource mobilization strategy        | Council reports.       |  |
|              | Bua bua, Subum – Kimbi –                | Bua bua, Subum – Kimbi             | Delegation of          | adequately      | in place.                             |                        |  |
|              | Mungong – Misaje,                       | – Mungong – Misaje,                | Public Works           | mobilised       |                                       |                        |  |
|              | Mungong –Fonfuka, Ngwah                 | Mungong –Fonfuka,                  |                        |                 |                                       |                        |  |
|              | <ul><li>Konene and Kimbi –</li></ul>    | Ngwah – Konene and                 |                        |                 |                                       |                        |  |
|              | Fonfuka are maintained                  | Kimbi – Fonfuka are                |                        |                 |                                       |                        |  |
|              |   | usable                             |                        |                 |                                       |                        |  |
|              | R1.2 Main road axis in the              | - at least 6 main road axis        | Council report         |                 | Resource mobilization strategy        | Council reports.       |  |
|              | municipality are opened up              | in the municipality are            | Delegation of          | adequately      | in place.                             |                        |  |
|              | - Konene – Saff – Mbamlu                | opened up                          | Public Works           | mobilised       |                                       |                        |  |
|              | <ul><li>Fonfuka Konene – Sawi</li></ul> |                                    |                        |                 |                                       |                        |  |
|              | – Laka Bum – Mbamlu –                   |                                    |                        |                 |                                       |                        |  |
|              | Fonfuka                                 |                                    |                        |                 |                                       |                        |  |
|              | - Fonfuka – Ngunakimbi –                |                                    |                        |                 |                                       |                        |  |
|              | Kichowi – Konene                        |                                    |                        |                 |                                       |                        |  |

| Fonfuka – Kichako –<br>Misaje  |                           |                |               |                                |                  |
|--------------------------------|---------------------------|----------------|---------------|--------------------------------|------------------|
| - Songka – Tonghaki –          |                           |                |               |                                |                  |
| Kimbi                          |                           |                |               |                                |                  |
| Konene to Bua bua              |                           |                |               |                                |                  |
| R1.3                           | At least 30 bridges on    | Council report | Resources are | Resource mobilization strategy | Council reports. |
| Bridges on road over the       | roads in the municipality |                | adequately    | in place.                      | •                |
| following are constructed:     | are constructed           | Public Works   | mobilised     | _                              |                  |
| -Mbuk over River Mbuk,         |                           |                |               |                                |                  |
| - Buabua – Konene,             |                           |                |               |                                |                  |
| -Camp 4 to market,             |                           |                |               |                                |                  |
| -Jouhkwoh (Bua bua)            |                           |                |               |                                |                  |
| - River Kichimi                |                           |                |               |                                |                  |
| - River Mbem(2), river Kimeh,  |                           |                |               |                                |                  |
| river Sawla (Kichako)          |                           |                |               |                                |                  |
| - Rivers Kimbi, Mguma,         |                           |                |               |                                |                  |
| Shajo, Ngongamyang,            |                           |                |               |                                |                  |
| Kalala (Kimbi)                 |                           |                |               |                                |                  |
| - River Nguma, Kisajuo         |                           |                |               |                                |                  |
| (Mbamlu)                       |                           |                |               |                                |                  |
| - 3 from Fonfuka to palace.    |                           |                |               |                                |                  |
| 1 at Jocowa,                   |                           |                |               |                                |                  |
| 1 at tonghaki,                 |                           |                |               |                                |                  |
| 1 at Neh,<br>1 at Saali (Mbuk) |                           |                |               |                                |                  |
| - River Ngato, Nein and Neh    |                           |                |               |                                |                  |
| (Subum)                        |                           |                |               |                                |                  |
| - 10 bridges between           |                           |                |               |                                |                  |
| Mbamlu through Laka Bum        |                           |                |               |                                |                  |
| to Konene                      |                           |                |               |                                |                  |
| R1.4 Culverts are constructed  | At least 64 culverts on   | Council report | Resources are | Resource mobilization strategy | Council reports. |
| at:                            | roads in the municipality |                | adequately    | in place.                      |                  |
| - Pa Soh, market to            | Todas in the mamerpancy   | Public Works   | mobilised     | •                              |                  |
| Newlayout, Huasa to Yongbi     |                           |                |               |                                |                  |
| (Bua bua)                      |                           |                |               |                                |                  |
| - 3 in Kichako                 |                           |                |               |                                |                  |
| - 20 between Mbamlu through    |                           |                |               |                                |                  |
| Laka Bum to Konene             |                           |                |               |                                |                  |

| - 10 in Mbuk<br>- 16 in Saff<br>- 10 in NgunaKimbi  |  |   |   |
|---|--|---|---|
|   | Activities   |   |   |
| For R1.1  | For R1.2   | For R1.3  | For R1.4  |
| 1.1.1. Mobilisation of the communities  | 2.2.1. Mobilisation of the communities                 | 2.3.1. Mobilisation of the communities            | 2.3.1. Mobilisation of the communities                                  |
| 1.1.2Feasibility studies  | 2.2.2Feasibility studies                               | 2.3.2Feasibility studies                          | 2.3.2Feasibility studies  |
| 1.1.3Launch tenders for maintenance of<br>National 11 and Fundong- Bua bua,<br>Subum – Kimbi – Mungong – Misaje,<br>Mungong –Fonfuka, Ngwah – Konene<br>and Kimbi – Fonfuka | 2.2.3Launch tenders for opening up of 6 main road axis | 2.3.3Launch tenders for construction of 30 bidges | 2.3.3Launch tenders for construction of 64 culverts in the municipality |
| 1.1.4Select and engage contractor   | 2.2.4Select and engage contractor                      | 2.3.4Select and engage cont                       | ractor 2.3.4Select and engage contractor                                |
| 1.1.5. Follow up contract implementation  | 2.2.5. Follow up contract implementation               | 2.3.5. Follow up contract implementation          | 2.3.5. Follow up contract implementation                                |
| 1.1.6Receive works  | 2.2.6Receive works                                     | 2.3.6Receive works                                | 2.3.6Receive works  |
| ESTIMATED COST: 970,000,000   | ESTIMATED COST: 200,000,000                            | ESTIMATED COST: 275,500,000                       | ESTIMATED COST: 100,000,000   |
| Grand total: 1,545,500,000  |  |   |   |

Table 33: Logical framework Culture

| Strategy of  | the Ministry of Culture                       | Indicator by level of strat                | egy & source of | Assumptions         | ons Indicator by level of strategy & source of |                    |  |  |
|--------------|---|--|-----------------|---------------------|--|--------------------|--|--|
|              | •   | verification                               | 1               | The population      | verification                                   |                    |  |  |
|              |   | Percentage increase in the number of       |                 | is willing to get   | willing to get   Increase number of infrastr   |                    |  |  |
|              |   | persons taking part in cultural activities |                 | involved in         | council Area                                   |                    |  |  |
|              |   |  |                 | activities to       | Increase in the number of pe                   |                    |  |  |
|              |   |  |                 | promote their       | in cultural activities in the                  |                    |  |  |
|              |   |  |                 | culture             | Delegation of Cu                               | ılture             |  |  |
| Level        | Formulation                                   | Indicators                                 | Source of       |                     | Indicators                                     | Source of          |  |  |
|              |   |  | verification    |                     |  | verification       |  |  |
| Vision,      | Improvement of infrastructure,                |  | Number of       | Cultural events are | Number of cultural events                      | Delegation of      |  |  |
| Goal,        | organization and support to                   |  | persons present | organized           | increased                                      | culture            |  |  |
| Global       | cultural activities to improve                | l *  | at cultural     |                     |  | Palaces<br>Council |  |  |
| Objective    | the participation the population in upholding | their cultural practices                   | events          |                     |  | Council            |  |  |
|              | cultural values and practices                 |  |                 |                     |  |                    |  |  |
| Specific     | To create cultural                            | multipurpose community                     | Council report  | Resources are       | Resource mobilization strategy                 | Delegation of      |  |  |
| objective 1. | promotion infrastructure in                   | hall in Fonfuka                            | Delegation of   | adequately          | in place.                                      | culture            |  |  |
|              | Fonfuka Council Area                          | community halls in the                     | culture         | mobilised           | •  | Council Council    |  |  |
|              | 1 0111 0111 0 0 0 11011 1 11011               | villages                                   | Council         |                     |  | reports.           |  |  |
| Result 1     | R1.1 Multipurpose                             | 1 Multipurpose                             | Council report  | Resources are       | Resource mobilization strategy                 | Delegation of      |  |  |
|              | community hall constructed                    | community hall in                          | Delegation of   | adequately          | in place.                                      | culture            |  |  |
|              | in Fonfuka                                    | Fonfuka Urban                              | culture         | mobilised           |  | Council Council    |  |  |
|              |   |  | Council         |                     |  | reports.           |  |  |
|              | R1.2  | 11Community halls in the                   | Council report  | Resources are       | Resource mobilization strategy                 | Delegation of      |  |  |
|              | 11community halls                             | municipality                               | Delegation of   | adequately          | in place.                                      | culture            |  |  |
|              | constructed in: Subum,                        |  | culture         | mobilised           |  | Council Council    |  |  |
|              | Buabua, Konene, kimbi,                        |  | Council         |                     |  | reports.           |  |  |
|              | saff, sawi, Ngunabum,                         |  |                 |                     |  |                    |  |  |
|              | Ngunakimbi, Kichowi,                          |  |                 |                     |  |                    |  |  |
|              | Kichako Mbuk                                  |  |                 |                     |  |                    |  |  |
|              |   |  | Activities      | 1                   |  |                    |  |  |
|              | For   | · R1.1                                     |                 | For R1.2            |  |                    |  |  |

| 1.1.1. Mobilisation of the communities   | 1.2.1. Mobilisation of the communities   |
|--|--|
| 2.3.2Feasibility studies   | 1.2.2Feasibility studies   |
| 2.3.3Launch tenders for construction of multipurpose community hall in Fonfuka Urban | 1.2.3Launch tenders for construction of 10 community halls in the villages (Subum, Buabua, Konene, kimbi, saff, sawi, Ngunabum, Ngunakimbi, Kichowi, Kichako Mbuk) |
| 2.3.4Select and engage contractor  | 1.2.4Select and engage contractor  |
| 2.3.5. Follow up contract implementation   | 1.2.5. Follow up contract implementation   |
| 2.3.6Receive works   | 1.2.6Receive works   |
| ESTIMATED COST: 38,000,000   | ESTIMATED COST: 250,000,000  |
| Grand Total: 288,000,000   |  |

Table 34: Logical framework Environment and protection of Nature

| Strategy of  | the Ministry of              | Indicator by level of strat          | egy & source of | Assumptions       | Indicator by level of strate   | egy & source of   |  |
|--------------|------------------------------|--------------------------------------|-----------------|-------------------|--------------------------------|-------------------|--|
| Environme    | nt and protection of Nature  | verification                         |                 | The population    | verification                   |                   |  |
|              |                              | Increase awareness on climate change |                 | is willing to get | Increase in the number of pe   |                   |  |
|              |                              | mitigating effect                    |                 | involved in       | in activities in the cou       |                   |  |
|              |                              | greater participation in c           | _               | activities        | Delegation of Environment      | and protection of |  |
|              |                              | climate chan                         | ge              |                   | Nature                         |                   |  |
| Level        | Formulation                  | Indicators                           | Source of       |                   | Indicators                     | Source of         |  |
|              |                              |                                      | verification    |                   |                                | verification      |  |
| Vision,      | Improve environmental        |                                      | 0               | The population is |                                |                   |  |
| Goal,        | sustainability               | promote environmental                |                 | adequately        | environmental sustainability   | Delegation        |  |
| Global       |                              | sustainability                       | and Nature      | involved          |                                |                   |  |
| Objective    |                              |                                      | Protection      |                   |                                |                   |  |
| Specific     | To reduce environment        | - awareness on good                  | Council report  | Resources are     | Resource mobilization strategy | Delegation of     |  |
| objective 1. | degradation and the          | environmental practices              | Delegation of   | adequately        | in place.                      | Environment and   |  |
|              | destruction of natural       | and management of                    | Environment     | mobilised         |                                | protection of     |  |
|              | resources in Fonfuka         | natural resources                    | and protection  |                   |                                | Nature Council    |  |
|              | Council Area through         | - Increase in the number             | of Nature       |                   |                                | reports.          |  |
|              | construction of town green   | of tree in the council area          |                 |                   |                                |                   |  |
|              | and protection of risk zones | - appropriate waste                  |                 |                   |                                |                   |  |
|              | and marginal lands           | management                           |                 |                   |                                |                   |  |
|              |                              | -School environmental                |                 |                   |                                |                   |  |
|              |                              | clubs                                |                 |                   |                                |                   |  |
| Result 1     | R1.1 Community sensitized    | 20 sensitisation events              | Council report  | Resources are     | Resource mobilization strategy | Delegation of     |  |
|              | and educated on mal          | with about 10,000 persons            | Delegation of   | adequately        | in place.                      | Environment and   |  |
|              | practices on the             | touched                              | Environment     | mobilised         | -                              | protection of     |  |
|              | environment and              |                                      | and protection  |                   |                                | Nature Council    |  |
|              | sustainable management of    |                                      | of Nature       |                   |                                | reports.          |  |
|              | natural resources and        |                                      |                 |                   |                                |                   |  |
|              | protection of water          |                                      |                 |                   |                                |                   |  |
|              | catchments in Fonfuka        |                                      |                 |                   |                                |                   |  |
|              | Council Area                 |                                      |                 |                   |                                |                   |  |
|              | Council / fica               |                                      |                 |                   |                                |                   |  |

|                                       | R1.2 Waste cans and a<br>dump site provided and<br>promotion of new source<br>of energy (solar, biogas<br>wind) | ces and 1 dumpsite in the  | Dele<br>Env                    | nncil report egation of vironment protection Nature                 | Resources are adequately mobilised   | Resource in place. | mobilization strategy  | Delegation of<br>Environment and<br>protection of<br>Nature Council<br>reports. |  |
|---------------------------------------|---|--|--------------------------------|---|--|--------------------|--|---|--|
|                                       | R1.3 Environmental cluin Schools promoted   | ubs 30 environmental clubs manage waste bins and plant 2500 trees in schools | Delegation of                  |   | Resources are adequately mobilised   | Resource in place. | mobilization strategy  | Delegation of<br>Environment and<br>protection of<br>Nature Council<br>reports. |  |
|                                       | R1.4 mass planting of t<br>with community memb<br>in all 16 villages is carr<br>out                             | ers council area   | Dele<br>Env                    | vironment   | Resources are adequately mobilised   | Resource in place. | mobilization strategy  | Delegation of Environment Council reports.                                      |  |
|                                       | Activities For R1.1 For R1.2 For R1.3 For R1.4  |  |                                |   |  |                    |  |   |  |
| _                                     | For R1.1 ration of sensitization n environmental nising   | For R1.2 1.2.1Launch tenders for supply o 200 waste bins                     | .1Launch tenders for supply of |   | For R1.3 ration of sensitizate n environmental averaged chools and terms or the school clubs | vareness           | 1.4.1. Preparation of packages on imporplanting  | of sensitization  |  |
|                                       | sation of the s and fix meeting dates   | 1.2.2 Recruit and engage supplies  | r                              | 1.31.2 Mobilisation of the Schools and fix meeting dates and venues |  |                    | 1.4.2 Mobilisation of the communities and fix meeting dates and venues for tree planting |   |  |
| 1.1.3 carry o                         | out sensitisation   | 1.2.3Supply of equipment   |                                |   | out working session<br>Exco members  | ons and            | 1.4.3 carry out working sessions and put in place Exco members                           |   |  |
| 1.1.5. Carry out Follow up 1.2.4Recei |   | 1.2.4Receive equipment   | 1 1                            |   | y out Follow up of club<br>ensure that they plant 2500                                       |                    | 1.4.5. Carry out Follow up of club activities to ensure that they plant 2500 trees       |   |  |
| ESTIMATI                              | ED COST:  | ESTIMATED COST:  |                                | ESTIMATI  | ED COST:   |                    | ESTIMATED COST:  |   |  |
| 25,000,000                            | 1 (5 000 000  | 10,000,000   |                                | 20,000,000  |  |                    | 10,000,000   |   |  |
| Grand Tota                            | d: 65,000,000   |  |                                |   |  |                    |  |   |  |

Table 35: Logical framework Livestock, Fisheries and Animal Husbandry

| Strategy of  | the Ministry of Livestock,       | <b>Indicator by level of strat</b> | egy & source        | e of | Assumptions          | Indicators of Assumptions                | s and source of   |  |
|--------------|----------------------------------|------------------------------------|---------------------|------|----------------------|--|-------------------|--|
|              | nd Animal Husbandry              | verification                       |                     |      | Actors and           | verification                             |                   |  |
|              | ·                                | Revamped animal production sector  |                     |      | potential actors     | Number of animal production initiatives. |                   |  |
|              |                                  |                                    |                     |      | take a keen          | Delegation of Livestock,                 |                   |  |
|              |                                  |                                    |                     |      | interest in          | Animal Husbandry (N                      | IINEPIA).         |  |
| Level        | Formulation                      | Indicators                         | Source o            | f    | activities           | Indicators                               | Source of         |  |
|              |                                  |                                    | verificatio         | n    |                      |  | verification      |  |
| Vision,      | Improve production and           | Increase in number and             | Delegation          | of   | Available            | Activities to promote to boast           | Reports of the    |  |
| Goal,        | productivity of livestock and    |                                    | Livestock,          |      | services, facilities | activities in the sector                 | delegation        |  |
| Global       | its products in the municipality | products                           |                     | and  | and support to       |  |                   |  |
| Objective    | for poverty alleviation          |                                    | Animal              |      | improve on           |  |                   |  |
| ,            |                                  |                                    | Husbandry           |      | production           |  |                   |  |
| Specific     | To increase the number of        | Increase in the number of          | Delegation          | of   |                      | Resource mobilization strategy           | Council reports.  |  |
| objective 1. | personnel in the service in      | personnel in the service by        | Livestock,          | ,    | adequately           | in place.                                |                   |  |
|              | Fonfuka Municipality             | 3                                  |                     | and  | mobilised            |  |                   |  |
|              |                                  |                                    | Animal<br>Husbandry |      |                      |  |                   |  |
| Result 1     | R1.1                             | 3 chiefs of centre in              | Council repo        | rt   | A request is made    | Request to recruit staff.                | -Delegation of    |  |
| Kesuit 1     | 3 staff recruited                | Konene, Fonfuka and                | Delegation          |      | to the minister      | Request to recruit starr.                | Livestock,        |  |
|              | 3 starr recruited                | · ·                                | Livestock,          | OI   | to the minister      |  | Fisheries and     |  |
|              |                                  | Mungong                            | l                   | and  |                      |  | Animal            |  |
|              |                                  |                                    | Animal              |      |                      |  | Husbandry         |  |
|              |                                  |                                    | Husbandry           |      |                      |  | -Council reports. |  |
| Specific     | To Support Livestock,            | -Provision of improved             | Delegation          | of   | Resources are        | Resource mobilization strategy           | Council reports.  |  |
| objective 2  | Fisheries and Animal             | animal breeds(Chicken,             | Livestock,          |      | adequately           | in place.                                |                   |  |
|              | production activities in         | Pigs,goats, cattle)                |                     | and  | mobilised            |  |                   |  |
|              | Fonfuka                          | - Sensitization on animal          | Animal              |      |                      |  |                   |  |
|              |                                  | rearing and farming                | Husbandry           |      |                      |  |                   |  |
|              |                                  | methods                            |                     |      |                      |  |                   |  |
|              |                                  | Organise training for fish         |                     |      |                      |  |                   |  |
|              |                                  | farming and support                |                     |      |                      |  |                   |  |
|              |                                  | farmers                            |                     |      |                      |  |                   |  |
|              |                                  | -Carry out pasture                 |                     |      |                      |  |                   |  |
|              |                                  | improvement                        |                     |      |                      |  |                   |  |
|              |                                  | -Creation of Fonfuka               |                     |      |                      |  |                   |  |
|              |                                  | Branch of Farmers Bank             |                     |      |                      |  |                   |  |

|             |                                | T.                            |               |      | T          |     |                                | T             |      |
|-------------|--------------------------------|-------------------------------|---------------|------|------------|-----|--------------------------------|---------------|------|
| Result 2    | R2.1 Improved animal breeds    | 500 farmers receive a total   | Delegation    | of   |            | are | Resource mobilization strategy | Delegation    | of   |
|             | are provided to animal farmers | of 10,000Chicken,             | Livestock,    |      | adequately |     | in place.                      | Livestock,    |      |
|             | about 500farmers               | 5,000Pigs,5,000goats,         | Fisheries     | and  | mobilised  |     |                                | Fisheries     | and  |
|             |                                | 1,000cattle and drugs         | Animal        |      |            |     |                                | Animal        |      |
|             |                                |                               | Husbandry     |      |            |     |                                | Husbandry     |      |
|             |                                |                               | Council repo  | orts |            |     |                                | Council repo  | orts |
|             | R2.2 About 1000 farmers        | 20 meetings organised and     | Delegation    | of   | Resources  | are | Resource mobilization strategy | Delegation    | of   |
|             | are sensitized on animal       | 1000 farmers sensitized on    | Livestock,    |      | adequately |     | in place.                      | Livestock,    |      |
|             | rearing and farming            | animal rearing and farming    | Fisheries     | and  | mobilised  |     | •                              | Fisheries     | and  |
|             | methods in 20 workshop         | methods                       | Animal        |      |            |     |                                | Animal        |      |
|             | 1                              |                               | Husbandry     |      |            |     |                                | Husbandry     |      |
|             | events by 2013                 |                               | Council repo  | orts |            |     |                                | Council repo  | orts |
|             | R2.3 Organise 6 trainings      | 6 trainings organisd for fish | Delegation    | of   | Resources  | are | Resource mobilization strategy | Delegation    | of   |
|             | for 50 farmers on fish         | farmers                       | Livestock,    |      | adequately |     | in place.                      | Livestock,    |      |
|             | farming and support the        | 5,000 fingerlings are         | Fisheries     | and  | ¥ .        |     | <b>r</b>                       | Fisheries     | and  |
|             | farmers                        | provided to 50 farmers        | Animal        |      |            |     |                                | Animal        |      |
|             | Tarmers                        | F                             | Husbandry     |      |            |     |                                | Husbandry     |      |
|             |                                |                               | Council repo  | orts |            |     |                                | Council repo  | orts |
|             | R2.4                           | Pasture improvement fields    | Delegation    | of   | Resources  | are | Resource mobilization strategy | Delegation    | of   |
|             | 7 pasture improvement          | in: Mbuk, Subum Mungong,      | Livestock,    |      | adequately |     | in place.                      | Livestock,    | -    |
|             | fields are created in the      | Ngunakimbi , Saff, Laka       | Fisheries     | and  | mobilised  |     | <b>F</b>                       | Fisheries     | and  |
|             |                                | Bum, Sawi                     | Animal        |      |            |     |                                | Animal        |      |
|             | municipality                   | ,                             | Husbandry     |      |            |     |                                | Husbandry     |      |
|             |                                |                               | Council repo  | orts |            |     |                                | Council repo  | orts |
|             | R2.5 Fonfuka Farmers Bank      | Fonfuka Farmers Bank          | Delegation    | of   | Resources  | are | Resource mobilization strategy | Delegation    | of   |
|             | crreated                       |                               | Livestock,    |      | adequately |     | in place.                      | Livestock,    | 01   |
|             | Circated                       |                               | Fisheries     | and  | mobilised  |     | p                              | Fisheries     | and  |
|             |                                |                               | Animal        |      |            |     |                                | Animal        |      |
|             |                                |                               | Husbandry     |      |            |     |                                | Husbandry     |      |
|             |                                |                               | Council repo  | orts |            |     |                                | Council repo  | orts |
| Specific    | To construct animal            | Crouches, dips, fences        | Delegation    | of   | Resources  | are | Resource mobilization strategy | Delegation    | of   |
| objective 3 | production infrastructure in   |                               | Livestock,    | -    | adequately |     | in place.                      | Livestock,    | 01   |
| objective 3 | 1 *                            |                               | Fisheries     | and  | mobilised  |     | F F                            | Fisheries     | and  |
|             | the municipality               |                               | Animal        |      |            |     |                                | Animal        |      |
|             |                                |                               | Husbandry     |      |            |     |                                | Husbandry     |      |
|             |                                |                               | Council repo  | orts |            |     |                                | Council repo  | orts |
|             |                                |                               | - Junion Topo | •    |            |     |                                | - Junion Topo | •0   |

| Result 3  | R3.1 Crouches, dips, fen for animal production are constructed                     | in Konene and<br>Tohnjick -Bu                               | ff, Sawi<br>fence in  | Delegat<br>Livestoc<br>Fisherie<br>Animal<br>Husban<br>Council | ck,<br>es and<br>dry         | Resource<br>adequatel<br>mobilised  | у                              | Resource in place. | mobilization strateg                            | Delegation<br>Livestock,<br>Fisheries<br>Animal<br>Husbandry<br>Council rep | of<br>and<br>orts |
|---|--|---|---|--|------------------------------|-------------------------------------|--------------------------------|--------------------|---|---|-------------------|
| Specific objective 4                                  | To Carry out annual promotion activities for animal production in the municipality | Annual Pastor farmers                                       | ral shows for   | Delegat<br>Livesto<br>Fisherie<br>Animal<br>Husban<br>Council  | ck,<br>es and<br>dry         | Resource<br>adequatel<br>mobilised  | у                              | Resource in place. | mobilization strateg                            | Delegation<br>Livestock,<br>Fisheries<br>Animal<br>Husbandry<br>Council rep | of<br>and         |
| Result 4  | R4. Annual pastoral show for farmers are organised                                 |   |   | Delegat<br>Livestoo<br>Fisherie<br>Animal<br>Husban<br>Council | ion of ek, es and            | Resource:<br>adequatel<br>mobilised | у                              | Resource in place. | mobilization strateg                            |   | of<br>and         |
|   |  |   | T = 54  | Activit  |                              |                                     |                                |                    |   |   | _                 |
| For R1.1<br>1.1.1Write a<br>request to th<br>ministry | 2 1 1 Sensitive  | For R2.2 2.2.1. Mobilise population on sensitization events | 2.3.1. Sensit population of training for training for the farmers | ise<br>on  | For 2.4.1. Mobilisa the comm |                                     | 2.4.1Ma<br>request<br>minister | to                 | For R3.1 3.3.1. Mobilisation of the communities | 4.1.1. Sensitis population or Pastoral show                                 | se<br>1           |
| 1.1.2 Recrui<br>3staff                                | t 2.1.2 Identify potential beneficiaries   | 2.2.2 Prepare sensitization packages                        | 2.3.2 Identif potential beneficiaries                             |  | 2.4.2 Fea<br>studies         | asibility                           | 2.4.2<br>Mobilisathe com       | ation of munities  | 3.3.2 Feasibility studies                       | 4.1.2 Identify potential participants                                       |                   |

|  | 2.1.3Launch<br>tenders and select<br>trainers  | 2.2.3Identify sensitization venues | 2.3.3Launch<br>tenders and select<br>trainers  | 2.4.3Launch<br>tenders for<br>planting of<br>pasture fields in<br>Mbuk, Subum<br>Mungong,<br>Ngunakimbi,<br>Saff, Laka Bum,<br>Sawi | 2.4.3. Feasibility studies  | 3.3.3Launch<br>tenders for<br>construction of<br>Crouches, dips,<br>fences | 4.1.3 Prepare participants  |
|--|--|------------------------------------|--|---|---|--|---|
|  | 2.1.4 Carry out training                       |                                    | 2.3.4 Carry out 6 trainings                    | 2.4.4Select and engage contractor   | 2.4.4Launch<br>tenders for<br>construction of<br>farmers bank                           | 3.3.4Select and engage contractor  | 4.1.4 Carry out<br>Pastoral show  |
|  | 2.1.5 Provide support                          | 2.2.4 Carry out                    | 2.3.5 Provide support to 50 farmers            | 2.4.5. Follow up contract implementation  | 2.4.5 Select and engage contractor  | 3.3.5. Follow up contract implementation                                   | 4.1.5 Award prizes  |
|  | 2.1.6 Carry out<br>Follow up and<br>monitoring | 20 sensitisation                   | 2.3.6 Carry out<br>Follow up and<br>monitoring | 2.4.6 Receive<br>works  | 2.4.6. Follow up contract implementation 2.4.7 Receive works 2.4.8 Provide bank capital | 3.3.6 Receive<br>works   | to best animal<br>producers and<br>provide support to<br>100 animal<br>farmersfarmers |
| ESTIMATED COST: 21,000,000 for 3 years | ESTIMATED COST: 230,000,000                    | ESTIMATED COST: 20,000,000         | ESTIMATED<br>COST:<br>200,500,000              | ESTIMATED COST: 500,000,000   | ESTIMATED COST: 500,000,000   | ESTIMATED<br>COST:<br>10,000,000   | ESTIMATED<br>COST:<br>10,000,000 per<br>year  |
| Grand total: 1,                        | 491,500,000                                    | 1                                  | 1  |   | 1   | ·  | 1.0   |

Table 36: Logical framework Agriculture and Rural Development

| Strategy of                             | the Ministry of Agriculture  | Indicator by level of strate  | egy & source of  | Assumptions   | Indicators of Assumption   | s and source of  |
|---|--|---|--|---|--|--|
| and Rural l                             | Development  | verification  | 1  | Actors and  | verification   | l  |
|   |  | Revamped Crop production  |  | potential actors<br>take a keen<br>interest in                      | Number of crop production initiatives.  Delegation of Agriculture and Rural  Development |  |
| Level                                   | Formulation  | Indicators  | Source of verification                                   | activities  | Indicators   | Source of verification                                   |
| Vision,<br>Goal,<br>Global<br>Objective | Improve production and productivity of crops in the municipality for poverty alleviation                 |   | Delegation of<br>Agriculture and<br>Rural<br>Development | Available services, facilities and support to improve on production | Activities to promote to boast activities in the sector                                  | Reports of the delegation                                |
| Specific objective 1.                   | To increase the number of personnel, infrastructure and equipment in the service in Fonfuka Municipality | -Increase in the number of personnel in the service by 3 -Increase number of Agric posts by 8 -Renovation of the Agric post at Fonfuka -Increase in equipment and materials | Delegation of<br>Agriculture and<br>Rural<br>Development | *   | Resource mobilization strategy in place.   | Council reports.   |
| Result 1                                | R1.1<br>3 staff recruited  | Increase in number of agric technicians in the municipality   | Delegation of<br>Agriculture and<br>Rural<br>Development | A request is made to the minister                                   | Request to recruit staff.  | Delegation of<br>Agriculture and<br>Rural<br>Development |
|   | R1.2<br>8 Agric posts constructed in<br>the municipality   | Agricultural posts in<br>Buabua, Saff, Kimbi<br>,Konene,, Lakabum,<br>Mungong,,Ngunavisi<br>,Ngunakimbi   | Delegation of<br>Agriculture and<br>Rural<br>Development | Resources are adequately mobilised                                  | Resource mobilization strategy in place.   | Delegation of<br>Agriculture and<br>Rural<br>Development |
|   | R1.3 Agric post at Fonfuka renovated   | Renovated Agric post<br>Fonfuka   | Delegation of<br>Agriculture and<br>Rural<br>Development | Resources are adequately mobilised                                  | Resource mobilization strategy in place.   | Delegation of<br>Agriculture and<br>Rural<br>Development |

|                      | R 1.4 Supply of equipment to Agric post Fonfuka  | Provision of 4 bikes 1 four wheel drive vehicle -provision of 5 computers and a generators10 tables chairs, - 3 tables, - 3 office cupboards - 4 sprayers   | Delegation of<br>Agriculture and<br>Rural<br>Development      | Resources are adequately mobilised | Resource mobilization strategy in place.                                 | Delegation of<br>Agriculture and<br>Rural<br>Development                  |
|----------------------|--|---|---|------------------------------------|--|---|
| Specific objective 2 | To Support crop production activities in Fonfuka   | - Provision and supply of agric chemical and fertilizers to farmers -Revitalised of farmers groups Provision of trainings and follow up to farmers on crop production -Creation of Fonfuka Branch of Farmers Bank | Delegation of<br>Agriculture and<br>Rural<br>Development      | Resources are adequately mobilised | Resource mobilization strategy in place.                                 | Delegation of<br>Agriculture and<br>Rural<br>Development                  |
| Result 2             | R2.1 Agric chemical and fertilizers provided to about 500farmers   | At least 500 farmers receive and use agric chemical and fertilizers  -Increase in the activities of   | Delegation of Agriculture and Rural Development Delegation of | adequately<br>mobilised            | Resource mobilization strategy in place.  Resource mobilization strategy | Delegation of<br>Agriculture and<br>Rural<br>Development<br>Delegation of |
|                      | 50farmers groups and<br>7crop pools are revitalised  | farmers groups -40 active farmers groups centered around the production of Maize, Beans, Soyer beans, Casava, Cocoa, oil Palms and Rice   | Agriculture and Rural Development                             | adequately<br>mobilised            | in place.  | Agriculture and Rural Development   |
|                      | R2.3 20 trainings organized for farmers on crop production and 100 follow up vists made to farmers farms | 20 trainings carried out with<br>farmers on crop production<br>and 100 follow up visits<br>made to farmers farms  | Delegation of<br>Agriculture and<br>Rural<br>Development      | Resources are adequately mobilised | Resource mobilization strategy in place.                                 | Delegation of<br>Agriculture and<br>Rural<br>Development                  |

|   | R2.4 Fonfuka<br>created and c                          | a Farmers Bank<br>constructed         | Fonfuka Farmer  |   | Delegation of<br>Agriculture and<br>Rural<br>Development | Resources<br>adequately<br>mobilised                        | are  | Resource m in place.       | nobilization strategy  | Agriculture Rural Development            | of<br>and<br>t |
|---|--|---------------------------------------|---|---|--|---|------|----------------------------|--|--|----------------|
| Specific objective 3                          | To Provide 4 facilities and in the munici              | infrastructure                        | 4 crop Storage  | 4 crop Storage house                                |  | Resources<br>adequately<br>mobilised                        | are  | Resource m in place.       | nobilization strategy  | _  | of<br>and      |
| Result 3                                      | R3.1 Storage constructed Kimbi, Buab                   | in Fonfuka,                           | Functional Sto<br>in Fonfuka, Ki<br>Buabua, Saff.                       | mbi,  | Delegation of<br>Agriculture and<br>Rural<br>Development | Resources<br>adequately<br>mobilised                        | are  | Resource m in place.       | nobilization strategy  | Delegation Agriculture Rural Development | of<br>and<br>t |
| Specific objective 4                          | To Carry out promotion ac crop production municipality | ctivities for                         | Annual Agric sh<br>farmers  |   | Delegation of<br>Agriculture and<br>Rural<br>Development | Resources<br>adequately<br>mobilised                        | are  | Resource m in place.       | nobilization strategy  | Delegation Agriculture Rural Development | of<br>and<br>t |
| Result 4                                      | R4.Annual A organized for                              |                                       | 1 Agric show he for farmers   |   | Delegation of<br>Agriculture and<br>Rural<br>Development | Resources<br>adequately<br>mobilised                        | are  | Resource m in place.       | nobilization strategy  | Delegation Agriculture Rural Development | of<br>and<br>t |
|   |  |                                       |   | T   | Activities   | Γ   | _    |                            | T  |  |                |
| For R1.1                                      | For R1.2   | For R1.3                              | For R1.4  | For R2.1  | For R2.2   | For R2.3  | ŀ    | For R2.4                   | For R3.1   | For <b>R4.1</b>                          | L              |
| 1.1.1Write<br>a request<br>to the<br>ministry | 1.2.1<br>Mobilisation<br>of the<br>communities         | 1.3.1Mobilisa tion of the communities | 1.4.1 Launch<br>tenders for<br>suppliers<br>equipments<br>and materials | 2.1.1. Sensitise population on the support scheme   | 2.2.1.<br>Mobilise<br>population                         | 2.3.1.<br>Sensitise<br>population<br>on training<br>farmers | req  | 1Make<br>uest to<br>uister | 3.3.1. Mobilisation of the communities   | 4.1.1. Sensitis population or Agric show |                |
| 1.1.2<br>Recruit<br>3staff                    | 1.2.2<br>Feasibility<br>studies                        | 1.3.2Feasibilit<br>y studies          | 1.4.2 Recruit<br>and engage<br>supplier                                 | 2.1.2<br>Identify<br>potential<br>beneficiarie<br>s | 2.2.2 Prepare<br>Group<br>registration<br>forms          | 2.3.2 Identify potential beneficiaries of the trainings     | of t | bilisation                 | 3.3.2<br>Feasibility<br>studies for<br>construction of<br>crop storage<br>facilities and<br>infrastructure | 4.1.2 Identify potential participants    | ,              |

|   | 1.2.3Launch<br>tenders for<br>construction<br>of 8 agric<br>post<br>buildings | 1.3.4Launch<br>tenders for<br>renovation of<br>agric post<br>building<br>Fonfuka | 1.4.3Supply of equipment           | 2.1.3Launch<br>tenders and<br>select<br>trainers<br>suppliers of<br>agric<br>chemical<br>and<br>fertilizers | 2.2.3<br>Administer<br>group<br>registration<br>forms | 2.3.3Launch<br>tenders and<br>select<br>trainers                          | 2.4.3. Feasibility studies  | 3.3.3Launch<br>tenders for<br>construction<br>crop storage<br>facilities and<br>infrastructure | 4.1.3 Prepare participants                   |  |
|---|---|--|------------------------------------|---|---|---|---|--|--|--|
|   | 1.2.4Select<br>and engage<br>contractor                                       | 1.3.4Select<br>and engage<br>contractor  | 1.4.4Receive equipment             | 2.1.4<br>receive<br>Supplies  |   | 2.3.4 Carry<br>out<br>20trainings   | 2.4.4Launch<br>tenders for<br>construction<br>of farmers<br>bank  | 3.3.4Select and engage contractor  | 4.1.4 Carry out<br>Agric show                |  |
|   | 1.2.5 Follow<br>up contract<br>implementati<br>on                             | 1.3.5Follow<br>up contract<br>implementatio<br>n                                 |                                    | 2.1.5<br>Distribute to<br>farmers   | 2.2.4 receive completed registration forms            | 2.3.5 Carry out 100Follow up and monitoring visits to support the farmers | 2.4.5 Select<br>and engage<br>contractor  | 3.3.5. Follow up contract implementatio n  | 4.1.5 Award prizes to best crop producers    |  |
|   | 1.2.6Receive<br>works   | 1.3.6Receive<br>works  |                                    | 2.1.6 Carry<br>out Follow<br>up and<br>monitoring   |   |   | 2.4.6. Follow<br>up contract<br>implementatio<br>n<br>2.4.7 Receive<br>works<br>2.4.8 Provide<br>bank capital | 3.3.6 Receive works  | and provide<br>support to 100<br>farmers     |  |
| ESTIMA<br>TED<br>COST:<br>21,000,00<br>0 for 3<br>years | ESTIMATE<br>D COST:<br>80,000,000   | ESTIMATE<br>D COST :<br>3,500,000  | ESTIMATE<br>D COST :<br>26,200,000 | ESTIMAT<br>ED COST :<br>30,000,000  | ESTIMATE<br>D COST :<br>1,500,000                     | ESTIMATE<br>D COST :<br>20,500,000  | ESTIMATE<br>D COST :<br>500,000,000   | ESTIMATED COST: 20,000,000   | ESTIMATED<br>COST:<br>10,000,000 per<br>year |  |

Table 37: Logical framework Women Empowerment and the family

| Strategy of the Ministry of Women Empowerment and the family |   | Indicator by level of strategy & source of verification Increase awareness on womens rights and improved participation in public life  |   | Assumptions The women are willing to get involved in activities | Indicator by level of strategy & source of verification  Increase in the number of women taking part in activities in the council area.  Delegation of Women Empowerment and the family |   |
|--|---|--|---|---|---|---|
| Level  | Formulation   | Indicators   | Source of verification  |   | Indicators  | Source of verification  |
| Vision,<br>Goal,<br>Global<br>Objective                      | Adequately empowered<br>women who enjoy their<br>social, economic, political<br>rights  | Number of Initiatives to promote women empowerment   |   | The population is adequately involved                           | Activities to promote Women Empowerment and the family  |   |
| Specific objective 1.  | To empower women economically and socially to reduce the level of gender disparity and discriminatory practices on the women. | - Women Empowerment centre in Fonfuka council area - grant and loan scheme to support women in Fonfuka Sub division - 5 fuctional literacy centres in Fonfuka sub division( Konene, Kimbi, Buabua Fonfuka, Sawi) Recruit more staff for the delegation | Council report Delegation of Women Empowerment and the family | Resources are adequately mobilised                              | Resource mobilization strategy in place.  | Delegation of Women Empowerment and the family Council reports. |
| Result 1   | R1.1 Women Empowerment centre and sub divisional delegation created and constructed in Fonfuka council area                   | A functional Women<br>Empowerment centre in<br>Fonfuka council area with<br>at least 2500 women<br>enrolled  | Council report Delegation of Women Empowerment and the family | Resources are adequately mobilised                              | Resource mobilization strategy in place.  | Delegation of Women Empowerment and the family Council reports. |

|  | R1.2 A grant and loan<br>scheme created to supp<br>women in Fonfuka Sub<br>division                        | ort  | a grant and loan scheme in<br>Fonfuka Sub division<br>supporting at least 3000<br>women to realize diverse<br>income generating<br>activities                   | Council report Delegation of Women Empowerment and the family  | Resources<br>adequately<br>mobilised   |                  | Resource in place.    | mobilization strategy | Delegation of<br>Women<br>Empowerment<br>and the family<br>Council reports. |
|--|--|--|---|--|--|------------------|-----------------------|-----------------------|---|
|  | R1.3 5 fuctional literacy cent<br>created in Fonfuka sub<br>division( Konene,Kimb<br>Buabua Fonfuka, Sawi) | tres<br>oi,  | 5 fuctional literacy centres<br>in Fonfuka sub division(<br>Konene,Kimbi, Buabua<br>Fonfuka, Sawi) with at<br>least 2500 women<br>enrolled                      | Council report Delegation of Women Empowerment and the family  | Resources<br>adequately<br>mobilised   |                  | Resource<br>in place. | mobilization strategy | Delegation of<br>Women<br>Empowerment<br>and the family<br>Council reports. |
|  | R1.4<br>5 staff recruited for the<br>delegation of women<br>empowerment                                    |  | Increase in number of staff by5 for the delegation  | Council report Delegation of Women Empowerment and the family  |  |                  | Resource<br>in place. | mobilization strategy | Delegation of Women Empowerment and the family Council reports.             |
|  |  |  |   | Activities   |  |                  |                       |                       |   |
|  | For R1.1   |  | <b>For R1.2</b>   |  | <b>For R1.3</b>  |                  |                       | For F                 | <b>21</b> 4   |
| pace pace pace pace pace pace pace pace                        |  |  | 101 1112  | 1 2 1 D  |  | •,• ,•           |                       | 1011                  | X1.1  |
|  |  | packa  | Preparation of sensitization ages on Women's grant scheerms of reference for benefit  | packages centres and   | paration of sensi<br>on functional lit<br>d terms of reference<br>of benefiting                          | teracy           | y                     | 1.4.1. 1Make reque    |   |
|  | s  | packa<br>and te                                      | Preparation of sensitization ages on Women's grant scho   | packages centres and participating fix 1.3.2 Mob   | paration of sensi<br>on functional lit<br>d terms of refere  | teracy<br>ence f | y<br>for              |                       | st to minister  |
| 1.1.2Feasibi   | lity studies  a tenders for a of Construction and of a Women   | packa<br>and te<br>1.2.2<br>meeti<br>1.2.3           | Preparation of sensitization ages on Women's grant scherms of reference for benefit Mobilisation of the women   | packages centres and participating fix 1.3.2 Mob meeting da  | paration of sensi<br>on functional lit<br>d terms of refere<br>ng /benefiting<br>ilisation of the v      | teracy<br>ence f | y<br>for              | 1.4.1. 1Make reque    | st to minister  |
| 1.1.2Feasibi 2.3.3Launch construction equipment of Empowerment | lity studies  a tenders for a of Construction and of a Women   | packa<br>and te<br>1.2.2<br>meeti<br>1.2.3<br>put in | Preparation of sensitization ages on Women's grant scheerms of reference for benefit Mobilisation of the women ng dates and venues carry out working sessions a | packages centres and participation of the packages centres and centres centres and centres centr | paration of sension functional lited terms of reference // benefiting illisation of the vates and venues | teracy<br>ence f | y<br>for              | 1.4.1. 1Make reque    | st to minister  |

| 1.1.6Receive works          | 1.2.6 Carry out Follow up beneficiaries | 1.3.6 Carry out Follow up trainees |                             |
|-----------------------------|---|------------------------------------|-----------------------------|
| ESTIMATED COST: 252,800,000 | ESTIMATED COST : 200,000,000            | ESTIMATED COST: 184,000,000        | ESTIMATED COST : 36,000,000 |
| Grand Total: 672,800,000    |   |                                    |                             |

Table 38: Logical framework Social Affairs

| Strategy of   | the Ministry of Social       | Indicator by level of strate | <b>-</b>       | Assumptions   | Indicator by level of strate        |                   |  |  |
|---------------|------------------------------|------------------------------|----------------|---|-------------------------------------|-------------------|--|--|
| Affairs       |                              | verification                 |                | The vulnerable  | verification                        |                   |  |  |
|               |                              | Increase empowern            |                | and marginalized  | Increase in the number of be        | nefiting from the |  |  |
|               |                              | participation in social a    | nd economic    | are willing to get  | delegation.                         |                   |  |  |
|               |                              | activities                   |                | involved in   | Delegation of <b>Social Affairs</b> |                   |  |  |
| Level         | Formulation                  | Indicators                   | Source of      | activities  | Indicators                          | Source of         |  |  |
|               |                              |                              | verification   |   |                                     | verification      |  |  |
| Vision,       | Promote the well being of    |                              |                | _   | The number of initiatives           | -Planning         |  |  |
| Goal,         | vulnerable and marginalized  | marginalized persons who     | Social Affairs | takes the   |                                     | document of the   |  |  |
| Global        |                              | receive support and whose    |                | promotion of the  | women                               | delegation        |  |  |
| Objective     |                              | situation is taken care of   |                | well being of   |                                     | -Reports of       |  |  |
|               |                              |                              |                | vulnerable and  |                                     | activities        |  |  |
|               |                              |                              |                | marginalized as priority  |                                     |                   |  |  |
| Specific      | To increase access to social | - A Social centre in         | Council report |   | Resource mobilization strategy      | Delegation of     |  |  |
| objective 1.  | services to the vulnerable   | Fonfuka -                    | Delegation of  | adequately  | in place.                           | Social Affairs    |  |  |
| objective 1.  | and marginalised             | -A support scheme for the    | Social Affairs | mobilised   | in place.                           | Council reports.  |  |  |
|               | and marginansed              | -Vulnerable and              |                |   |                                     | Council Topolto.  |  |  |
|               | •                            | marginalized                 |                |   |                                     |                   |  |  |
| Result 1      | R1.1 A Social centre         | A functional Social centre   | Council report | Resources are   | Resource mobilization strategy      | Delegation of     |  |  |
| Kesuit 1      | created and constructed in   | in Fonfuka                   | Delegation of  |   | in place.                           | Social Affairs    |  |  |
|               |                              |                              | Social Affairs | mobilised   | in place.                           | Council reports.  |  |  |
|               | Fonfuka and a social action  | social action centre in      | Social Milans  | moomsea   |                                     | council reports.  |  |  |
|               | centre in Buabua             | Buabua                       |                |   |                                     |                   |  |  |
|               | R1.2 A support scheme        | a support scheme for the -   | Council report | Resources are   | Resource mobilization strategy      | Delegation of     |  |  |
|               | created for the -Vulnerable  | Vulnerable and               | Delegation of  | adequately  | in place.                           | Social Affairs    |  |  |
|               | and marginalized             | marginalized that takes      | Social Affairs | mobilised   | in piace.                           | Council reports.  |  |  |
|               | and marginanzed              | care of the close to 3000    |                | moomsea   |                                     | council reports.  |  |  |
|               |                              |                              |                |   |                                     |                   |  |  |
|               |                              | vulnerable persons           | Activities     |   |                                     |                   |  |  |
|               | For                          | R1.1                         | Activities     | For R1.1  |                                     |                   |  |  |
|               | For                          | W1.1                         |                |   |                                     |                   |  |  |
| 231 Mobil     | isation of the communities   |                              |                | 1.1.1. Preparation of sensitization packages on support scheme for the Vulnerable and marginalized and terms of reference for |                                     |                   |  |  |
| 2.3.1. WIOUII | isation of the communities   |                              |                | for the -Vulnerable and marginalized and terms of reference for benefiting  |                                     |                   |  |  |
|               |                              |                              |                | ocheming  |                                     |                   |  |  |

| 2.3.2Feasibility studies   | 1.1.2 Mobilisation of the Vulnerable and marginalized fix meeting dates and venues |
|--|--|
| 2.3.3Launch tenders for construction of Construction Social centre in Fonfuka and social action centre in Buabua | 1.1.3 carry out working sessions and put in place Exco members                     |
| 2.3.4Select and engage contractor  | 1.1.4. Call for requests for grants  |
| 2.3.5. Follow up contract implementation   | Award grants   |
| 2.3.6Receive works   | Carry out Follow up beneficiaries  |
| ESTIMATED COST: 100,000,000  | ESTIMATED COST: 134,000,000  |
| Grand total 234,000,000  | 1  |

Table 39: Logical framework Small and Medium size enterprise

| Strategy of  | the Ministry of Small and                               | Indicator by level of strate           | egy & source of       | Assumptions       | Indicator by level of strate   | egy & source of     |
|--------------|---|--|-----------------------|-------------------|--------------------------------|---------------------|
| Medium siz   | e enterprise  | verification                           |                       | The population    | verification                   |                     |
|              |   | -Increased number of mid               | cro enterprises       | is willing to get | Increase in the number of po   |                     |
|              |   | -Development of Handicrafts and social |                       | involved in       | in production and transforma   | ation activities in |
|              |   | Economy                                |                       | activities        | the council are                | ea.                 |
|              |   |  |                       |                   | Delegation of Small and        | Medium size         |
|              |   |  |                       |                   | enterprise                     |                     |
| Level        | Formulation   | Indicators                             | Source of             |                   | <b>Indicators</b>              | Source of           |
|              |   |  | verification          |                   |                                | verification        |
| Vision,      | An enabling environment that                            | The number of persons who              | Statistics from       | Business persons  | Increase in the number of      | Statistics from     |
| Goal,        | promotes initiatives for local                          | invest in small and medium             | council,              | are willing to    | registered businesses          | taxation services,  |
| Global       | craft production and                                    | sized industries increases             | MINPMEESA             | declare their     |                                | council             |
| Objective    | transformation to boast                                 |  | and taxation services | activities        |                                |                     |
|              | employment creation around SMEs and private enterprises |  | services              |                   |                                |                     |
| Specific     | To promote and empower                                  | - 1handicraft centre in                | Council report        | Resources are     | Resource mobilization strategy | Delegation of       |
| objective 1. | the emergence of micro                                  | Fonfuka Council Area                   | Delegation of         | adequately        | in place.                      | Small and           |
| objective 1. | enterprises in the council                              | -Animators handicraft                  | Small and             | mobilised         | F                              | Medium size         |
|              | area.   | centre.                                | Medium size           |                   |                                | enterprise          |
|              | area.   | -Capacity building for                 | enterprise            |                   |                                | Council reports.    |
|              |   | craftsmen                              |                       |                   |                                |                     |
|              |   | -Annual exhibitions,                   |                       |                   |                                |                     |
|              |   | motivation and financial               |                       |                   |                                |                     |
|              |   | support to artist crafts men           |                       |                   |                                |                     |
|              |   | and innovators                         |                       |                   |                                |                     |
| Result 1     | R1.1  | a handicraft centre in                 | Council report        | Resources are     | Resource mobilization strategy | Delegation of       |
|              | 1handicraft centre created,                             | Fonfuka council area with              | Delegation of         | adequately        | in place.                      | Small and           |
|              | constructed and equipped                                | at least 250 persons                   | Small and             | mobilised         | •                              | Medium size         |
|              | in Fonfuka Council Area                                 | enrolled                               | Medium size           |                   |                                | enterprise          |
|              |   |  | enterprise            |                   |                                | Council reports.    |
|              |   |  |                       |                   |                                |                     |
|              | R1.2 Trainings organised                                | 10 trainings carried out               | Council report        | Resources are     | Resource mobilization strategy | Delegation of       |
|              | for craftsmen   | with at least 100 persons              | Delegation of         | adequately        | in place.                      | Small and           |
|              |   |  | Small and             | mobilised         |                                | Medium size         |
|              |   |  | Medium size           |                   |                                | enterprise          |
|              |   |  | enterprise            |                   |                                | Council reports.    |

| R1.3 Annual exhibition organized and artist cramen and innovators encouraged                                     |   | Council re<br>Delegation<br>Small<br>Medium<br>enterprise | of and size                                      | Resources<br>adequately<br>mobilised | are | Resource in place.               | mobilization strategy | Delegation Small Medium enterprise Council repo | of and size orts.          |
|--|---|---|--|--------------------------------------|-----|----------------------------------|-----------------------|---|----------------------------|
| R1.4 5 staff recruited for the Handicraft centre   | Increase in number of staff for the Handicraft centre | Council re<br>Delegation<br>Small<br>Medium<br>enterprise | of<br>and<br>size                                | Resources<br>adequately<br>mobilised | are | Resource in place.               | mobilization strategy | Delegation Small Medium enterprise Council repo | of<br>and<br>size<br>orts. |
| For R1.1   | For R1.2  | Activities  | 8  | For R1.3                             |     |                                  | For I                 | D1 /  |                            |
| 1.1.1. Mobilisation of the communities   | 1.1.1. Preparation of Training                        |   | 1.1.1. Sensitise population on Craft exhibitions |                                      |     | 1.1.1. 1Make request to minister |                       | r   |                            |
| 1.1.2Feasibility studies   | 1.1.2 Mobilisation of the craftsmen                   |   | 1.1.2 Identify potential participants            |                                      |     | pants                            | 1.1.2 Launch recru    | itment  |                            |
| 1.1.3Launch tenders for construction of construction and Equipping of 1handicraft centre in Fonfuka Council Area |   | 1.1.3   | 1.1.3 Prepare participants                       |                                      |     |                                  |                       |   |                            |
| 1.1.4Select and engage contractor  | 1.1.3 carry out trainings                             |   | 1.1.4. Carry out Craft exhibitions               |                                      |     |                                  | 1.1.3 Recruit staff   |   |                            |
| 1.1.5. Follow up contract implementation   |   |   | Award prizes to best producers                   |                                      |     | ·s                               |                       |   |                            |
| 1.1.6 Receive works  | Carry out Follow up beneficiaries                     | S   |  |                                      |     |                                  |                       |   |                            |
| ESTIMATED COST: 40,000,000   | ESTIMATED COST: 3,000,000                             |   | ESTIMATED COST: 10,000,000                       |                                      |     | ESTIMATED COST: 36,000,000       |                       |   |                            |
| Grand Total: 89,000,000  |   | •   |  |                                      |     |                                  |                       |   |                            |

Table 40: Logical framework Communication

| Strategy of | the Ministry of                 | Indicator by level of strat | egy & source of                             | Assumptions      | Indicator by level of strate                 | r by level of strategy & source of |  |
|-------------|---------------------------------|-----------------------------|---|------------------|--|------------------------------------|--|
| communica   | tion                            | verification                | 1   | The population   | verification                                 |                                    |  |
|             |                                 | Percentage increase in the  | number persons                              | is financially   | Percentage increase in the number of persons |                                    |  |
|             |                                 | using radio, TV, interne    | et, Fix phone                               | viable to        | owing radio, TV, internet, Fix phone council |                                    |  |
|             |                                 |                             |   | purchase and use | area.  |                                    |  |
|             |                                 |                             |   | equipment        | Delegation of comm                           | unication.                         |  |
| Level       | Formulation                     | Indicators                  | Source of                                   |                  | Indicators                                   | Source of                          |  |
|             |                                 |                             | verification                                |                  |  | verification                       |  |
| Vision,     | Link Fonfuka to the rest of the | Reception of radio, TV,     | DDMINCOM                                    | An antenna is in | Number of service providers                  | DDMINCOM                           |  |
| Goal,       | World                           | internet and telephone in   | Boyo  | Fonfuka          | Number of subscribers to the                 | Boyo                               |  |
| Global      |                                 | Fonfuka                     | Population                                  |                  | different services                           | Population                         |  |
| Objective   |                                 |                             |   |                  |  | Council                            |  |
| Specific    | To provide access to Radio      | Radio and TV reception      | io and TV reception DDMINCOMB Resources are |                  | Resource mobilization strategy               | DDMINCOM                           |  |
| objective   | and TV signals in the           |                             | oyo   | adequately       | in place.                                    | Boyo                               |  |
|             | council area.                   |                             | mol   |                  |  | Council Report                     |  |
| Result 1    | Transition                      | 1 Transition centre in      | -DDMINCOM                                   | Resources are    | Resource mobilization strategy               | DDMINCOM                           |  |
| Ttosair 1   | centre constructed in the       | Konene                      | Boyo  | adequately       | in place.                                    | Boyo                               |  |
|             | municipality                    | Honene                      | -field                                      | mobilised        |  | Council Report                     |  |
|             | mamerpanty                      |                             | observation                                 |                  |  | Country report                     |  |
| Specific    | To provide access to            | Community Telecentre in     | DDMINCOM                                    |                  | 85   | DDMINCOM                           |  |
| objective 2 | internet facilities and ICTs    | Fonfuka                     | Boyo  | adequately       | in place.                                    | Boyo                               |  |
|             | in Fonfuka                      |                             |   | mobilised        |  | Council Report                     |  |
| Result 2    | Telecentre constructed          | Availability of internet,   | DDMINCOM                                    |                  | Resource mobilization strategy               | DDMINCOM                           |  |
|             |                                 | ICTs and fix phone          | Boyo  | adequately       | in place.                                    | Boyo                               |  |
|             |                                 | services in the             |   | mobilised        |  | Council Report                     |  |
|             |                                 | municipality                |   |                  |  |                                    |  |
| Specific    | Permanent services of           | A staff of MINCOM in        | DDMINCOM                                    | Resources are    | Resource mobilization strategy               | DDMINCOM                           |  |
| objective 3 | MINCOM in Fonfuka               | Fonfuka.                    |   | adequately       | in place.                                    | Boyo                               |  |
|             |                                 |                             |   | mobilised        |  | Council Report                     |  |
| Result 3    | Staff recruited                 | Number of staff in the      | DDMINCOM                                    |                  | Resource mobilization strategy               | DDMINCOM                           |  |
|             |                                 | municipality.               |   | adequately       | in place.                                    | Boyo                               |  |
|             |                                 |                             |   | mobilised        |  | Council Report                     |  |
|             |                                 |                             | Activities                                  |                  |  |                                    |  |
|             | For R1.1                        | For R1.2                    |   | For R1.3         | For  | R1.4                               |  |

| -lobby for the project   | -lobby for project by mayor in MINPOSTEL                                   | -recruitment of staff   |                               |  |  |  |  |  |  |  |
|--|--|---|-------------------------------|--|--|--|--|--|--|--|
| -Feasibility studies   | -Feasibility studies   | -Lobby for community individuals to create a commercial/community radio |                               |  |  |  |  |  |  |  |
| -Launching of tenders -Award of contract for construction of the centre. | ard of contract for construction of -Launch of tenders -Award of contracts |   |                               |  |  |  |  |  |  |  |
| -Execution of projects   | -Execution   |   |                               |  |  |  |  |  |  |  |
| -Reception   | Reception  |   |                               |  |  |  |  |  |  |  |
| ESTIMATED COST :500,000,000  | ESTIMATED COST :100,000,000  | <b>ESTIMATED COST:</b> 1,4440,000                                       | ESTIMATED<br>COST :15,000,000 |  |  |  |  |  |  |  |
| Grand total: 629,440,000   |  |   |                               |  |  |  |  |  |  |  |

Table 41: Logical framework Employment and vocational training

| Strategy of  | the Ministry of                | Indicator by level of strate      | U                            | Assumptions              | Indicators of Assumption                 | s and source of              |
|--------------|--------------------------------|-----------------------------------|------------------------------|--------------------------|--|------------------------------|
| Employmen    | it and vocational training     | verification                      | 1                            | The target               | verification                             | 1                            |
|              |                                | Empowerment programs for          | or the reduction             | population               | Number of unemployed pe                  | rsons involved.              |
|              |                                | of unemployment in the population |                              | effectively              | Delegation of Employment                 | and vocational               |
|              |                                |                                   |                              | participates in          | training.                                |                              |
| Level        | Formulation                    | Indicators                        | Source of                    | the programes            | Indicators                               | Source of                    |
|              |                                |                                   | verification                 |                          |  | verification                 |
| Vision,      | 1 0                            | Number of programs and            | Council report               | Availability of          | Number of functional                     | . Council report             |
| Goal,        | 1 1 0                          | support mechanisms in place       | Delegation of                | funds                    | programs inplanted in the                | Delegation of                |
| Global       | the reduction of               |                                   | Employment                   |                          | municipality                             | Employment and               |
| Objective    | unemployment in the            |                                   | and vocational               |                          | Number of projects funded per            | vocational                   |
| Cassifia     | population in the Municipality | CAD/CM in Days Carls              | training.                    | <b>В</b> асаумаас ама    | year.                                    | training.  Delegation of     |
| Specific     | To foster capacity and skills  | - SAR/SM in Bum Sub               | Council report Delegation of | Resources are adequately | Resource mobilization strategy in place. | Delegation of Employment and |
| objective 1. | development in the             | division                          | Employment                   | mobilised                | in place.                                | vocational                   |
|              | unemployed through the         | - NEF Boyo Divisional             | and vocational               | moomsed                  |  | training                     |
|              | creation of training           | levels                            | training                     |                          |  | Council reports.             |
|              | institutions                   | -Identification and support       |                              |                          |  |                              |
|              |                                | beneficiaries through             |                              |                          |  |                              |
|              |                                | PIAASI                            |                              |                          |  |                              |
|              |                                | -Construction of Sub              |                              |                          |  |                              |
|              |                                | divisional office in Bum          |                              |                          |  |                              |
|              |                                | -Functional Youths groups         |                              |                          |  |                              |
|              |                                | - Training and Vocational         |                              |                          |  |                              |
|              |                                | centre in Fonfuka                 |                              |                          |  |                              |
| D 1.4        | 7.1.6.7.7.67.5                 | - Trainers and animators          | G 11                         | 70                       | D 131                                    | D 1                          |
| Result 1     | R1.1 SAR/SM constructed        | 1 SAR/SM in Bum Sub               | Council report               |                          | Resource mobilization strategy           | Delegation of                |
|              | in Bum Sub division            | division                          | Delegation of                | adequately mobilised     | in place.                                | Employment and               |
|              |                                |                                   | Employment and vocational    | moonised                 |  | vocational<br>training       |
|              |                                |                                   | training                     |                          |  | Council reports.             |
|              |                                |                                   | uaming                       |                          |  | Council Teports.             |

|                       |                    |  |  | training Activities   |  |     |   | Council reports.  |
|-----------------------|--------------------|--|--|---|--|-----|---|---|
|                       | Bum                |  | trainers and 2 animators)  | Employment and vocational                                       | mobilised                              |     |   | vocational<br>training  |
|                       |                    | sional office in   | divisional office in Bum(3   | Delegation of   | adequately                             |     | in place.                               | Employment and  |
|                       | R2. 5 sta          | ff recruited for the   | 5 staff for the Sub  | Council report  |  | are | Resource mobilization strateg           |   |
|                       | equipped           |  |  | Employment<br>and vocational<br>training                        | mobilised                              |     |   | vocational<br>training<br>Council reports.                                      |
|                       | Bum con            | o divisional office<br>estructed and                           | Functional Sub divisional office in Bum  | Council report Delegation of                                    | adequately                             | are | Resource mobilization strategin place.  | Employment and  |
| Specific objective 2. | Sub divis          | e and Empower the sional delegation of nent and vocational Bum | -Sub divisional delegation<br>office of Employment and<br>vocational training Bum<br>-5staff (3 trainers and 2<br>animators) | Council report Delegation of Employment and vocational training | Resources a<br>adequately<br>mobilised | are | Resource mobilization strates in place. | y Delegation of<br>Employment and<br>vocational<br>training<br>Council reports. |
|                       |                    | organized into<br>c pool groups                                | 10 youth groups  | Council report Delegation of Employment and vocational training | Resources adequately mobilised         | are | Resource mobilization strates in place. | y Delegation of Employment and vocational training Council reports.             |
|                       |                    | provided to<br>aries through                                   | 50 youths benefiting from<br>the PIAASI Support<br>Scheme  | Council report Delegation of Employment and vocational training | Resources a<br>adequately<br>mobilised | are | Resource mobilization strateg in place. | y Delegation of Employment and vocational training Council reports.             |
|                       | - NEF cr<br>levels | eated at Divisional  | NEF in Fundong   | Council report Delegation of Employment and vocational training | Resources a<br>adequately<br>mobilised | are | Resource mobilization strates in place. | y Delegation of Employment and vocational training Council reports.             |
|                       |                    | and Vocational onstructed in                                   | 1Training and Vocational centre in Fonfuka   | Council report Delegation of Employment and vocational training | Resources a<br>adequately<br>mobilised | are | Resource mobilization strates in place. | y Delegation of Employment and vocational training Council reports.             |

|   |   | 1.3.1Make a request to                    | 1.4.1 Sensitisation                         | 1.5.1   | 2.1.1. Mobilisation   |                               |
|---|---|---|---|---|---|-------------------------------|
| 1.1.1. Mobilisation of the communities                                      | 2.2.1. Mobilisation of the communities  | the Minister                              | of the population                           | Sensitisation and mobilization of the population    | of the communities  | 2.2.1Make request to minister |
| 1.1.2Feasibility studies  | 2.2.2Feasibility studies  | 1.3.2 Rent office space                   | 1.4.2 Selection of beneficiaries            | 1.5.2 Preparation of registration forms             | 2.1.2Feasibility studies  | 2.2.2 Launch recruitment      |
| 1.1.3Launch tenders<br>for Construction of<br>SAR/SM in Bum<br>Sub division | 2.2.3Launch tenders<br>for Construction of<br>Training and<br>Vocational centre in<br>Fonfuka | 1.3.3 Equip office space and deploy staff | 1.4.3 Training of beneficiaries             | 1.5.3<br>Administration<br>of registration<br>forms | 2.1.3Launch<br>tenders for<br>Construction and<br>equipment of Sub<br>divisional office in<br>Bum |                               |
| 1.1.4Select and engage contractor   | 2.2.4Select and engage contractor   |   | 1.4.4 Provision of support to beneficiaries | 1.5.4 Collection of filled forms                    | 2.1.4Select and engage contractor   | 2.2.3 Recruit staff           |
| 1.1.5. Follow up contract implementation                                    | 2.2.5. Follow up contract implementation  |   | 1.4.5 Follow up of beneficiaries            | 1.5.5 Training of groups                            | 2.1.5. Follow up contract implementation  |                               |
| 1.1.6Receive works  | 2.2.6Receive works  |   |   | 1.5.6 Follow up of groups                           | 2.1.6Receive works  |                               |
| ESTIMATED   | ESTIMATED   | ESTIMATED                                 | ESTIMATED                                   | ESTIMATED   | ESTIMATED   | ESTIMATED                     |
| COST:   | COST:   | COST:                                     | COST:                                       | COST:   | COST:   | COST:                         |
| 20,000,000  | 20,000,000  | 5,000,000                                 | 50,000,000                                  | 2,000,000   | 35,500,000  | 27,000,000                    |
| <b>Grand total 159,000</b>  | ,000  |   |   |   |   |                               |

Table 42: Logical framework Youth Affairs

| Strategy of<br>Affairs                  | the Ministry of Youth  | Indicator by level of strate verification Percentage increase in the   | 1  | Assumptions Youths are ready to become            | Indicator by level of strate verification Percentage increase in the nu  | 1  |
|---|--|--|--|---|--|--|
|   |  | youths in economic   |  | financially viable                                | independent youths per council area.  DD MINJEUN Report.   |  |
| Level                                   | Formulation  | Indicators   | Source of verification                     |   | Indicators   | Source of verification                       |
| Vision,<br>Goal,<br>Global<br>Objective | Empowering youths to become intellectual and economically viable.  | Number of economically dependent youths.   | Delegation of<br>Youth Affairs             | The youths take a keen interest in the activities | Number of youths involved<br>in economic activities<br>executed within the council<br>area by Delegation of Youth<br>affairs and its programes | Delegation of Youth affairs.                 |
| Specific objective 1.                   | To organise the youths, increase knowledge and awareness on the services of the delegation of Youth Affairs                                | -10Sensitization meetings on<br>the delegation and it's<br>activities services and<br>opportunities such as (<br>PAJER-U, PIFMAS)<br>-Creation of 5 youths<br>Associations in Fonfuka<br>with Empowering<br>objectives | Council report Delegation of Youth Affairs | Resources are adequately mobilised                | Resource mobilization strategy in place.   | Council reports.                             |
| Result 1                                | R1.1 10 sensitization meetings on the delegation and it's activities services and opportunities such as ( PAJER-U, PIFMAS) are carried out | -Number of meetings that hold -Number of youths who attend the meetings -At least 10 sensitization meetings hold with at least 5,000 youths brought together   | Council report Delegation of Youth Affairs | Resources are adequately mobilised                | Resource mobilization strategy in place.   | Council reports. Delegation of Youth Affairs |
|   | R1.2 5 youths Associations created in Fonfuka with Empowering objectives   | 5 functional youths<br>Associations in Fonfuka   | Council report Delegation of Youth Affairs | Resources are adequately mobilised                | Resource mobilization strategy in place.   | Council reports. Delegation of Youth Affairs |

| Specific objective 2 | To Create and Empower the<br>Sub divisional delegation of<br>Employment and vocational<br>training Bum with<br>infrastructure and facilities | -A Sub Divisional Delegation of Youth Affairs in Fonfuka -A stadium in Fonfuka council areaA multi purpose - municipal leisure centre -A functional vocational centers /Schools in Fonfuka | Council report Delegation of Youth Affairs | Resources are adequately mobilised | Resource mobilization strategy in place. | Council reports. Delegation of Youth Affairs  |
|----------------------|--|--|--|------------------------------------|--|---|
| Result 2             | R2.1 A Sub Divisional Delegation of Youth Affairs created and constructed in Fonfuka   | 18 youths instructors Office and youth animation equipment A Sub Divisional Delegation of Youth Affairs in Fonfuka   | Council report Delegation of Youth Affairs |                                    | Resource mobilization strategy in place. | Council reports. Delegation of Youth Affairs  |
|                      | R2.2 A stadium constructed in Fonfuka council area.  | 1 stadium in Fonfuka<br>council area.  | Council report Delegation of Youth Affairs | Resources are adequately mobilised | Resource mobilization strategy in place. | Council reports. Delegation of Youth Affairs  |
|                      | R2.3 A multi purpose -<br>municipal leisure centre<br>including a library, and ITC<br>centre with 10 computers<br>constructed                | A multi purpose -<br>municipal leisure centre<br>with a library, and ICT<br>centre with 10 computers.  | Council report Delegation of Youth Affairs | Resources are adequately mobilised | Resource mobilization strategy in place. | Council reports. Delegation of Youth Affairs  |
|                      | R2.4 A functional vocational centers /Schools created in Fonfuka   | 1 functional vocational centers in Fonfuka   | Council report Delegation of Youth Affairs |                                    | Resource mobilization strategy in place. | Council reports.  Delegation of Youth Affairs |
|                      | R2.5<br>18 youths instructors<br>recruited for Bum   | Increase in number of youth instructors to 18 for Bum  | Council report Delegation of Youth Affairs | Resources are adequately mobilised | Resource mobilization strategy in place. | Council reports. Delegation of Youth Affairs  |
|                      | R2.6 Office and youth animation equipment supplied   | 2 Inscription boards, 2 Public Address systems, 1 projector, and 1 compound Generator to the office in Fonfuka   | Council report Delegation of Youth Affairs | Resources are adequately mobilised | Resource mobilization strategy in place. | Council reports.  Delegation of Youth Affairs |

|  |  |  | Activ  | rities  |   |   |  |
|--|--|--|--|---|---|---|--|
| For R1.1   | For R1.2   | For R2.1   | For R2.2   | For R2.3  | For R2.4  | For R2.5                                      | For R2.6   |
| 1.1.1. Preparation of sensitization packages                           | 2.2.1. Mobilisation of the communities                                 | 2.3.1. Mobilisation of the communities   | 2.3.1. Mobilisation of the communities   | 2.3.1. Mobilisation of the communities  | 2.3.1. Mobilisation of the communities  | 2.2.1Make request to minister                 | 3.1.1Launch<br>tenders for supply<br>of Office and youth<br>animation<br>equipment |
| 1.1.2 Mobilisation of the communities and fix meeting dates and venues | 2.2.2 Preparation and production of registration forms                 | 2.3.2Feasibility studies   | 2.3.2Feasibility studies   | 2.3.2Feasibility studies  | 2.3.2Feasibility studies  | 2.2.2 Launch recruitment                      | 3.1.2Recruit and engage supplier   |
| 1.1.3 Carry out sensitisation  | 2.2.3 Sensitisation and Administration of registration forms to youths | 2.3.3Launch<br>tenders for<br>construction of<br>Sub Divisional<br>Office Youth<br>affairs Fonfuka | 2.3.3Launch<br>tenders for<br>construction of<br>Municipal<br>Stadium<br>Fonfuka | 2.3.3Launch<br>tenders for<br>construction of a<br>multi purpose -<br>municipal leisure<br>centre | 2.3.3Launch<br>tenders for<br>construction of<br>vocational centers<br>in Fonfuka | enders for construction of cocational centers |  |
| 1.1.4 Evaluate the events  | 2.2.4 Collection of filled forms                                       | 2.3.4Select and engage contractor  | 2.3.4Select and engage contractor  | 2.3.4Select and engage contractor   | 2.3.4Select and engage contractor   | staff   |  |
| 1.1.5. Carry out<br>Follow up  | 2.2.5. Preparation of Youth Data base                                  | 2.3.5. Follow up contract implementation 2.3.6Receive works  | 2.3.5. Follow<br>up contract<br>implementation<br>2.3.6Receive<br>works          | 2.3.5. Follow up contract implementation 2.3.6Receive works                                       | 2.3.5. Follow up contract implementation 2.3.6Receive works                       |   | 3.1.4Receive equipment   |
| ESTIMATED  | ESTIMATED  | <b>ESTIMATED</b>   | <b>ESTIMATED</b>   | <b>ESTIMATED</b>  | ESTIMATED   | <b>ESTIMATED</b>                              | ESTIMATED  |
| COST:  | COST:  | COST:  | COST:  | COST:   | COST:   | COST:   | COST:  |
| 3,000,000<br>Grand Total: 294.60                                       | 1,000,000  | 25,500,000   | 100,000,000  | 75,000,000  | 20,000,000  | 57,600,000                                    | 2,500,000  |

Grand Total: 294,600,000

Table 43: Logical framework Sports and Physical Education

| Strategy of the Ministry of Sports and Physical Education |   | Indicator by level of strate   | 00   | _   | Indicator by level of strategy & source of verification  |  |  |
|---|---|--|--|---|--|--|--|
| rnysicai Ed   | ucauon  | verification Percentage increase in the persons taking part in Spo   | he number of   | The population is willing to get involved in leisure activities                 | Increase in the number of pe<br>in sporting activities in the<br>Delegation of Sports and Ph     | rsons taking part<br>e council area.                                     |  |
| Level   | Formulation   | Indicators   | Source of  |   | Report.  Indicators  | Source of  |  |
| Level   | Formulation   | indicators   | verification   |   | indicators   | verification   |  |
| Vision,<br>Goal,<br>Global<br>Objective                   | Organization and supporting of sporting events to improve the participation youths and the population in general in sporting activities | activities organized<br>Number and type of   | Sports and physical  | The delegation takes the promotion of Sports and physical education as priority | The number of initiatives taken Number of partnerships established Amount of resources allocated | -Planning document of the delegation -Reports of activities              |  |
| Specific objective 1.                                     | To create sporting infrastructure and organize and animate activities in Fonfuka Council Area   | - 10community play<br>grounds<br>- a sport and Physical<br>Education center<br>- 3 sport Animators<br>-Organization of holiday<br>youth<br>activities/competitions for<br>youths in all the villages<br>in Fonfuka council.<br>-Youth groups | Council report Delegation of Sports and physical education |   | Resource mobilization strategy in place.   | Delegation of<br>Sports and<br>physical<br>education<br>Council reports. |  |
| Result 1  | R1.1<br>10community play grounds<br>are created and opened up<br>of in Fonfuka Council Area   | -Increase in number of community playgrounds -10community play grounds in 10 villages in Fonfuka   | Council report Delegation of Sports and physical education | adequately  | Resource mobilization strategy in place.   | Delegation of<br>Sports and<br>physical<br>education<br>Council reports. |  |
|   | R1.2A sport and Physical<br>Education center<br>constructed in Fonfuka  | 1 sport and Physical<br>Education center Fonfuka   | Council report Delegation of Sports and physical education | adequately  | Resource mobilization strategy in place.   | Delegation of<br>Sports and<br>physical<br>education<br>Council reports. |  |

|   | R1.3 3 sport Anima for Fonfuka  R 1.4 Youth gr formed and an Fonfuka counce  R 1.5 Holiday activities/comporganized for youth evillages in | roups are imated in cil area youth petitions youths in all       | Increase in number sports animators from 3 in Fonfuka  10 functional Your groups and clubs in Fonfuka council and Annual Holiday accounts and the sport of the sp | th<br>in  | physical education Council report Delegation of | Resouradequa mobili  Resouradequa mobili  Resouradequa mobili | rces are ately sed  | Resource mobilization in place.  Resource mobilization in place.  Resource mobilization in place. | strategy   | Delegation Sports physical education Council repo Delegation Sports physical education Council repo Delegation Sports physical education Sports physical education education | of<br>and |
|---|--|--|--|---|---|---|---|---|--|--|-----------|
|   | council.   | 1 omaka  |  | education   |   |   |   |   | Council repo   | orts.  |           |
| For                                     | r R1 1   | F  | or R1.2  |   | Activities For R1.3                             |   |   | For R1.4  |  | For R1.5   |           |
|   | 1.1.1. Mobilisation of the communities  1.2.1. Mobilis communities   |  |  | 2.2.1Make request to minister  2.2.2 Launch recruitment |   | ter   | 1.1.1. Preparation of sensitization packages and terms of reference for Youth groups  1.1.2 Mobilisation of the communities and fix meeting dates |   | 1.1.1. Preparation of sensitization packages and terms of reference for Holiday activities 1.1.2 Mobilisation of the communities and fix |  | r         |
| 2.3.3Launch creation of 10 play grounds | community  | 1.2.3Launch to<br>construction of<br>Physical Educastadium Fonfu | f 1 sport and ation center and   |   |   |   | and venues 1.1.3 Admir  | nister forms  |  | r of activities  | ries      |
| 2.3.4Select ar                          | nd engage  | 1.2.4Select and  | d engage contractor  | 2.2.3 Re  | cruit staff                                     |   | 1.1.4 collect   | 1.1.4 collect filled forms  |  | 1.1.4 Award prizes   |           |
|   | 2.3.5. Follow up contract implementation implementation  |  |  |   |   |   | 1.1.5. Carry  | out Follow up   | 1.1.5. C   | Carry out Follo  | ow up     |
| 2.3.6Receive                            |  | 1.2.6Receive   | works  |   |   |   |   |   |  |  |           |
| ESTIMATEI 3,000,000                     | ESTIMATED COST:  |  | COST:  | ESTIMA<br>21,600,0                                      | ATED COST :<br>000                              |   | ESTIMATE 2,500,000  | ED COST :   | ESTIM<br>12,000,   | ATED COST<br>000   | :         |
| <b>Grand Tota</b>                       | al: 204,000,000  | •  |  | •   |   |   | •   |   | ı  |  |           |

Table 44: Logical framework forestry and wild life

| Strategy of and wild lif                | the Ministry of forestry<br>e.  | Indicator by level of strat<br>verification<br>Increase awareness on the        | n   | Assumptions The population is willing to get                    | Indicator by level of strate verification increase in the number of pe | 1   |
|---|---|---|---|---|--|---|
|   |   | forest and wildlife p   | 1   | involved in the   | in the activities in the c   |   |
|   |   |   |   | activities  | Divisional Delegatio   |   |
| Level                                   | Formulation   | Indicators  | Source of verification                        |   | Indicators   | Source of verification                    |
| Vision,<br>Goal,<br>Global<br>Objective | Existing forest and wild life sustainably managed                                   | -Presence of wild animal<br>in the reserve<br>-Forest reserve<br>-trees species | Delegation reports, council reports           | -Technical staff,<br>Resources<br>mobilised                     | Resource mobilization strategy in place.                               | Delegation<br>reports, council<br>reports |
| Specific objective 1                    | Inventory of natural forest and wild life resources                                 | All the species in the council are known.                                       | Council and delegation reports                | -Trained<br>Personnel<br>-support staff                         | Resource mobilization strategy in place.                               | Delegation<br>reports, council<br>reports |
| Result 1                                | the number of forest and wild life species known in the council area are identified | List of the species available   | Delegation and council report                 | -Trained<br>Personnel<br>-support staff                         | Resource mobilization strategy in place.                               | Delegation<br>reports, council<br>reports |
| Specific objective 2                    | Conservation of the forest resources  | The legal exploitation of forest  | Permits<br>,delegation and<br>council reports | Organise<br>sensitization<br>meeting<br>-resources<br>mobilised | Resource mobilization strategy in place. Number of meetings            | Delegation<br>reports, council<br>reports |
| Result 2                                | Make many controlled(impromptu control) - council and communities forests created   | -Number of control s<br>-Number of protected<br>areas(3) communities<br>forest  | -Reports                                      | Resources<br>mobilised  | Resource mobilization strategy in place.                               | Delegation<br>reports, council<br>reports |
| Specific objective 3                    | Wild life protection  | -protection of reserve<br>-promote game<br>farming(16)                          | Number of reserve and game farming            | Trained personnel -resources mobilised                          | Resource mobilization strategy in place.                               | Delegation<br>reports, council<br>reports |

| Result 3             | -The reserve controlled -Anti poaching committee put in place in the villages | 15 control fire tracing around the reserve 04 committees put in place around the reserve | Reports(counce delegation)    | involved in place.  |            | obilization strategy     | Delegation reports, reports | on<br>council     |
|----------------------|---|--|-------------------------------|---|------------|--------------------------|-----------------------------|-------------------|
| Specific objective 4 | Re a forestation  | Installation of 05 nurseries of 5000 seedlings each                                      | Reports(councidelegation)     | ncil, Provide polytilen pots and seeds to the population -value species Resource more in place. |            | obilization strategy     | Delegation reports, reports | on<br>council     |
| Result 4             | Trees are nursed and planted  | 20 plantations of at least<br>1000 trees created   | 20 plantation created reports | ions The population is Activities   |            | to promote on            |                             | and<br>on reports |
|                      |   |  | Activities                    |   |            |                          |                             |                   |
|                      | For R1.1  | For R1.2   |                               | For R1.3  |            | For                      | R1.4                        |                   |
| Develop for          | ms  | 03 community forest  |                               | Promotion of 16 game farming  |            | Reafforestation          |                             |                   |
| Administer           | forms   | Carry out 12 controls  |                               | Tomotion of 10 game   | rammig     | 05 nurseries of 5        | 000 seed                    | lings             |
| Analyse form         | ms  |  | 4                             | Creation of reserve   |            | 25000 seedlings          |                             |                   |
| Create 07 in         | ventories   |  |                               | Securisation of the restracing  | erve, fire | Mass planting of         | trees                       |                   |
|                      |   |  |                               | Follow up   |            | Follow up                |                             |                   |
| ESTIMATI             | ED COST : 21,000,000 frs  | ESTIMATED COST :3,00   | 1040 404040                   | ESTIMATED COST<br>16,000,000 frs  | :          | ESTIMATED (1,400,000 frs | COST:                       |                   |
| Grand total          | 1: 41,400,000frs  |  |                               |   |            |                          |                             |                   |

Table 45: Logical framework Labour and social security

| Strategy of the Ministry of Labour and social security |   | Indicator by level of strat<br>verification  |   | Assumptions   | Indicator by level of strate<br>verification |                        |
|--|---|--|---|---|--|------------------------|
| Level  | Formulation   | Indicators   | Source of verification  |   | Indicators                                   | Source of verification |
| Vision,<br>Goal,<br>Global<br>Objective                | Sufficient awareness on labour laws   | Number of persons aware of labour laws   | MINTSS  | Stable government policy                              | Government policy in favour of workers       | MINTSS                 |
| Specific objective                                     | Create a data base establishment Carryout an inventory on existing private establishments | Number of establishments   | Council reports   | Permanent council existing                            | Data base                                    | MINTSS                 |
| Result 1   | First-hand information on existing structures is obtained                                 | A data base of existing structures Number of establishment   | Establishment of visit reports                                    | Openness of employers                                 | Reports of visits to establishments          | MINTSS                 |
| Specific objective 2                                   | Employers and employees are covered with social security Census of workers                | -Number of structures identified -Number of workers  | Reports from established visits                                   | Registration of<br>workers<br>Follow up by<br>service | Number of CNPS booklets                      | MINTSS                 |
| Results 2  | Awareness on rights and responsibilities of workers and employers is created.             | -Number of structures identified -Number of workers  | Visit reports   | Staff of the delegation go out to sensitise           | Reports of meetings                          | MINTSS                 |
| Specific objective 3                                   | Study working population/<br>ensure that rights of<br>pensioners are being<br>respected   | -Number of workers on retirement   | Reports from<br>established<br>visit/MINEFOP                      | Workers are registered                                | Testimonies from beneficiaries               | MINTSS                 |
| Results 3  | Retired workers/ victims of work accidents are treated fairly                             | -Number of workers on<br>retirement benefiting from<br>the scheme<br>-Number of victims on<br>work accidents | -Industrial<br>accident<br>declarations<br>-Retirement<br>notices | Workers are registered                                | Testimonies from beneficiaries               | MINTSS                 |

| Specific                                | Carry out regular            | Number of establishments       | Visit exports       |      | Workers                          | are   | 1            |           | visits   | to    | MINTSS          |
|---|------------------------------|--------------------------------|---------------------|------|----------------------------------|-------|--------------|-----------|----------|-------|-----------------|
| objective 4                             | establishment visit and      |                                |                     | nion | registered                       |       | establishmer | its       |          |       |                 |
|   | ensure calm social climate   |                                | reports             |      |                                  |       |              |           |          |       |                 |
| Result 4                                | Improved productivity and    | Number of establishments       | •                   | rom  | •                                | of    | Number of    |           | jobs     | and   | MINTSS          |
|   | creation new establishments  |                                | visits              | •    | resources                        |       | employment   |           |          |       |                 |
|   |                              |                                |                     | nion |                                  |       |              |           |          |       |                 |
| Specific                                | Settle labour disputes       | Number of establishment        | reports -Individual |      | The cases                        | are   | Case files   |           |          |       | MINTSS          |
| -                                       | Settle labour disputes       |                                | complaints          |      | reported                         | are   | Case files   |           |          |       | MIINISS         |
| objective 5                             |                              | Number of disputes             | -Collective         |      | reported                         |       |              |           |          |       |                 |
|   |                              |                                | complains           |      |                                  |       |              |           |          |       |                 |
| Result 5                                | Provision of job             | Number of establishments       | Individual/co       | olle | The cases                        | are   | Case files   |           |          |       | MINTSS          |
|   | satisfaction/good            | Number of disputes             | ctive complain      | ints | reported                         |       |              |           |          |       |                 |
|   | relationships within         | •                              |                     |      |                                  |       |              |           |          |       |                 |
|   | working environment          |                                |                     |      |                                  |       |              |           |          |       |                 |
|   |                              |                                | Activities          |      |                                  |       |              |           |          |       |                 |
|   | For R1.1                     | For R1.2                       |                     |      | For I                            | R1.3  |              |           |          | For   | R1.4            |
|   |                              | Carry out Awareness on the     | rights and          | Dott | ter treatment o                  | f vio | etime of     | Follo     | w up to  | o imj | prove           |
| Compile an                              | Inventory /census of workers | •                              | rights and          |      |                                  |       |              | produ     | uctivity | and   | creation of new |
|   |                              | responsibilities of workers in |                     | mac  | industrial accidents/pensioneers |       | ansioneers   | struc     | ture     |       |                 |
| ESTIMATI                                | ED COST :5,000,000frs        | ESTIMATED COST :10,000,000frs  |                     | EST  | ESTIMATED                        |       |              | ESTIMATED |          |       |                 |
| LSTIMATI                                | ED COST .5,000,000ITS        | ESTIMATED COST :10,            | 000,000118          | CO   | ST :2,000,000                    | )frs  |              | COS       | T :5,00  | 00,00 | 00frs           |
| Grand total                             | Grand total: 24,000,000      |                                |                     |      |                                  |       |              |           |          |       |                 |
| _ : ::== :: : : : : : : : : : : : : : : | . , ,                        |                                |                     |      |                                  |       |              |           |          |       |                 |

Table 46: Logical framework Urban development and housing

| Strategy of                             | the Ministry of Urban nt and housing   | Indicator by level of strat<br>verification   | egy & source of   | Assumptions                                | Indicator by level of strate<br>verification                 |  |
|---|--|---|---|--|--|--|
| Level                                   | Formulation  | Indicators  | Source of verification                                    |  | Indicators   | Source of verification                   |
| Vision,<br>Goal,<br>Global<br>Objective | To bring urban development<br>under control and improve<br>the surrounding and living<br>conditions of urban<br>communities in Fonfuka | -Organize layout of<br>houses, roads<br>-Well equip health centres  | Urban<br>development<br>reports                           | Funds available                            | Number of infrastructure projuct funded per year             | DDMINDUH                                 |
| Specific objective                      | Create and maintain urban infrastructure in Fonfuka council area   | 30 Public taps,<br>1 motor park<br>1 market   | Reports /documentation in divisional delegation of MINDUH | Assistance from councils available funds   | Number of taps in good<br>state;good motor parkand<br>market | DDMINDUH<br>Fonfuka council<br>documents |
| Result 1                                | 3 public toilets, 1 motor park are build within Fonfuka urban space  | 3 public toilets ,1 motor park in Fonfuka   | DDMINDUH<br>Report, Fonfuka<br>documentation              | Funds available                            | Number of functional constructed taps                        | DDMINDUH<br>Fonfuka council<br>documents |
| Specific objective 2                    | Improve access to urban services in Fonfuka council  | -rehabilitated roads<br>-major sign boards  | DDMINDUH<br>Report, Fonfuka<br>documentation              | Available means                            | Number of accessible motorable earth roads                   | DDMINDUH<br>Fonfuka council<br>documents |
| Result 2                                | 6km of existing earth road rehabilitated within 3years   | 6km of rehabilitated earth roads Grading and opening up of market space 10 sign boards to important urban structure | DDMINDUH<br>Report, Fonfuka<br>documentation              | rehabilitated<br>roads/good sign<br>boards | Number of infrastructure projects funded and executed        | DDMINDUH<br>Fonfuka council<br>documents |
| Specific objective 3                    | Control the occupation of urban land   | Production of a good plan;<br>a new layout  | Divisional<br>delegation of<br>MINDUH<br>Reports          | Existence of master plan                   | Consult divisional delegation of MINDUH/Fonfuka council      | DDMINDUH<br>Fonfuka council<br>documents |
| Result 3                                | New layouts created and a master plan of the council area produced   | Master plan At least 3 New layouts  | Reports of<br>DDMINDUH                                    | Total number of building plots             | Consult documents on plots and land use                      | DDMINDUH<br>Fonfuka council<br>documents |

| Specific objective 4   | Create municipal cer with modern facilitie              | s        | Existence of municipal cemetery in Fonfuka       | DDMINDUH<br>Council reports         | Availability land  |        | Land for municipal co          | ·         | DDMINDUH<br>Fonfuka council<br>documents |
|------------------------|---|----------|--|-------------------------------------|--|--------|--------------------------------|-----------|--|
| Result 4               | Corpses are adequate disposed                           | ely      | Fencing 1ha of land around the cemetery,1 mosque | Reports of DDMINDUH Council reports | respects the   | law    | Effective use of the c         | emetery   | DDMINDUH<br>Fonfuka council<br>documents |
| Specific objective 5   | Waste management(and treatment)                         | control  | Absence of refuse along the streets              | Reports of DDMINDUH Council reports | The popurespects the sanitation measures Council is a involved | proper | Clean council area             |           | DDMINDUH<br>Fonfuka council<br>documents |
| Result 5               | Waste evacuation tip<br>and waste cans are<br>purchased | per      | 250 trash cans 1 tipper for refuse evacuation    | Reports of DDMINDUH Council reports | Availability resources   | of     | of Resource mobilization start |           | DDMINDUH<br>Fonfuka council<br>documents |
|                        |   |          |  | Activities                          |  |        |                                | _         |  |
|                        | For R1  |          | For R2   | For R.                              | 3  |        | For R4                         |           | Fro R 5                                  |
| Launch tende           | ers   | Launch   | tenders  | Select site                         |  | Select | site                           | Launch t  | enders                                   |
| Select contrac         | etor  | Select c | ontractor  | Launch tenders                      |  | Launc  | ch tenders                     | Select co | ontractor                                |
| Award contra 3 toilets | ect for construction of                                 | Award o  | contract for work on 6km of                      | Select contractor                   |  | Select | contractor                     |           | ontract for supply (1 tipper and 250 ns) |
| Follow up wo           | orks  | Follow   | up works   | Award contract for site             | r opening up   |        | d contract for<br>ng up site   | Receive   | goods                                    |
| Receive work           |   | Receive  | works  | Follow up works                     |  | Follo  | w up works                     |           |  |
|                        |   |          | -  | Receive works                       |  |        | ve works                       |           |  |
| ESTIMATI               | ED COST:  |          | IATED COST:                                      | ESTIMATED C                         | OST:   |        | MATED COST:                    |           | ATED COST:                               |
| 10,500,000             | 400 500 000   | 10,000,  | 000  | 10,000,000                          |  | 10,00  | 0,000                          | 150,000   | ,000                                     |
| Grand total            | 1: 190,500,000  |          |  |                                     |  |        |                                |           |  |

Table 47: Logical framework State Property and Land Tenure

| Strategy of Land Tenur | f Ministry of State Property and re               | Indicator by level of strate verification         | tegy & source of<br>n  | <b>Assumptions</b> The     | Indicators of Assumption verification | on                |
|------------------------|---|---|------------------------|----------------------------|---------------------------------------|-------------------|
|                        |   | Percentage increase in the number of certificates | of persons owning land | population                 |                                       | umber of persons  |
|                        |   | certificates                                      |                        | understands                | owning land certificate               | es in the council |
|                        |   |   |                        | the laws and               | area.                                 |                   |
|                        |   |   |                        | is willing to              | Delegation of Domain an               |                   |
| Level                  | formulation                                       | Indicators  | Source of              | request and                | Indicators                            | Source of         |
|                        |   |   | verification           | pay for the                |                                       | verification      |
|                        |   |   |                        | documents                  |                                       |                   |
| Vision,                | Access to and security over land                  | 1   | Delegation's           | Sufficient                 | Increase in number of                 | Delegation        |
| Goal,                  | is guaranteed                                     | of the population that has                        | reports                | awareness is               | persons who apply for                 | individuals       |
| Global                 |   | access and security over                          |                        | raise on the               | legal documents                       |                   |
| Objective              |   | land  |                        | importance of              |                                       |                   |
|                        |   |   |                        | security over              |                                       |                   |
|                        |   |   |                        | land                       |                                       |                   |
| Specific               | To promote and facilitate the                     | Increase awareness on                             | Delegation's           | The                        | Number of applications                | Individuals       |
| objective              | process and acquisition of land                   | land certificates issues                          | reports                | population is              | for land titles increases             | Delegation        |
| 1                      | certificates                                      |   |                        | willing to own             |                                       |                   |
|                        |   |   |                        | land titles                |                                       |                   |
|                        |   |   |                        | The cost of                |                                       |                   |
|                        |   |   |                        | obtaining a                |                                       |                   |
|                        |   |   |                        | land                       |                                       |                   |
|                        |   |   |                        | certificate is             |                                       |                   |
|                        |   |   |                        | affordable                 |                                       |                   |
| Results                | 1.1 Sensitization of population is                | Decrease in the number of                         | Delegation             | The                        | Number of sensitization               | Delegation        |
|                        | carried out on the respect of land<br>Regulations | persons who fall victim to                        | Council Reports        | population on              | events                                | Reports           |
|                        | Regulations                                       | violation of land ordnance                        | Customary              | sensitized on              |                                       |                   |
|                        |   |   | court                  | the laws                   |                                       |                   |
|                        |   |   |                        | The                        |                                       |                   |
|                        |   |   |                        | population                 |                                       |                   |
|                        |   |   |                        | cooperate                  |                                       |                   |
|                        |   |   |                        | with                       |                                       |                   |
|                        |   |   |                        | authorities                |                                       |                   |
| Specific               | To promote access to land certificates            | - low cost land certificate                       | Delegation's           | The population is          | Number of applications for            | Individuals       |
| objective 2            | at affordable prices in Fonfuka                   | obtaining procedure                               | reports                | willing to own land titles | land titles increases                 | Delegation        |

| Results 2                                       | 2.1  |              | At least 5,000 persons ov   | vn    |                         | The cost of      |                               |                    |
|---|--|--------------|-----------------------------|-------|-------------------------|------------------|-------------------------------|--------------------|
|   | 10 meetings organised to fac                     |              | land certificates           |       |                         | obtaining a land |                               |                    |
|   | cost land certificate obtaining                  | g            |                             |       |                         | certificate is   |                               |                    |
|   | procedure in Fonfuka                             |              |                             |       |                         | affordable       |                               |                    |
| Specific  | To increase skilled personne                     | l in the     | The service is fully funct  | ional | Reports of the          | Availability of  | Lobby strategy for            | Delegation         |
| objective 3                                     | service  |              |                             |       | delegation              | Funds            | recruitment                   |                    |
| Results 3                                       | 3.1 Three (3) field support st                   | aff are      | 3field support staff at the | ;     | Recruitment is          | Sufficient funds | Delegation of State property  | Delegation's staff |
|   | recruited  |              | delegation                  |       | launched                | are raised to    | and land tenure               | list               |
|   |  |              |                             |       |                         | support staff    | MINPAT                        |                    |
| Specific  | Specific To adequately equip the Delegation      |              | Increase in the number as   | nd    | Council report the      | Resources are    | Resource mobilization         | Council reports.   |
| objective 4                                     | bjective 4                                       |              | type of functional equipr   | nent  | Reports of              | adequately       | strategy in place.            | Reports of the     |
|   |  |              | available                   |       |                         | mobilised        | Request to MINPAT             | delegation         |
|   |  |              |                             |       |                         | Effectively      |                               |                    |
|   |  |              |                             |       |                         | lobbying is      |                               |                    |
|   |  |              |                             |       |                         | undertaken       |                               |                    |
| Results 4                                       | 4.1Adequate equipment and                        | logistic     | 3 bikes, 2 computers, 2     |       | Report of               | Availability of  | -Tender notice                | Report of the      |
|   | support are acquired                             |              | printers, digital camera,   | GPS,  | Delegation              | Funds            | -Suppliers known              | Delegation         |
|   |  |              | 10 chairs, 3 tables         |       |                         |                  | -Signed contract              |                    |
|   |  |              |                             | A     | ctivities               |                  |                               |                    |
|   | For R1   |              | For R2                      |       | For R3                  |                  | For Ra                        | 4                  |
| Develop a se                                    | ensitization package and                         | Sensitize tl | ne population               | Need  | accssment.              |                  | Launch tender                 |                    |
| strategy  |  |              |                             |       |                         |                  |                               |                    |
| Plan and car                                    | Plan and carry out sensitization in the Hold mee |              | ings and carry              | Explo | re possibility of partn | ership with the  | select contractor             |                    |
| villages inspecti                               |  | inspections  | 3                           | local | council for the employ  | ment of staff    |                               |                    |
| Monitor and report on implementation of Collect |  | Collect do   | cuments and process         | Recru | it staff                |                  | sign contract for procurement | of equipments      |
| laws certificates                               |  |              |                             |       |                         |                  |                               |                    |
|   |  |              |                             |       |                         |                  | Follow up the supply of equip | oments             |
|   | 2,500,000  |              | 3,000,000                   |       | 9,000,00                | 00               | 15,000,0                      | 00                 |

Table 48: Logical framework Post and telecommunications

| Strategy<br>Post and te                 | elecommunications   | Indicator by level of strate verification  |                            | Assumption s  | Indicators of Assumption verificati   |  |
|---|---|--|----------------------------|---|---|--|
| Level                                   | formulation   | Indicators   | Source of verification     |   | Indicators  | Source of verification                           |
| Vision,<br>Goal,<br>Global<br>Objective | Improved access to information and communication technology | Increase in Percentage of<br>the population that receive<br>radio and television<br>signals and other<br>information | The population             | Adequate funds are mobilized Strong collaboration exist with partners | Resource mobilization<br>strategy in place<br>Number of<br>collaborators/ partners    | Sector reports                                   |
| Specific objective 1                    | Radio and television signals are enhanced                   | Increase in quality of sounds and signals  | The population             | Resources<br>are<br>adequately<br>mobilised                           | Resource mobilization strategy in place   | Sector reports                                   |
| Results                                 | Households receive quality images and signals               | Increase in Percentage of households that own and use radio and television sets                                      | Observation The population | Households<br>are able to<br>purchase<br>equipment                    | Number of households with radio and TV sets   | The population                                   |
| Specific objective 2                    | Mailing services are implanted in the council area          | quality of postal services offered in the council area   | Sector reports             | Availability of funds, equipment and trained personnel                | Adequate resources are mobilized Availability of equipment and personnel to manage it | CAMPOST<br>Reports                               |
| Results                                 | A Post office constructed in Fonfuka council Area           | Fonfuka council area post office   | CAMPOST reports            | People are<br>aware of<br>postal<br>services<br>offered               | Increase in number of people who seek information on services rendered                | CAMPOST<br>Reports<br>Population<br>Observations |
| Specific objective 3                    | The number of skilled personnel in the service is increased | The service is fully functional  | Reports of the delegation  | Availability of Funds   | Lobby strategy for recruitment  | Delegation of<br>Post and Tele<br>communications |

| Specific objective   The service is adequately equipped (Delegation and Post office)   Increase in the number and type of functional equipment available   Reports of   Resources the are adequately lobbying is undertaken   Support are acquired   Support acquired   S   | Results      | 4 more staff are rec      | ruited       | Staff list at the delega | ation     | Recruitment is | Sufficient                | Delegation of Post and     | Delegations staff |
|--|--------------|---------------------------|--------------|--------------------------|-----------|----------------|---------------------------|----------------------------|-------------------|
| Specific objective (Delegation and Post office) 4  Results Adequate equipment and logistic support are acquired For R1 Specific (Belegation)  For R1 Specific (Belegation)  For R1 Service is adequately equipment enders of relay station of relay station  Do a feasibility study  Select and engage contractor for construction of Fonfuka post office  Launch tenders, select contractor and sign contract  Receive the constructed structures  The service is adequately equipment and type of functional equipment available and type of functional equipments and type of functional equipment available and type of functional equipment available and type of functional equipment available and type of functional equipments and type of functional equipment available and type of functional equipments, approved and type of functional equipments and type of functional equipment available and type of functional equipment and type of functional equipme |              |                           |              |                          |           | launched       | funds are                 | telecommunication          | list              |
| Specific objective (Delegation and Post office)  A dequate equipment and logistic support are acquired with support are ac |              |                           |              |                          |           |                | raised to                 | MINPAT                     |                   |
| Specific objective (Delegation and Post office)  A dequate equipment and logistic support are acquired with support are ac |              |                           |              |                          |           |                | support staff             |                            |                   |
| Results Adequate equipment and logistic support are acquired support are | Specific     | The service is adequately | equipped     | Increase in the number   |           | Council report |                           | Resource mobilization      | Council reports.  |
| Results Adequate equipment and logistic support are acquired by the support are acquir | objective    | (Delegation and Post      | office)      | and type of function     | nal       | the            | are                       | strategy in place.         | Reports of the    |
| Results Adequate equipment and logistic support are acquired printer, scanner, photocopier, fax machine, GPS, 10 chairs, 3 tables)  For R1 For R2 For R3 Select sites for location of relay station  Do a feasibility study  Select and engage contractor for construction of Fonfuka post office  Launch tender, select contractor and sign contract  Follow up execution of the contract  Receive the constructed structures  Report of Availability -Tender notice -Suppliers known -Signed contract  Pelegation of Plunds -Suppliers known -Signed contract  Availability -Tender notice -Suppliers known -Signed contract  Suppliers known -Suppliers known -Suppliers known -Signed contract  Suppliers known -Suppliers  | 4            |                           |              | equipment availab        | ole       | Reports of     | adequately                |                            | delegation        |
| Results Adequate equipment and logistic support are acquired a printer, scanner, photocopier, fax machine, GPS, 10 chairs, 3 tables)    Solid chairs   Solid |              |                           |              |                          |           |                | 164obilized               | _                          |                   |
| Results Adequate equipment and logistic support are acquired support are acquired Printer, scanner, photocopier, fax machine, GPS, 10 chairs, 3 tables)    Select and engage contractor of relay station   Cauche tender, select contractor and sign contract   Follow up execution of the contract   Receive work   Report of Availability of Funds   Select and engage contraction of policies   Availability of Funds   Select and engage contraction of Funds   Select and engage contractor for construction of For R2   For R3   For R4  |              |                           |              |                          |           |                | Effectively               |                            |                   |
| Results Adequate equipment and logistic support are acquired support are acquired Printer, scanner, photocopier, fax machine, GPS, 10 chairs, 3 tables)    Select and engage contractor of relay station   Cauche tender, select contractor and sign contract   Follow up execution of the contract   Receive work   Report of Availability of Funds   Select and engage contraction of policies   Availability of Funds   Select and engage contraction of Funds   Select and engage contractor for construction of For R2   For R3   For R4  |              |                           |              |                          |           |                | lobbying is               |                            |                   |
| support are acquired printer, scanner, photocopier, fax machine, GPS, 10 chairs, 3 tables)    Suppliers known  |              |                           |              |                          |           |                | undertaken                |                            |                   |
| photocopier, fax machine, GPS, 10 chairs, 3 tables)    For R1   For R2   For R3   For R4     Identify and select sites for location of relay station   Do a feasibility study   Select and engage contractor for construction of Fonfuka post office     Launch tender, select contractor and sign contract   Follow up work   Receive the constructed structures   Receive the constructed structures   Receive the constructed structures   Signed contract     -Signed contract   -Signed contract     -Signed contract   -Signed contract   -Signed contract     -Signed contract   -Signed contract     -Signed contract   -Signed contract     -Signed contract   -Signed contract     -Signed contract   -Signed contract     -Signed contract   -Signed contract     -Signed contract   -Signed contract     -Signed contract   -Signed contract     -Signed contract   -Signed contract     -Signed contract   -Signed contract     -Signed contract   -Signed contract     -Signed contract   -Signed contract     -Signed contract   -Signed contract   -Signed contract     -Signed contract   -Signed contract   -Signed contract     -Signed contract   -Signed  | Results      | Adequate equipment and    | logistic     | a pick up, 2 computers   | , a       | Report of      | Availability              | -Tender notice             | Report of the     |
| Photocopier, fax machine, GPS, 10 chairs, 3 tables)  |              | support are acquired      |              | 1.                       |           | Delegation     | of Funds                  |                            | Delegation        |
| For R1 For R2 For R3 For R4  Identify and select sites for location of relay station  Do a feasibility study Select and engage contractor for construction of Fonfuka post office  Launch tender, select contractor and sign contract  Follow up execution of the contract  Follow up execution of the contract  Receive the constructed structures  For R3 Carry out studies to determine equipments needed  Carry out studies to determine equipments oneeded  Follow up request Launch tender, select contractor and sign contract procurement of equipments  Follow up work Follow up the supply of equipments  Recruit staff Follow up the supply of equipments   |              |                           |              |                          |           |                |                           | -Signed contract           |                   |
| For R1 Identify and select sites for location of relay station  Do a feasibility study  Launch tenders  Select and engage contractor for construction of Fonfuka post office  Launch tender, select contractor and sign contract  Follow up work  Follow up work  Receive the constructed structures  For R3  For R4  Carry out studies to determine equipments needed  Launch tender, select contractor and sign contract procurement of equipments  Follow up request  Follow up request  Follow up the supply of equipments  Recruit staff  Recruit staff  Recruit staff  |              |                           |              | GPS, 10 chairs, 3 table  |           |                |                           |                            |                   |
| Identify and select sites for location of relay stationLaunch tendersMake a request.Carry out studies to determine equipments neededDo a feasibility studySelect and engage contractor for construction of Fonfuka post officeFollow up requestLaunch tender, select contractor and sign contract procurement of equipmentsLaunch tender, select contractor and sign contractFollow up workRecruit staffFollow up the supply of equipmentsFollow up execution of the contractReceive workRecruit staff   |              |                           | 1            |                          | Ac        |                |                           |                            |                   |
| of relay station  Do a feasibility study Select and engage contractor for construction of Fonfuka post office  Launch tender, select contractor and sign contract procurement of equipments  Follow up work Recruit staff Receive the constructed structures  Recruit staff  |              |                           |              |                          | For R3    |                |                           |                            |                   |
| Do a feasibility study  Select and engage contractor for construction of Fonfuka post office  Launch tender, select contractor and sign contract  Follow up work  Follow up work  Follow up work  Follow up execution of the contract  Receive work  Receive the constructed structures  Follow up request  Launch tender, select contractor and sign contract procurement of equipments  Follow up the supply of equipments  Recruit staff  Recruit staff  Recruit staff  | -            |                           | Launch te    | enders                   | Make      | a request.     |                           |                            |                   |
| construction of Fonfuka post office  Launch tender, select contractor and sign contract  Follow up work  Follow up work  Receive work  Receive the constructed structures  Contract procurement of equipments  Follow up the supply of equipments  Recruit staff  Recruit staff  Recruit staff  Recruit staff  |              |                           |              |                          |           |                |                           |                            |                   |
| Launch tender, select contractor and sign contract Follow up execution of the contract Receive the constructed structures  office Recruit staff  | Do a feasibi | lity study                |              | 0 0                      | Follo     | w up request   |                           |                            | <u> </u>          |
| Launch tender, select contractor and sign contract Follow up execution of the contract Receive the constructed structures Recruit staff Recruit staff Follow up the supply of equipments Recruit staff Recruit staff Recruit staff Recruit staff   |              |                           |              | ion of Fontuka post      |           |                |                           | contract procurement of eq | uipments          |
| sign contract Follow up execution of the contract Receive work Receive the constructed structures Recruit staff  | T 1. 4 1     | 11                        |              | 11 1                     | D         | -:4 -4 - CC    |                           | E-11                       |                   |
| Follow up execution of the contract Receive work Receive the constructed structures Recruit staff  |              |                           | onow up work | Kecrt                    | III Stall |                | ronow up the supply of eq | uipinents                  |                   |
| Receive the constructed structures Recruit staff   |              |                           | 1            | Paggiva work             |           |                |                           |                            |                   |
|  |              | ^                         |              | NECEIVE WOLK             | Doom      | uit stoff      |                           |                            |                   |
| 1 200,000,000   25,000,000   7,000,000   05,000,000  |              |                           |              |                          |           |                |                           | 65 000 000                 |                   |
| Grand total 199,000,000  |              |                           | 43,000,00    | <i>7</i> 0               | 2,000     | ,000           |                           | 05,000,000                 |                   |

Table 49: Logical framework Tourism

| Strategy T                              | 'ourism  | Indicator by level of strate verification  | <b>0</b>                                    | Assumption s   | Indicators of Assumption verification   |   |
|---|--|--|---|--|---|---|
| Level                                   | formulation  | Indicators   | Source of verification                      |  | Indicators  | Source of verification                      |
| Vision,<br>Goal,<br>Global<br>Objective | Tourism potentials in Fonfuka are developed to attract and satisfy tourist both national and international |  | Delegation of<br>Tourism                    | The delegation makes tourism promotion it priority                                   | Number of actions carried out to promote tourism  | Delegation of<br>Tourism                    |
| Specific objective 1                    | Touristic sites are developed  | developed  | Delegation of<br>Tourism<br>Council Reports | Resources are<br>adequately<br>mobilised<br>Effectively<br>lobbying is<br>undertaken | Resource mobilization strategy in place.  | Tourism<br>Council Reports                  |
| Results1                                | Touristic sites developed in the municipality  | 3 touristic sites in: -Mbamlu -Subum -Konene   | Delegation of<br>Tourism<br>Council Reports | Sufficient<br>collaboration<br>with investors<br>and other<br>stakeholders           | Number of investors in the sector in Fonfuka The level or organization of the sector          | Tourism                                     |
| Specific objective 2                    | Touristic site are widely known and visited  | Number of persons who visit Fonfuka for tourism  | Delegation of<br>Tourism<br>Council Reports | The site are sufficiently attractive and unique                                      | Number of new visitors  | Delegation of<br>Tourism<br>Council Reports |
| Results2                                | Tourism guide for Fonfuka Developed  A tourism information center is created in the council                | A Tourism directory for Fonfuka An information desk at the Council and Delegation of Tourism 1 information board at the main entrance to Wum | Delegation of<br>Tourism<br>Council Reports | •  | Number of brochures and posters produced The level or organization of the sector              | Delegation of<br>Tourism<br>Council Reports |
| Specific objective 3                    | Tourism infrastructures and caretering services are developed  | Number of Tourism infrastructures and caretering services  | Delegation of<br>Tourism<br>Council Reports | Sufficient<br>collaboration<br>with investors<br>and other<br>stakeholders           | Number of investors in the<br>sector in Fonfuka<br>The level or organization<br>of the sector | Tourism                                     |

| Results3    | A Municipal Hotel constructed in                     |                                       |                 |                | Allocation of resources for | _               |
|-------------|--|---------------------------------------|-----------------|----------------|-----------------------------|-----------------|
|             | Fonfuka and private initiatives                      | 3 Private hotels                      | Tourism         | takes it as    | the initiatives             | Tourism         |
|             | promoted   |                                       | Council Reports | priority       | Tourism infrastructure in   | Council Reports |
|             |  |                                       |                 |                | Fonfuka                     |                 |
| Specific    | The number of skilled personnel in                   |                                       | Reports of the  |                |                             | Reports of the  |
| objective4  | the service is increased                             | accomplishment of required            |                 | Resources are  | strategy in place           | Delegation of   |
|             |  | tasks .                               | Tourism         | adequately     |                             | Tourism         |
|             |  |                                       | Council Reports | mobilised      |                             | Council Reports |
|             |  |                                       |                 | Effectively    |                             |                 |
|             |  |                                       |                 | lobbying is    |                             |                 |
|             |  |                                       |                 | undertaken     |                             |                 |
| Results4    | 6 staff are recruited                                | Delegation is fully staffed           |                 | Vacancies are  | Vacancy notices             | Reports of the  |
|             | -1 chief of bureau for finance and                   |                                       |                 | announced      | Personnel interviews        | Delegation of   |
|             | administration                                       | sufficient support                    | delegation      | D 1            |                             | Tourism         |
|             | -2 chief of bureau for touristic sites               |                                       |                 | Personnel are  |                             | Council Reports |
|             | -1 chief of bureau for personnel                     |                                       |                 | recruited      |                             |                 |
|             | -1 chief of bureau for establishment<br>-1 secretary |                                       |                 |                |                             |                 |
| Specific    | The service is adequately equipped                   | Number and type of                    | Reports of the  | Resources are  | Resource mobilization       | Reports of the  |
| objective 5 | The service is adequatery equipped                   | Number and type of equipment acquired | Delegation of   | adequately     | strategy in place.          | Delegation of   |
| objective 3 |  | equipment acquired                    | Tourism         | mobilised      | Request to MINPAT           | Tourism         |
|             |  |                                       | Council Reports | Effectively    | Request to MINI AT          | Council Reports |
|             |  |                                       | MINEPAT         | lobbying is    |                             | Council Reports |
|             |  |                                       | 11111 (231111   | undertaken     |                             |                 |
| Results5    | Adequate equipment and logistic                      | -1 television set                     | Reports of the  | Equipment      | Tender notice to suppliers  | Reports of the  |
|             | support are acquired                                 | -1 computer                           | Delegation of   | need are       | Signed supply contract      | Delegation of   |
|             |  | -1scanner                             | Tourism         | identified and |                             | Tourism         |
|             |  | -1 scanner                            | Council Reports | costed         |                             | Council Reports |
|             |  | -1 photo copier                       | MINEPAT         | Contracts are  |                             | •               |
|             |  | -1 pick up                            |                 | launched       |                             |                 |
|             |  | -1 bike                               |                 | Contracts are  |                             |                 |
|             |  |                                       |                 | awarded        |                             |                 |
|             |  |                                       |                 | Contractor     |                             |                 |
|             |  |                                       |                 | supply         |                             |                 |
| A           |  |                                       |                 | contracts      |                             |                 |
| Activities  | In p.  | 1                                     |                 | T ==           | n. 1                        | \               |
| For R1      | For R 2  | For R                                 | <b>13</b>       | Fo             | r R 4 For I                 | <b>K</b> 5      |

| Carry out studies on          | Launch call for consultants to produce | Carry out studies                   | Announce job vacancies | Carry out studies to    |  |  |  |  |
|-------------------------------|--|-------------------------------------|------------------------|-------------------------|--|--|--|--|
| development of sites          | a tourism guide                        |                                     |                        | determine equipments    |  |  |  |  |
| _                             | -                                      |                                     |                        | needed                  |  |  |  |  |
| Launch tender, select         | Follow documentation of the guide      | Launch tender and select contractor | Conduct interviews     | Launch tender,          |  |  |  |  |
| contractor and sign contract  |  | to construct Municipal hotel        |                        |                         |  |  |  |  |
| Follow up execution of        | Receive final copy of guide            | Follow up works                     | Publish results        | select contractor and   |  |  |  |  |
| rehabilitation/ construction  |  |                                     |                        | sign contract           |  |  |  |  |
| works                         |  |                                     |                        | procurement of          |  |  |  |  |
|                               |  |                                     |                        | equipments              |  |  |  |  |
| Receive the constructed sites | Make guide available online and in     | Receive works                       | recruit and maintain   | Follow up the supply of |  |  |  |  |
|                               | public places, brochure and posters    |                                     | staff                  | equipments              |  |  |  |  |
|                               | produced                               |                                     |                        |                         |  |  |  |  |
| 10,000,000                    | 4,000,000                              | 180,000,000                         | 8,000,000              | 3,000,000               |  |  |  |  |
| Grand total 205, 000,000      |  |                                     |                        |                         |  |  |  |  |

Table 50: Logical framework Mines and Technological Development

| Strategy Mines and Technological Development |  | Indicator by level of strat<br>verificatio                                       | tegy & source of  | Assumption s  | Indicators of Assumption verification              |   |  |
|--|--|--|---|---|--|---|--|
| Level  | formulation  | Indicators   | Source of verification  |   | Indicators   | Source of verification  |  |
| Vision,<br>Goal,<br>Global<br>Objective      | Optimal exploitation of mineral resources is promoted  | Increase in the quantity of mineral resources exploited and commercialized       |   | Safety norms are enforced.  | Level of awareness of operators                    | Delegation of<br>Mines and<br>Technological<br>Development                |  |
| Specific objective 1                         | Extraction of mineral resources is done at safe sites using appropriate equipment  |  | Hospital reports Reports of Delegation of Mines and Technological Development Council Reports | Operators<br>respect safety<br>norms                                  | Equipment used in sites is validated by delegation | Delegation of<br>Mines and<br>Technological<br>Development<br>Observation |  |
| Results                                      | - All quarry sites and equipment used in them are inspected and validated - Workers at quarry sites are socially secured | reports -All workers at quarry sites   | Observation<br>National Social<br>Insurance office  | Operators<br>cooperate<br>with the<br>authorities                     | Increase in number of insured workers              | Delegation of<br>Mines and<br>Technological<br>Development                |  |
| Specific objective 2                         | The number of skilled personnel in the service is increased  | accomplishment of required tasks.  | Mines and<br>Technological<br>Development   | Resources are adequately mobilised Effectively lobbying is undertaken | Resource mobilization strategy in place            | Reports of the Delegation of Mines and Technological Development          |  |
| Results                                      | 4 staff are recruited  | Delegation is fully staffed<br>and operators are receiving<br>sufficient support |   | Vacancies are announced  Personnel are recruited                      | Vacancy notices<br>Personnel interviews            | Reports of the Delegation of Mines and Technological Development          |  |

| Specific                                      | The service is adequately equipped     | Number and type of         | Council report | Resources   | s are  | Resource mobilization       | Council report   |      |
|---|--|----------------------------|----------------|-------------|--|-----------------------------|------------------|------|
| objective 3                                   |  |                            |                | adequately  |  |                             | Reports          | of   |
|   |  |                            | Delegation of  | mobilised   |  | Request to MINPAT           | Delegation       | of   |
|   |  |                            | Mines and      | Effectively | ly   |                             | Mines            | and  |
|   |  |                            | Technological  | lobbying    | is   |                             | Technological    |      |
|   |  |                            | Development    | undertaker  | en   |                             | Development      |      |
|   |  |                            | MINEPAT        |             |  |                             |                  |      |
| Results                                       | Adequate equipment and logistic        | 4 cupboards                | Council report | Equipment   | nt '   | Tender notice to suppliers  | Council report   |      |
|   | support are acquired                   | 4 executive chairs         | Delegation of  | need        | are  | Signed supply contract      | Reports          | of   |
|   |  | 12 reception chairs        | Mines and      | identified  | and  |                             | Delegation       | of   |
|   |  |                            | Technological  | costed      |  |                             | Mines            | and  |
|   |  |                            | Development    | Contracts   | are  |                             | Technological    |      |
|   |  |                            | MINEPAT        | launched    |  |                             | Development      |      |
|   |  |                            |                | Contracts   | are  |                             |                  |      |
|   |  |                            |                | awarded     |  |                             |                  |      |
|   |  |                            |                | Contractor  | or   |                             |                  |      |
|   |  |                            |                | supply      |  |                             |                  |      |
|   |  |                            |                | contracts   |  |                             |                  |      |
| Activities                                    |  |                            |                |             |  |                             |                  |      |
| For R1  |  | For R2                     |                | Fo          | or R3  |                             |                  |      |
| Carry out p                                   | periodic sensitization on safety norms | Announce job vacancies     |                | Ca          | Carry out studies to determine equipments needed |                             |                  |      |
| and equipm                                    |  |                            |                |             |  |                             |                  |      |
| Regular Inspection of sites by safety officer |  | Conduct interviews         |                |             | Launch tender,                                   |                             |                  |      |
|   |  | Publish results            |                | sei         | elect c  | ontractor and sign contra   | act procurement  | t of |
|   |  |                            |                | eq          | quipme   | ents                        |                  |      |
|   |  | recruit and maintain staff |                | Fo          | ollow ı  | up the supply of equipments | ly of equipments |      |

5,000,000

4,000,000

Table 51: Logical framework Scientific Research and Innovation

| Strategy of the Ministry of Scientific      |                               | Indicator by level of strate         | Ct                         | Assumptions         | Indicator by level of strategy & source of     |                                |  |  |
|---|-------------------------------|--------------------------------------|----------------------------|---------------------|--|--------------------------------|--|--|
| Research ar                                 | nd Innovation                 | verification                         |                            | The research        | verification                                   |                                |  |  |
| Animation,                                  | coordination and control of   | Percentage increase in the number of |                            | results reflect the | Increase number of innovators in the council   |                                |  |  |
| scientific research activities all over the |                               | persons / groups using re            | search results             | local realities     | Area   |                                |  |  |
| national                                    |                               |                                      |                            | and needs and       | At least 3 Local problems are the basis of the |                                |  |  |
|   |                               |                                      |                            | the population is   | research                                       |                                |  |  |
|   |                               |                                      |                            | willing to get      | Delegation of <b>Scientific 1</b>              | Research and                   |  |  |
|   |                               |                                      |                            | involved and use    | Innovation                                     |                                |  |  |
| Level                                       | Formulation                   | Indicators                           | Source of                  | research results    | Indicators                                     | Source of                      |  |  |
|   |                               |                                      | verification               |                     |  | verification                   |  |  |
| Vision,                                     | Advancement in crop           | -reduced cases of animal and         | -Delegation of             | Resources are       | Resource mobilization                          | Delegation of                  |  |  |
| Goal, Global                                | production, anima production, | crop diseases                        | Scientific                 | adequately          | strategy in place.                             | Scientific                     |  |  |
| Objective                                   | Scientific and technological  | Expansion in the scales of           | Research and               | mobilised           |  | Research and                   |  |  |
|   | development in the council    | production of crop and               | Innovation                 |                     |  | Innovation                     |  |  |
|   | area                          | animals                              | -Council                   |                     |  | -Council Reports               |  |  |
|   |                               |                                      | Reports                    |                     |  |                                |  |  |
| Specific                                    | To reduce cases of animal and | Reduction in animal and              | -Delegation                | Resources are       | Resource mobilization                          | Delegation of                  |  |  |
| objective 1.                                | crop diseases and boast up    | crop diseases                        | -Council                   | adequately          | strategy in place.                             | Scientific                     |  |  |
|   | production                    |                                      | Reports                    | mobilised           |  | Research and                   |  |  |
|   |                               |                                      |                            |                     |  | Innovation                     |  |  |
| Result 1                                    | R1.1 Research is carried out  | 80% Reduction in the                 | -Delegation of             | Resources are       | Resource mobilization                          | -Council Reports Delegation of |  |  |
| Result 1                                    | on the animal and crop        |                                      | Scientific                 |                     |  | Scientific                     |  |  |
|   | diseases and farmers          | cattle mouth and foot                | Research and               | adequately          | strategy in place.                             | Research and                   |  |  |
|   | accompanied to implement      | disease                              | Innovation                 | mobilised           |  | Innovation                     |  |  |
|   | results                       | Complete eradication of              | -Council                   |                     |  | -Council Reports               |  |  |
|   | Tesuits                       | the Cocoa yam and                    | Reports                    |                     |  |                                |  |  |
|   | 2102                          | cassava disease                      | _                          | 7                   |  | D 1 C                          |  |  |
|   | R1.2 Research carried out     | -Reduction in the number             | -Delegation of             | Resources are       | Resource mobilization                          | Delegation of                  |  |  |
|   | and lightening conductors     | of cattle killed by                  | Scientific<br>Research and | adequately          | strategy in place.                             | Scientific Research and        |  |  |
|   | constructed on major          | lightening                           | Innovation                 | mobilised           |  | Innovation                     |  |  |
|   | grazing lands                 | -11 lightening conductors            | -Council                   |                     |  | -Council Reports               |  |  |
|   |                               | in grazing lands in                  | Reports                    |                     |  | Council Reports                |  |  |
|   |                               | Subum, Buabua, Konene,               | Reports                    |                     |  |                                |  |  |
|   |                               | kimbi, saff, sawi,                   |                            |                     |  |                                |  |  |
|   |                               | Ngunabum , Ngunakimbi,               |                            |                     |  |                                |  |  |
|   |                               | Kichowi, Kichako Mbuk                |                            |                     |  |                                |  |  |

|                        | R1.3 Research carried out and rice production promoted in Fonfuka  R1.4 Research carried and fish production promoted in Fonfuka |  | 2 rice production areas put to use in Subum and Buabua  1 fish production area put to use in Mbamlu | Scient<br>Rese<br>Inno<br>-Cou<br>Repo<br>-Dela<br>Scient<br>Rese | egation of ntific earch and vation                      | Resources<br>adequately<br>mobilised  Resources<br>adequately<br>mobilised |   | Resource | in place.  | Delegation of Scientific Research and Innovation -Council Reports  Delegation of Scientific Research and Innovation -Council Reports |
|------------------------|--|--|---|---|---|--|---|----------|--|--|
|                        | I  |  | I   |   | ivities   |  |   | l        |  | 1  |
| R 1.1                  |  | R 1.1  |   |   | R 1.1   | 1  |   |          | R 1.1  |  |
| 1.1.1. Field           | visits to animal and tion zones  | 1.2.1.<br>zones                                      | -   |   | 1.3.1. Field visits to proposed rice areas              |  |   | rice     | 1.4.1. Field visits to proposed fish areas       |  |
| 2.1.2Feasibi           | lity studies   | 1.2.2F   | Feasibility studies   |   | 1.3.2Feasibility studies                                |  |   |          | 1.4.2Feasibility studies                         |  |
| 2.1.3 Carry (          | out research   | 1.2.3  | Carry out research  |   | 1.3.3 Carry out research                                |  |   |          | 1.4.3 Carry out research                         |  |
| 2.1.4 Make a accompany | available results and users  |  | launch tenders and recruit actor to construct lightening actors                                     |   | 1.3.4 Make available results and accompany users        |  |   | nd       | 1.4.4 Make available results and accompany users |  |
|                        | v up monitor and interventions   | 1.2.5  | Receive works   |   | 2.3.5. Follow up monitor and evaluate the interventions |  | 1.4.5. Follow up monitor and evaluate the interventions |          |  |  |
|                        |  | 1.2.6. Follow up monitor and evaluathe interventions |   | uate  |   |  |   |          |  |  |
| 38,000,000             | ESTIMATED COST: ESTIMATED COST:  |  | ESTIMAT<br>150,000,00   | TED COST :  |   |  | ESTIMATED COS<br>100,000,000                            | ST:      |  |  |
| <b>Grand Tota</b>      | 1: 388,000,000   |  |   |   |   |  |   |          |  |  |

# 5.3 Spatial planning of priority infrastructures (spatial planning maps of planned infrastructures in the municipality (school, health and water) Management of urban space

The table below is an extraction of the infrastructure to be realized within the first three years of the CDP and their locations (villages concerned)

Table 52: Spacial planning of infrastructures

| Sector          | Microproject                         | Location                                    |  |  |  |  |
|-----------------|--------------------------------------|---|--|--|--|--|
| Public health   | Construction of Hospital wards       | Konene Health center                        |  |  |  |  |
|                 | Construction of VIP Latrines         | Fonfuka, Konene and Buabua Health           |  |  |  |  |
|                 |                                      | centers                                     |  |  |  |  |
| Basic education | Construction of classrooms           | GS Ngunakimbi(2), GS Kichowi(2), GS         |  |  |  |  |
|                 |                                      | Subum(2), GS Nguklu(2)                      |  |  |  |  |
| Secondary       | Construction of classrooms in the 5  | 2 classrooms at G.T.C Fonfuka, 2 classrooms |  |  |  |  |
| Education       | secondary schools in Fonfuka         | at GSS Buabua                               |  |  |  |  |
|                 | Construction of Administrative       | G.S.S Konene                                |  |  |  |  |
|                 | blocks in 5 schools                  | G.T.C Fonfuka                               |  |  |  |  |
|                 |                                      | GSS Buabua                                  |  |  |  |  |
|                 |                                      | GHS Fonfuka                                 |  |  |  |  |
|                 | Construction of 5 VIP toilets in     | GTC Kimbi GTC Fonfuka                       |  |  |  |  |
|                 | Secondary schools                    | GTC Folitika<br>GTC Kimbi                   |  |  |  |  |
|                 | Secondary schools                    | GSS Chonkang Buabua                         |  |  |  |  |
|                 |                                      | GSS Konene                                  |  |  |  |  |
|                 |                                      | GHS Fonfuka                                 |  |  |  |  |
| Water and       | Construction of catchments and stand | 3 catchments (Subum, Kimbi and              |  |  |  |  |
| Energy          | taps in Fonfuka                      | ngunavisi)                                  |  |  |  |  |
|                 |                                      | 5 stand taps in Kimbi,                      |  |  |  |  |
|                 |                                      | 5 taps in Ngunavisi,                        |  |  |  |  |
|                 |                                      | 5 taps in Subum)                            |  |  |  |  |
| Commerce        | Construction of a standard market in | Fonfuka                                     |  |  |  |  |
|                 | the municipality                     |   |  |  |  |  |
|                 | Construction of sales points in 15   | Mbuk, Kichako, Kichowi, Subum,              |  |  |  |  |
|                 | villages in the municipality         | Mungong, Ngunakimbi , Saff, Laka Bum,       |  |  |  |  |
|                 |                                      | Mbamlu, Ngunavisi, Sawi, Ngunabum,          |  |  |  |  |
|                 |                                      | Kimbi, Njinijou, Buabua                     |  |  |  |  |
|                 | Construction of 5 VIP toilets in     | (Kimbi (1), Fonfuka (2), Konene(1),         |  |  |  |  |
|                 | markets                              | Kichowi(1) and Saff(1)) markets             |  |  |  |  |
|                 | Construction of 5 stand taps in      | (Kimbi (1), Fonfuka (2), Konene(1),         |  |  |  |  |
|                 | markets                              | Kichowi(1) and Saff(1)) markets             |  |  |  |  |
| Transport       | Construction of a motor park         | Fonfuka Urban                               |  |  |  |  |
| Culture         | Construction of multipurpose         | Fonfuka Urban                               |  |  |  |  |
|                 | community hall                       |   |  |  |  |  |
|                 |                                      |   |  |  |  |  |
|                 | Construction of 4 community halls    | Subum, Buabua, Konene, kimbi, Saff          |  |  |  |  |

| Agriculture    | Construction of 1food Storage house   | Saff          |
|----------------|---------------------------------------|---------------|
| Youth Affairs  | Construction of a multi-purpose       | Fonfuka Urban |
|                | leisure centre including library, and |               |
|                | ICT centre with 10 computers          |               |
| Women          | construction and equipment of a       | Fonfuka Urban |
| Empowerment    | Women Empowerment Center              |               |
| and the Family |                                       |               |
| Social Affairs | construction and equipment of a       | Fonfuka Urban |
|                | social Center in Fonfuka              |               |

#### 5.4 Land use plan and management of the council space

Spatial distribution of land use/land cover information and its changes is desirable for any developmental planning, management and monitoring programs at local, regional and national levels. This information not only provides a better understanding of land utilization aspects but also plays a vital role in the formulation of policies and program required for developmental planning.

For ensuring sustaining development, it is necessary to monitor the ongoing changes in land use/land cover pattern over a period of time. In order to achieve sustainable urban planning and to check haphazard development, it is necessary that authorities associated with the urban development generate such planning models so that every bit of the available land is used in most rational and optimal way. This requires the present and past to urban settlement and other local resources.

The topography, Hydrology and vegetation have greatly influenced the land used pattern of the Fonfuka Council area. The land is mainly distributed for agriculture, grazing, forest, Government reserve (Kimbi) and settlement. The absence of a land use plan, that should delimit grazing lands and farm lands accounts for most of the conflicts on land between farmers and grazers.

*Table 53: Land use/Land cover of the Fonfuka Municipality* 

|    | Class             | Sub Class                |
|----|-------------------|--------------------------|
| 1  |                   | Town Settlement          |
| 2  | Built up Land     | Village settlement       |
| 3  |                   | Crop land                |
| 4  | Agricultural land | Waste land (Fallow land) |
| 5  |                   | Dense forest             |
| 6  | Forest            | Open forest              |
| 7  |                   | Savannah                 |
| 8  |                   | Open grassland           |
| 9  | Grass Land        | Kimbi Game reserve       |
| 10 | Wetlands          | Marshy/ Swampy Land      |
| 11 | Water bodies      | Rivers/ Streams          |

# 5.5 Matrice for analyzing Land Use Zoning : Problems, Constraints, Strengths, Potentials,

In the process of conducting the elaboration of the CDP the natural resources of the Council area, usage, potential, user, management, tendency and problem/constraint s were collected. The table below helps to better bring out these Land Use Zoning Characteristics and Problems.

Table 54: Matrice for analyzing Land Use Zoning: Problems, Constraints, Strengths, Potentials

| Zones                      | Charactristics                          | Actual use   | Potentials   | Constraints/problems  | Accessibility and control                                     |
|----------------------------|---|--|--|---|---|
| Zone for mixed cropping    | Clayish soil –<br>Ferralitic soil       | Maize ,beans, oil palms, groundnuts, Coffee, tubers vegetable, fruits plantains, banana,   | Cattle pasture Open field  | Reduced fertility, Soil erosion; Presence of locusts and caterpillars and other leaves eaters; Existence of farmer/ grazer conflicts; Flooding in certain zones Heavily leached                               | Inheritance;<br>Tenancy                                       |
| Pasture zone               | Vegetation<br>(trees, shrubs,<br>grass) | Livestock<br>(cattle, small<br>ruminants),<br>asses, horses)   | Zone pending official Decision There is the presence of flora and shrubs within the savannahs areas. | Reduction of grazing land; Intrusion into cattle paths; Bush fires Farmer/Grazier conflict  | Administration  |
| Forest<br>areas            | Savannah<br>shrubs                      | Zones for fuel<br>wood<br>exploitation,<br>fishing,<br>harvesting of<br>medicinal plants<br>(barks, roots;<br>Small scale<br>hunting | Forest reserves;<br>Harvesting of<br>medicinal plants<br>and food items,<br>small scale<br>hunting   | Uncontrolled bush fires; Illegal harvesting of fuel wood (deforestation); Bush fire burning down trees due to farming and hunting activities Farming by population and using bush fire as a means of clearing | Limited control by administration and traditional authorities |
| Water<br>bodies/<br>Rivers | Water                                   | Cattle drinking points Construction of houses; Domestic use; Fishing and   | Drinking and agricultural production   | pollution Destruction of river banks Drying off of water leading to a drop in level of water level  | Free access Limited control by Administration                 |

|                      |   | Agriculture  |   | Population cutting<br>down surrounding<br>trees thus rendering<br>the waterfall<br>surroundings bear  |  |
|----------------------|---|--|---|---|--|
| Protected areas      | Natural Forest                          | Sacred forest<br>Water catchment<br>sites<br>Hunting<br>Forest<br>exploitation | Natural forest exist providing a high biodiversity Could be used for touristic sites Could be used for research Customary right offers local inhabitants to reap benefits Sponge or water reservoir for the communities | Threatened by farming and quest for more land for settlement Urbanisation is a great threat to the wildlife Some wildlife are threat to human   | MINFOF   |
| Mineral<br>resources | Laterite,<br>Gravel and<br>Stone Quarry | Road<br>construction<br>Construction of<br>houses                              | Employ many youths Source of council revenue Exploited by inhabitants for their welfare and construction of houses  | Could destabilise the environment Bring many unscrupulous people to the community for exploitation Poor access to the site Dangerous activity with possibility of causing some health hazards | Traditional<br>Authorities<br>and the<br>council |

### **Part IV**

### **6 OPERATIONAL PLANNING**

#### 6.1 CDP budget

Based on available resources the budget below was proposed for 2012

Table 55: CDP budget 2012

|   | Source/ Amount |                                |            |  |  |  |  |  |
|---|----------------|--------------------------------|------------|--|--|--|--|--|
| Micro Project   | PNDP           | Council /Beneficiary Community | PIB        |  |  |  |  |  |
| Construction of 2 classrooms at GS<br>Ngunakimbi                  | 14,400,000     | 1,600,000                      |            |  |  |  |  |  |
| Supply of 60 desks at GS Ngunakimbi                               | 1,800,000      | 00                             |            |  |  |  |  |  |
| Rehabilitation of 21Km of road from Konene through Saff to Mbamlu | 37,710,000     | 4,190,000                      |            |  |  |  |  |  |
| Supply of equipment to Fonfuka Medicalised Health Center          | 9,000,000      | 00                             |            |  |  |  |  |  |
| Construction of a new water catchment in Fonfuka                  | 19,000,000     | 1,000,000                      |            |  |  |  |  |  |
| Construction of 2 classrooms at GTC Fonfuka                       | 16,200,000     | 1,800,000                      |            |  |  |  |  |  |
| Construction of 2 classrooms at GSS<br>Chunkang Buabua            | 16,200,000     | 1,800,000                      |            |  |  |  |  |  |
| Supply of 20 Desks at GTC Fonfuka                                 | 600,000        | 00                             |            |  |  |  |  |  |
| Supply of 30 Desks at GSS Chunkang Buabua                         | 900,000        | 00                             |            |  |  |  |  |  |
| Supply of 5 table-chairs and 5 tables at GTC Fonfuka              | 300,000        | 00                             |            |  |  |  |  |  |
| Supply of 5 table-chairs and 5 tables at GSS Chunkang Buabua      | 300,000        | 00                             |            |  |  |  |  |  |
| Construction of 2 Classrooms GTC Kimbi                            |                | 00                             | 18,000,000 |  |  |  |  |  |
| Supply of benches GTC Kimbi                                       |                | 00                             | 1,800,000  |  |  |  |  |  |
| Total   | 116,410,000    | 10,390,000                     | 19,800,000 |  |  |  |  |  |

Total: One hundred and fourty six million, six hundred thousand francs (146,600,000) FCFA

#### **Financial Plan**

This presents the sources of finances for 2012 and when they will be available to the council

| Source of finance | Avalability of the finances                                   |  |  |  |  |  |
|-------------------|---|--|--|--|--|--|
| PNDP              | As soon as community contribution is acknowledged in the bank |  |  |  |  |  |
|                   | account   |  |  |  |  |  |
| PIB               | As soon as the carton are made available to the vote holder   |  |  |  |  |  |

## **6.2** Tri annual planning of priority projects

The tables that follow below present the trianial plan of the council

Table 57: Tri annual planning of priority projects

#### **Public Health**

| Project ( or   |  |  | Products an   | d indicators                           | Actors                                   | Sc | hedı | ıle | Resources |          |                     | Sources       |
|--|--|--|---|--|--|----|------|-----|-----------|----------|---------------------|---------------|
| Micro Project)   | <b>Expect Results</b>                                  | alts Activities  | Product   | Indicator                              | involved                                 | Y1 | Y2   | Y3  | Human     | Material | Financial<br>(FCFA) | of<br>Finance |
| Recruitment of staff for existing health centers in the municipality | Fonfuka -8 staff in Konene                             | Assess staffing situation of the health centres Write a request to the ministry Recruit 37 staff   | Document of the Staffing situation Request letter Recruited staff   | At least 20 staff recruited            | Council<br>MINEPAT<br>MINSANTE<br>Elites |    | X    | X   |           |          | 242,100,000         |               |
| Construction of wards  | Wards are<br>constructed at<br>Konene Health<br>center | Mobilisation of the communities Feasibility studies Launch tenders for construction of infrastructure Select and engage contractor Follow up contract implementation Receive works | Resources from community Project document Tender documents Engagement contract Monitoring reports Reception documents | Wards at<br>Konene<br>Health<br>center | Council<br>MINEPAT<br>MINSANTE<br>Elite  |    |      | X   |           |          | 25,000,000          |               |

| Construction of<br>VIP Latrines in<br>Health Centres      | VIP Latrine<br>constructed in<br>Medicalised<br>health centre          | Mobilisation of the communities   | Resources<br>from<br>community<br>Project<br>document                  | VIP Latrine in Medicalised health                               | Council<br>MINEPAT<br>MINSANTE<br>Elite |   |   | X |           |      |
|---|--|---|--|---|---|---|---|---|-----------|------|
|   | Fonfuka  VIP Latrine constructed in Konene Integrated health centre    | Feasibility<br>studies<br>Launch tenders<br>for construction<br>of infrastructure<br>Select and<br>engage | Tender<br>documents<br>Engagement<br>contract<br>Monitoring<br>reports | Fonfuka VIP Latrine in Konene Integrated health                 |   |   |   | X | 3,500,000 |      |
|   | VIP Latrine constructed in Buabua Integrated health centre             | contractor Follow up contract implementation Receive works  | Reception documents  | VIP Latrine in Buabua Integrated health centre                  |   |   |   | X | 3,500,000 |      |
| Supply of<br>equipment to<br>Health Centres<br>in Fonfuka | Medical equipment is supplied to the Medicalised health centre Fonfuka | Access critical needs Luanch tehder   | List of<br>needs<br>Contractor<br>known<br>Reception<br>report         | Medical equipment supplied in Medicalised health centre Fonfuka |   | X |   |   | 9,000,000 | PNDP |
|   | Medical equipment is supplied to the Konene Integrated health centre   | and sellect<br>supplier<br>Recieve goods  |  | Medical equipment supplied in Konene Integrated health centre   |   |   | X |   |           |      |

|                    | Medical equipment is supplied to the Buabua Integrated health centre | Medical equipment supplied in Buabua Integrated health centre |  | X |  |             |  |
|--------------------|--|---|--|---|--|-------------|--|
| <b>Grand Total</b> |  |   |  |   |  | 36,7100,000 |  |

#### **Basic Education**

| Project ( or<br>Micro<br>Project) | <b>Expect Results</b>   | Activities  | Products and indicators  |  | Actors                                      | Schedule |     | Resources |   |  |  |                    |
|-----------------------------------|---|---|--|--|---|----------|-----|-----------|---|--|--|--------------------|
|                                   |   |   | Product  | Indicator  | involved                                    | Y<br>1   | Y 2 | Y<br>3    | Huma<br>n   | Materi<br>al   | Financial<br>( 1000<br>FCFA)           | Sources of Finance |
| Construction of classrooms        | 2 classrooms at GS Ngunakimbi  2 classrooms at GS Kichowi  2 classrooms at GS Nguklu  2 classrooms at | Feseability studies Mobilisation of community support. Recruitment of contractor. Follow up contract implementation Receive works | Resources mobilised Project document Tender documents Engagement contract Monitoring reports Reception documents | 2 classroo ms at GS Ngunaki mbi 2 classroo ms at GS Kichowi 2 classroo ms at GS Nguklu 2 | Council<br>MINDUB<br>MINEPAT<br>SDO<br>PNDP | X        | X   | X         | Technicia<br>ns<br>Labourer<br>s<br>Carpenter<br>s<br>Bricklaye<br>rs | Sand<br>-Cement<br>-Stones<br>-Timber<br>-Zinc<br>-Iron rods | 16,000,000<br>16,000,000<br>16,000,000 | PNDP<br>Council    |
| Total                             | GS Subum  |   |  | classroo<br>ms at GS<br>Subum  |   |          |     |           |   |  | 80,000,000                             |                    |

| Supply of          | 60 benches at | Launch tenders  | Tender       | 60      | Council           | X |   |   | 1,800,000  | PNDP |
|--------------------|---------------|-----------------|--------------|---------|-------------------|---|---|---|------------|------|
| Benches to         | GS            | for supply of   | document     | benches | MINDUB<br>MINEPAT |   |   |   |            |      |
| schools in the     | Ngunakimbi    | equipment       | Engagement   | at GS   | SDO               |   |   |   |            |      |
| municipality       |               | Recruit and     | contract     | Ngunaki | PNDP              |   |   |   |            |      |
|                    |               | engage supplier | Equipment to | mbi     |                   |   |   |   |            |      |
|                    |               | Supply of       | schools      | 60      |                   |   |   |   |            |      |
|                    | 60 benches at | equipment       | Reception    | benches |                   |   | X |   |            |      |
|                    | GS Nguklu     | Receive         | document     | at GS   |                   |   | Λ |   |            |      |
|                    |               | equipment       |              | Nguklu  |                   |   |   |   | 1,800,000  |      |
|                    |               |                 |              | 60      |                   |   |   |   |            |      |
|                    | 60 benches at |                 |              | benches |                   |   |   | X |            |      |
|                    | GS Kichowi    |                 |              | at GS   |                   |   |   | Λ |            |      |
|                    |               |                 |              | Kichowi |                   |   |   |   | 1,800,000  |      |
|                    |               |                 |              | 60      |                   |   |   |   |            |      |
|                    | 60 benches at |                 |              | benches |                   |   | X |   |            |      |
|                    | GS Subum      |                 |              | at GS   |                   |   | Λ |   |            |      |
|                    |               |                 |              | Subum   |                   |   |   |   | 1,800,000  |      |
| Total              |               |                 |              |         |                   |   |   |   | 7,200,000  |      |
| <b>Grand Total</b> |               |                 |              |         |                   |   |   |   | 135,200,00 |      |
| Granu Total        |               |                 |              |         |                   |   |   |   | 0          |      |

**Secondary Education** 

|                                |                       |                  | Products a | nd indicators |                    | Sc | hed | ule |       | Resource | es                | Sources       |
|--------------------------------|-----------------------|------------------|------------|---------------|--------------------|----|-----|-----|-------|----------|-------------------|---------------|
| Project ( or<br>Micro Project) | <b>Expect Results</b> | Activities       | Product    | Indicator     | Actors<br>involved | Y1 | Y2  | Y3  | Human | Material | Financial<br>FCFA | of<br>Finance |
| Recruitment of                 | 35 teachers and 4     | Assess staffing  | Document   | 35 teachers   |                    |    | X   | X   |       |          |                   |               |
| qualified teachers             | support staff are     | situation of the | of the     | and 4 support |                    |    | X   | X   |       |          |                   |               |
| for secondary                  | recruited for all     | schools          | Staffing   | staff are     |                    |    |     |     |       |          |                   |               |
| schools in                     | secondary schools     | Write a request  | situation  | recruited     | Council            |    |     |     |       |          |                   |               |
| Fonfuka                        |                       | to the ministry  | Request    |               | MINEPAD            |    | X   | X   |       |          |                   |               |
|                                |                       | Recruit 39 staff | letter     |               | MINESEC            |    | Λ   | Λ   |       |          |                   |               |
|                                |                       |                  | Recruited  |               |                    |    |     |     |       |          |                   |               |
|                                |                       |                  | staff      |               |                    |    |     |     |       |          |                   |               |

|   | 2 classrooms at G.T.C Fonfuka                         | Mobilisation of the communities  | Resources<br>form<br>community             | 2 classrooms<br>at G.T.C<br>Fonfuka                       |                               | X |   |   | 18  | ,000,000 | PNDP<br>Council |
|---|---|--|--|---|-------------------------------|---|---|---|-----|----------|-----------------|
| Construction of classrooms in the                           | 2 classrooms at GSS<br>Buabua                         | Feasibility studies Launch tenders for                                       | Project<br>document<br>Tender<br>documents | 2 classrooms<br>at GSS<br>Buabua                          |                               | X |   |   | 18. | ,000,000 | PNDP<br>Council |
| 4 secondary<br>schools in                                   | 4 classrooms GTC<br>Kimbi                             | construction of infrastructure   | Engagement contract                        | 4 classrooms<br>GTC Kimbi                                 |                               |   | X |   | 32  | ,000,000 | PIB             |
| Fonfuka   | 2 classrooms GSS<br>Konene                            | Select and engage contractor Follow up contract implementation Receive works | Monitoring reports Reception documents     | 2 classrooms<br>GSS Konene                                | Council<br>MINEPAD<br>MINESEC |   |   | X | 18. | ,000,000 |                 |
| Construction of<br>Administrative<br>blocks in 5<br>schools | Administrative blocks constructed in G.S.S Konene     | Mobilisation of<br>the<br>communities<br>Feasibility                         | Resources<br>form<br>community<br>Project  | Administrative blocks constructed in G.S.S Konene         |                               |   |   | X | 50  | ,000,000 |                 |
| blocks in 5 schools  A  b  C  A  b  C  A  b  C  A           | Administrative blocks constructed in G.T.C Fonfuka    | studies Launch tenders for construction of infrastructure Select and         | contract                                   | Administrative blocks constructed in G.T.C Fonfuka        | Council<br>MINEPAD<br>MINESEC |   |   | X | 50  | ,000,000 |                 |
|   | Administrative<br>blocks constructed in<br>GSS Buabua | engage<br>contractor<br>Follow up<br>contract                                | Monitoring reports Reception documents     | Administrative<br>blocks<br>constructed in<br>GSS Buabua  | WIINESEC                      |   |   | X | 50  | ,000,000 |                 |
|   | Administrative blocks constructed in GHS Fonfuka      | implementation<br>Receive works  |  | Administrative<br>blocks<br>constructed in<br>GHS Fonfuka |                               |   |   | X | 50  | ,000,000 |                 |

|  | Administrative blocks constructed in GTC Kimbi  |   |   | Administrative blocks constructed in GTC Kimbi               |                               |   |   | X | 50,000,000 |      |
|--|---|---|---|--|-------------------------------|---|---|---|------------|------|
|  | Supply 20 benches, 5 chairs and 5 tables at G.T.C Fonfuka   | Launch tenders<br>for suppliers<br>Recruit and<br>engage supplier<br>Supply of Desks<br>Receive Desks           | Make public the contract Supplier known Desks in                    | 20 benches, 5 chairs and 5 tables at G.T.C Fonfuka           |                               | X |   |   | 900,000    | PNDP |
| Supply of Desks,<br>benches, chairs<br>and tables to | Supply 30 benches, 5 chairs and 5 tables at GSS Chongkang Buabua  |   | School<br>Contract<br>concluded                                     | 30 benches, 5 chairs and 5 tables at GSS Chongkang Buabua    | Council<br>MINEPAD<br>MINESEC | X |   |   | 1,200,000  | PNDP |
| secondary schools in Fonfuka                         | Supply 30 benches, 8 chairs and 8 tables GSS Konene   |   |   | 30 benches, 8 chairs and 8 tables GSS Konene At G.T.C Kimbi, |                               |   | X |   | 1,250,000  |      |
|  | Supply 60 benches,<br>8 chairs and 8<br>tables G.T.C<br>Kimbi   |   |   | 60 benches, 8 chairs and 8 tables G.T.C Kimbi                |                               |   |   | X | 1,800,000  | PIB  |
| Supply of Office automation equipment                | Office automation<br>equipment<br>(Photocopier,<br>Duplicator,<br>Printers, Computers<br>and accessories are<br>supplied to<br>GHS Fonfuka, | Launch tenders<br>for suppliers<br>Recruit and<br>engage supplier<br>Supply and<br>installation of<br>equipment | Make public the contract Supplier known Equipment at health centres | Office<br>automation<br>GHS<br>Fonfuka                       | Council<br>MINEPAD            |   |   | X | 1,250,000  |      |

| Office automatic | on Receive | Contract  | Office     | MINESEC |   |           |  |
|------------------|------------|-----------|------------|---------|---|-----------|--|
| equipment        | equipment  | concluded | automation |         |   |           |  |
| (Photocopier,    | T. P       |           | GTC        |         |   |           |  |
| Duplicator,      |            |           | Fonfuka    |         |   |           |  |
| Printers, Compu  | iters      |           |            |         | X | 1,250,000 |  |
| and accessories  |            |           |            |         |   |           |  |
| supplied to      |            |           |            |         |   |           |  |
| GTC Fonfuka,     |            |           |            |         |   |           |  |
| Office automatic | on         |           | Office     |         |   |           |  |
| equipment        |            |           | automation |         |   |           |  |
| (Photocopier,    |            |           | GSS        |         |   |           |  |
| Duplicator,      |            |           | Chonkang   |         |   |           |  |
| Printers, Compu  | iters      |           | Buabua     |         | X | 1,250,000 |  |
| and accessories  | are        |           |            |         |   |           |  |
| supplied to      |            |           |            |         |   |           |  |
| GSS Chonkang     |            |           |            |         |   |           |  |
| Buabua,          |            |           |            |         |   |           |  |
| Office automatic | on         |           | Office     |         |   |           |  |
| equipment        |            |           | automation |         |   |           |  |
| (Photocopier,    |            |           | G.T.C      |         |   |           |  |
| Duplicator,      |            |           | Kimbi      |         | X | 1,250,000 |  |
| Printers, Compu  | iters      |           |            |         | A | 1,250,000 |  |
| and accessories  | are        |           |            |         |   |           |  |
| supplied to      |            |           |            |         |   |           |  |
| G.T.C Kimbi,     |            |           |            |         |   |           |  |
| Office automatic | on         |           | Office     |         |   |           |  |
| equipment        |            |           | automation |         |   |           |  |
| (Photocopier,    |            |           | GSS Konene |         |   |           |  |
| Duplicator,      |            |           |            |         |   | 1 250 000 |  |
| Printers, Compu  |            |           |            |         |   | 1,250,000 |  |
| and accessories  | are        |           |            |         |   |           |  |
| supplied to      |            |           |            |         |   |           |  |
| GSS Konene       |            |           |            |         |   |           |  |

| Construction of 5 | 1 VIP Latrine each is | Mobilisation of         | Resources  |         | X            | 3,500,000         |  |
|-------------------|-----------------------|-------------------------|------------|---------|--------------|-------------------|--|
| VIP toilets in    | constructed in GTC    | the                     | form       |         |              |                   |  |
| Secondary         | Fonfuka               | communities             | community  |         |              |                   |  |
| schools by 2015   | 1 VIP Latrine each is | Feasibility             | Project    |         |              |                   |  |
|                   | constructed           | studies                 | document   |         | X            | 3,500,000         |  |
|                   | GSS Konene            | Launch tenders          | Tender     | Council |              | , , , , , , , , , |  |
|                   | 1 VIP Latrine each is | for                     | documents  | MINEPAD |              |                   |  |
|                   | constructed in        |                         | Engagement | MINESEC |              |                   |  |
|                   | GSS Chonkang          | infrastructure          | contract   |         | X            | 3,500,000         |  |
|                   | Buabua                | Select and              | Monitoring |         |              |                   |  |
|                   | 1 VIP Latrine each is | engage                  | reports    |         |              |                   |  |
|                   | constructed in GTC    | contractor              | Reception  |         | $\mathbf{X}$ | 3,500,000         |  |
|                   | Kimbi                 | Follow up               | documents  |         | 11           | 2,200,000         |  |
|                   | 1 VIP Latrine each is | contract implementation | -          |         |              |                   |  |
|                   | constructed in        | Receive works           |            |         | X            | 3,500,000         |  |
|                   | GHS Fonfuka           | Receive works           |            |         | <b>4</b>     | 5,200,000         |  |
| Grand total       |                       |                         |            |         |              |                   |  |

Water

| Project ( or Micro<br>Project)                                    | Expect  | Activities  | Produc<br>indica  |   | Actors involved                               | Sc | hed | ule |       | Resourc  | ces               | Sources<br>of   |
|---|---|---|---|---|---|----|-----|-----|-------|----------|-------------------|-----------------|
| Project)  | Results   | Activities  | Product   | Indicator                                     |   | Y1 | Y2  | Y3  | Human | Material | Financial<br>FCFA | Finance         |
| Construction of catchments and stand taps in Fonfuka municipality | Catchment<br>constructed in<br>Fonfuka,<br>and water<br>extended to<br>10new taps | Mobilisation of the communities Feasibility studies Launch tenders for construction of infrastructure | Resources<br>form<br>community<br>Project<br>document<br>Tender | Catchment<br>and 10new<br>taps                |   | X  |     |     |       |          | 20,000,000        | PNDP<br>Council |
|   | Catchment<br>constructed in<br>Subum and<br>water<br>extended 5<br>taps in Subum  | Select and engage<br>contractor<br>Follow up contract<br>implementation<br>Receive works              | documents Engagement contract Monitoring reports Reception      | Catchment<br>and 5 taps<br>in Subum           | Council<br>MINPAD<br>MINEE<br>MINFOF<br>MINEP |    | X   | X   |       |          | 100,100,000       |                 |
|   | Catchment<br>constructed in<br>Kimbi and<br>water<br>extended 5<br>stand taps in  |   | documents   | Catchment<br>and 5<br>stand taps<br>in Kimbi, |   |    | X   | X   |       |          |                   |                 |
|   | Kimbi, catchment constructed in Ngunavisi and water extended 5 taps in Ngunavisi, |   |   | Catchment<br>and 5 taps<br>in<br>Ngunavisi,   |   |    | X   | X   |       |          | 100,100,000       |                 |
| Grand Total   | 1.54114.151,  |   |   |   |   |    |     |     |       |          | 320,300,000       |                 |

#### Commerce

| Project ( or  | Expect  |  | Products an   | d indicators  | Actors   | Sc | Schedule | ule |       | Resourc  | es                | Sources       |
|---|---|--|---|---|--|----|----------|-----|-------|----------|-------------------|---------------|
| Micro Project)  | Results   | Activities   | Product   | Indicator   | involved   | Y1 | Y2       | Y3  | Human | Material | Financial<br>FCFA | of<br>Finance |
| Construction of a standard market in the municipality           | A close up<br>market in<br>Fonfuka  | Mobilisation of the communities Feasibility studies Launch tenders for construction Select and engage contractor Follow up contract implementation Receive works                   | Resources form community Project document Tender documents Engagement contract Monitoring reports Reception documents | close up<br>market in<br>Fonfuka                            | Council<br>MINEPAD<br>MINCOMM<br>MINDUH<br>MINEP |    |          | X   |       |          | 100,000,000       |               |
| Construction of sales points in 15 villages in the municipality | sales point constructed at Mbuk, Kichako, Kichowi, Subum, Mungong, Ngunakimbi, Saff, Laka Bum, Mbamlu, Ngunavisi, Sawi, Ngunabum, Kimbi, Njinijou, Buabua | Mobilisation of the communities Feasibility studies Launch tenders for construction of infrastructure Select and engage contractor Follow up contract implementation Receive works | Resources form community Project document Tender documents Engagement contract Monitoring reports Reception documents | sales points<br>in 15<br>villages in<br>the<br>municipality | Council<br>MINEPAD<br>MINCOMM<br>MINDUH<br>MINEP |    |          | X   |       |          | 3,000,000         |               |

| Construction of    | VIP toilets    | Mobilisation of   | Resources  |                |         | X |  |             |  |
|--------------------|----------------|-------------------|------------|----------------|---------|---|--|-------------|--|
| 5 VIP toilets in   | constructed in |                   |            | VIP toilets    |         | X |  |             |  |
| markets            | (Kimbi (1),    | Feasibility       | community  | in markets     |         | Λ |  |             |  |
| markets            | Fonfuka (2),   | studies           | Project    | III IIIai kets |         |   |  |             |  |
|                    | Konene(1),     | Launch tenders    | document   |                | Council |   |  |             |  |
|                    | Kichowi(1)     | for construction  | Tender     |                | MINEPAD |   |  |             |  |
|                    | and Saff(1))   | of infrastructure | documents  |                | MINCOMM |   |  |             |  |
|                    | markets        | Select and        | Engagement |                | MINDUH  |   |  |             |  |
|                    | markets        | engage            | contract   |                | MINEP   |   |  |             |  |
|                    |                | contractor        | Monitoring |                | WINVE   |   |  |             |  |
|                    |                | Follow up         | reports    |                |         |   |  |             |  |
|                    |                | contract          | Reception  |                |         |   |  |             |  |
|                    |                | implementation    | documents  |                |         |   |  |             |  |
|                    |                | Receive works     | documents  |                |         |   |  |             |  |
|                    |                | Treesive works    |            |                |         |   |  | 17,500,000  |  |
| Construction of    | Stand taps     | Mobilisation of   | Resources  | stand taps in  | Council | X |  |             |  |
| 5 stand taps in    | constructed in | the communities   | form       | markets        | MINEPAD |   |  |             |  |
| markets            | (Kimbi (1),    | Feasibility       | community  |                | MINCOMM |   |  |             |  |
|                    | Fonfuka (2),   | studies           | Project    |                | MINDUH  |   |  |             |  |
|                    | Konene(1),     | Launch tenders    | document   |                | MINEE   |   |  |             |  |
|                    | Kichowi(1)     | for construction  | Tender     |                |         |   |  |             |  |
|                    | and Saff(1))   | of stand taps     | documents  |                |         |   |  |             |  |
|                    | markets        | Select and        | Engagement |                |         |   |  |             |  |
|                    |                | engage            | contract   |                |         |   |  |             |  |
|                    |                | contractor        | Monitoring |                |         |   |  |             |  |
|                    |                | Follow up         | reports    |                |         |   |  |             |  |
|                    |                | contract          | Reception  |                |         |   |  |             |  |
|                    |                | implementation    | documents  |                |         |   |  |             |  |
|                    |                | Receive works     |            |                |         |   |  |             |  |
|                    |                |                   |            |                |         |   |  | 1,000,000   |  |
| <b>Grand Total</b> |                |                   |            |                |         |   |  | 132,000,000 |  |

**Transport** 

| Project ( or Micro |                       |                  | Product<br>indica |           | Actors<br>involved | Sc | hedi | ule |       | Resource | es                           | Sources of |
|--------------------|-----------------------|------------------|-------------------|-----------|--------------------|----|------|-----|-------|----------|------------------------------|------------|
| Project)           | <b>Expect Results</b> | Activities       | Product           | Indicator |                    | Y1 | Y2   | Y3  | Human | Material | Financial<br>( 1000<br>FCFA) | Finance    |
| Construction of a  | A functional          | Mobilisation of  | Resources         | a motor   |                    |    | X    |     |       |          |                              |            |
| motor park in      | motor park in         | the communities  | form              | park in   |                    |    |      |     |       |          |                              |            |
| Fonfuka Urban      | Fonfuka               | Feasibility      | community         | Fonfuka   | Council            |    |      |     |       |          |                              |            |
|                    |                       | studies          | Project           | Urban     | MINEPAD            |    |      |     |       |          |                              |            |
|                    |                       | Launch tenders   | document          |           | MINTRANS           |    |      |     |       |          |                              |            |
|                    |                       | for construction | Tender            |           | MINDUH             |    |      |     |       |          |                              |            |
|                    |                       | works            | documents         |           | MINEP              |    |      |     |       |          |                              |            |
|                    |                       | Select and       | Engagement        |           |                    |    |      |     |       |          |                              |            |
|                    |                       | engage           | contract          |           |                    |    |      |     |       |          |                              |            |
|                    |                       | contractor       | Monitoring        |           |                    |    |      |     |       |          |                              |            |
|                    |                       | Follow up        | reports           |           |                    |    |      |     |       |          |                              |            |
|                    |                       | contract         | Reception         |           |                    |    |      |     |       |          |                              |            |
|                    |                       | implementation   | documents         |           |                    |    |      |     |       |          |                              |            |
|                    |                       | Receive works    |                   |           |                    |    |      |     |       |          |                              |            |
|                    |                       |                  |                   |           |                    |    |      |     |       |          | 5,000,000                    |            |
| Grand Total        |                       |                  |                   |           |                    |    |      |     |       |          | 5,000,000                    |            |

#### **Public Works**

| Project ( or  | T (P 1   |   | Products an   | nd indicators   | Actors   | Sc | hedu | ule |       | Resourc  | es                                     | Sources         |
|---|--|---|---|---|--|----|------|-----|-------|----------|--|-----------------|
| Micro Project)                                      | <b>Expect Results</b>  | Activities  | Product   | Indicator   | involved                                       | Y1 | Y2   | Y3  | Human | Material | Financial<br>( FCFA)                   | of<br>Finance   |
| Opening up of at main road axes in the municipality | Saff – Mbamlu<br>– Fonfuka road  - Fonfuka  – Ngunakimbi  – Kichowi –  Konene road  - Songka –  Tonghaki –  Kimbi road  - Konene | Mobilisation of the communities Feasibility studies Launch tenders for works Select and engage contractor Follow up contract implementation Receive works | Resources form community Project document Tender documents Engagement contract Monitoring reports Reception documents | Konene – Saff – Mbamlu – Fonfuka road Fonfuka – Ngunakimbi – Kichowi – Konene road Songka – Tonghaki – Kimbi road Konene to | Council<br>MINEPAD<br>MINTP<br>MINDUH<br>MINEP | X  | X    | X   |       |          | 52,700,000<br>52,700,000<br>52,700,000 | PNDP<br>Council |
|   | to Bua bua<br>road   |   |   | Bua bua<br>road   |  |    |      | X   |       |          |  |                 |
| Construction of 2 bridges on roads in the           | - Bridges over<br>River Nguma  | Mobilisation of the communities Feasibility   | Resources<br>form<br>community  | Bridges<br>over River<br>Nguma  | Council<br>MINEPAD<br>MINTP                    |    | X    |     |       |          | 150,000,000                            |                 |
| municipality  | - Bridges<br>over Kisajuo<br>(Mbamlu)  | studies Launch tenders Select and engage contractor Follow up contract implementation Receive works   | Tender documents Engagement contract Monitoring reports Reception documents   | Bridges<br>over<br>Kisajuo  | MINDUH<br>MINEP                                |    | X    |     |       |          | 125,500,000                            |                 |
| <b>Grand Total</b>                                  |  |   |   |   |  |    |      |     |       |          | 475,500,000                            |                 |

## Culture

| Project (or  |  |   | Products indicate  |  | Actors involved                              | Sc     | hed    | ule    |       | Resource     | s                            | Source<br>s of |
|--|--|---|--|--|--|--------|--------|--------|-------|--------------|------------------------------|----------------|
| Micro Project)   | <b>Expect Results</b>                              | Activities  | Product  | Indicat<br>or  |  | Y<br>1 | Y<br>2 | Y<br>3 | Human | Materi<br>al | Financial<br>( 1000<br>FCFA) | Financ<br>e    |
| Construction of multipurpose community hall in Fonfuka | Multipurpose<br>community hall<br>in Fonfuka Urban | Mobilisation of the communities Carry out feasibility studies Launch tenders Select and engage contractor Follow up contract implementation Receive works | Community contribution available Work to be done known Make public the contract Contractor known Work realised Public reception ceremony | Multipu<br>rpose<br>commu<br>nity hall<br>Fonfuka<br>Urban | Council<br>MINEPAT<br>MINCUL<br>BDU<br>Elite |        | X      |        |       |              | 38,000,000                   |                |
| Construction of 4 community halls in: Subum,           | Community hall<br>Buabua,                          | Mobilisation of the communities Carry out   | Community contribution available   | Commu<br>nity hall<br>Buabua                               | Council<br>MINEPAT<br>MINCUL                 |        | X      |        |       |              | 20,000,000                   |                |
| Buabua, Konene, kimbi, saff                            | Community hall<br>Konene                           | feasibility studies Launch tenders Select and engage contractor   | Work to be<br>done known<br>Make public  | Commu<br>nity hall<br>Konene                               | BDU<br>Elite                                 |        | X      |        |       |              | 20,000,000                   |                |
| ]  | Community hall kimbi,                              | Follow up contract implementation Receive works   | the contract<br>Contractor<br>known  | Commu<br>nity hall<br>kimbi,                               |  |        |        | X      |       |              | 20,000,000                   |                |
|  | Community hall saff                                |   | Work realised<br>Public<br>reception<br>ceremony   | Commu<br>nity hall<br>saff                                 |  |        |        | X      |       |              | 20,000,000                   |                |
| Grand Total  |  |   | Ţ  |  |  |        |        |        |       |              | 118,000,000                  |                |

**Sport and Physical Education** 

| Project ( or Micro  | Expect   | Activities   | Product<br>indica  |  | Actors involved                                  | Sc     | hed<br>e | lul    |           | Resour       | ces               | Source<br>s of |
|---|--|--|--|--|--|--------|----------|--------|-----------|--------------|-------------------|----------------|
| Project)  | Results  | Activities   | Product  | Indicator  |  | Y<br>1 | Y<br>2   | Y<br>3 | Huma<br>n | Materi<br>al | Financial ( FCFA) | Financ<br>e    |
| Creation and opening up of community play grounds in Fonfuka Council Area | Community play ground in Konene                  | Mobilisation of the communities Feasibility studies Launch tenders for creation of 2community play grounds in Fonfuka 4Select and engage contractor Follow up contract                                   | Community<br>contibution<br>Make public<br>the contract<br>Contractor<br>known<br>Work | play<br>ground in<br>Konene  | Council<br>MINEPAT<br>MINSEP<br>Elite<br>MINJEUN |        |          | X      |           |              | 300,000           |                |
|   | Community<br>play grounds in<br>Mbamlu           | implementation<br>Receive works  | realised Public reception ceremony   | play<br>grounds<br>in<br>Mbamlu  |  |        |          | X      |           |              | 300,000           |                |
| Recruitment<br>of 3 sport<br>Animators<br>for Fonfuka<br>Council area     | Animators for Fonfuka municipality are recruited | Make request to minister Launch recruitment Recruit staff  | Request<br>Recruitment<br>3 Staff  | 3 sport<br>Animator<br>s for<br>Fonfuka<br>municipal<br>ity<br>recruited | MINEPAT<br>Council<br>MINJEUN                    |        | X        |        |           |              | 21,600,000        |                |
| Formation and animation of Youth groups in Fonfuka council area           | Youth groups                                     | Preparation of sensitization packages and terms of reference for Youth groups Mobilisation of the communities and fix meeting dates and venues Administer forms collect filled forms Carry out Follow up | fix meeting<br>dates and<br>venues   | 10<br>functiona<br>l Youth<br>groups<br>and clubs                        | Council<br>MINJEUN                               |        | X        | X      |           |              | 2,500,000         |                |

| Organization  | Annual     | Preparation of sensitization | sensitization |            | Council    |   |   |              |  | 12,000,000 |  |
|---------------|------------|------------------------------|---------------|------------|------------|---|---|--------------|--|------------|--|
| of holiday    | Holiday    | packages and terms of        | packages      |            | Elites     |   |   |              |  |            |  |
| youth         | activities | reference for Holiday        | calendar of   | Annual     | SG         |   |   |              |  |            |  |
| activities/co |            | activities                   | activities    | Holiday    | Councillor |   |   |              |  |            |  |
| mpetitions    |            | Mobilisation of the          | Prices        | activities | S          |   |   |              |  |            |  |
| for youths in |            | communities and fix calendar | Follow up     | in         |            | X | X | $\mathbf{X}$ |  |            |  |
| all the       |            | of activities                | reports       | Fopnfuka   |            |   |   |              |  |            |  |
| villages in   |            | carry out activities         | 1             | Council    |            |   |   |              |  |            |  |
| Fonfuka       |            | Award prizes                 |               | Area       |            |   |   |              |  |            |  |
| council.      |            | Carry out Follow up          |               |            |            |   |   |              |  |            |  |
|               |            |                              |               |            |            |   |   |              |  |            |  |
| Grand         |            |                              |               |            |            |   |   |              |  |            |  |
| Total         |            |                              |               |            |            |   |   |              |  | 66,100,000 |  |

**Agriculture and Rural Development** 

| Project ( or                           | E4 D14-                | A -42-242-   | Product<br>indica   |  | Actors involved                          | Sc | hed | ule |       | Resource | es                           | Sources       |
|--|------------------------|--|---|--|--|----|-----|-----|-------|----------|------------------------------|---------------|
| Micro Project)                         | <b>Expect Results</b>  | Activities   | Product   | Indicator  |  | Y1 | Y2  | Y3  | Human | Material | Financial<br>( 1000<br>FCFA) | of<br>Finance |
| Supply of farm inputs to farmers       | receive agric          | Sensitise population on the support scheme Identify potential beneficiaries Launch tenders and select trainers suppliers of agric inputs Receive Supplies and Distribute to farmers Carry out Follow up and monitoring | Population<br>is aware of<br>the scheme<br>List of<br>potential<br>beneficiaries<br>Project<br>documents<br>Farmers<br>receive<br>equipment<br>Follow up<br>reports | Number<br>of<br>Farmers<br>who<br>recieve<br>Agric<br>inputs | MINADER<br>MINEPAD<br>Council<br>MINCOMM |    | X   | X   |       |          | 30,000,000                   |               |
| Construction of 1Storage house in Saff | Storage house in Saff. | Mobilisation of the communities Feasibility studies Launch tenders for construction of infrastructure Select and engage contractor Follow up contract implementation Receive works                                     | Resources form community Project document Tender documents Engagement contract Monitoring reports Reception documents   | Storage<br>house in<br>Saff                                  | MINADER<br>MINEPAD<br>Council            |    |     | X   |       |          | 20,000,000                   |               |

#### Livestock, Fisheries and Animal Industries

| Recruitment of qualified personnel Fonfuka and Mungong Write a request to the ministry Recruit 3 staff  Supply of Improved animal breeds to animal farmers  Supply of Supplies Recruit and Suppliers I,000Cattle and drugs  Supply of Supplies Recruit and Suppliers Recruit and Supplier Supply breeds Follow up farmers  Product Indicator  Y1 Y2 Y3 Human Material Financial (FCFA)  Financial (FCFA)  Assess staffing situation of the health centres Staffing situation of the health centres Staffing situation of the health centres Staffing situation of Request Indicator  Number Of Council MINEPEA  Tarmers  Supply of Suppliers Recruit and Suppliers Recruit and Supplier Supplier Supplier Sective Broeds Follow up Farmers  Financial (FCFA)  Financial Financial (FCFA)  Farmers  Staffing Mungong  Make Public the contract Supplier Supplier Supplier Supplier Supplier Supplier Sective Broeds  Follow up Farmers  Financial (FCFA)  X X  X X  | Project ( or                     | Expect Results                                      | Activities  | Produc<br>indic   |  | Actors involved | Sc | hedi | ule |       | Resourc  | ees         | Sources<br>of |
|--|----------------------------------|---|---|---|--|-----------------|----|------|-----|-------|----------|-------------|---------------|
| qualified personnel  Fonfuka and Mungong  Write a request to the ministry Recruit 3 staff  Supply of Improved animal breeds to animal farmers  Supply of Source a total of 10,000Chicken, 5,000Pigs,5,000goats, 1,000cattle and drugs  Termination of the health centres Write a request to the ministry Recruit and logage supplier Supply breeds Follow up farmers  Supply of Source and drugs  Supply of Improved animal breeds to animal farmers  Toologoate and drugs  Supply of Source and drugs  Supply of Improved animal breeds to animal farmers  Toologoate and drugs  Supplier Supplier Secruit and engage supplier Sollow up farmers  Fonfuka and Mungong situation Request in Konene, Fonfuka and Mungong staff  Toologoate Animal Supplier Secretive animals receive breeds Follow up farmers  Supplier Supplier Supplier Secretive breeds Follow up farmers  Toologoate Animal Supplier Secretive breeds Follow up farmers  Supplier Supplier Secretive breeds Follow up farmers  Toologoate Animal Supplier Secretive breeds Follow up farmers  Supplier Supplier Secretive breeds Follow up farmers  Supplier Supplier Secretive breeds Follow up farmers  Supplier Supplier Supplier Secretive breeds Follow up farmers  Supplier Supplier Supplier Secretive breeds Follow up farmers  Supplier Supplier Supplier Secretive Brain Supplier Suppli | Micro Project)                   | Dapeet Results                                      | retivities  | Product   | Indicator                                    |                 | Y1 | Y2   | Y3  | Human | Material |             | Finance       |
| Improved animal breeds to animal farmers  total of 10,000Chicken, 5,000Pigs,5,000goats, 1,000cattle and drugs  for suppliers Recruit and engage supplier Supply breeds Follow up farmers  for suppliers Recruit and engage supplier Supplier known Farmers receive breeds Follow up follow up farmers  for suppliers Recruit and engage supplier known Farmers receive breeds Follow up farmers  | qualified                        | recruited in Konene,<br>Fonfuka and                 | situation of the<br>health centres<br>Write a<br>request to the<br>ministry   | of the<br>Staffing<br>situation<br>Request<br>letter<br>Recruited           | of centre<br>in<br>Konene,<br>Fonfuka<br>and |                 |    | X    |     |       |          | 21,000,000  |               |
|  | Improved animal breeds to animal | total of<br>10,000Chicken,<br>5,000Pigs,5,000goats, | for suppliers<br>Recruit and<br>engage supplier<br>Supply breeds<br>Follow up | public the<br>contract<br>Supplier<br>known<br>Farmers<br>receive<br>breeds | of<br>Farmers<br>who<br>recieve              | MINEPEA         |    | X    | X   |       |          | 230,000,000 |               |

#### **Youth Affairs**

| Project ( or      | Evneet Desults        |                 | Product<br>indica |            | Actors involved | Sc | hedi | ule |       | Resourc  | ees                          | Sources       |
|-------------------|-----------------------|-----------------|-------------------|------------|-----------------|----|------|-----|-------|----------|------------------------------|---------------|
| Micro Project)    | <b>Expect Results</b> | Activities      | Product           | Indicator  |                 | Y1 | Y2   | Y3  | Human | Material | Financial<br>( 1000<br>FCFA) | of<br>Finance |
| Construction of a |                       |                 | Resources         |            | MINEPAD         |    |      |     |       |          | 150,000,000                  |               |
| multi-purpose     | multi-purpose         | the communities | form              |            | Council         |    |      |     |       |          |                              |               |
| leisure centre    |                       | •               | community         |            | MINJEUN         |    |      |     |       |          |                              |               |
|                   | Fonfuka               | studies         | Project           |            | Elite           |    |      |     |       |          |                              |               |
| and ICT centre    |                       | Launch tenders  | document          | functional | BDU             |    |      |     |       |          |                              |               |
| with 10 computers |                       | for works       | Tender            | multi-     |                 |    |      |     |       |          |                              |               |
| in Fonfuka        |                       | Select and      | documents         | purpose    |                 |    |      | X   |       |          |                              |               |
|                   |                       | engage          | Engagement        |            |                 |    |      |     |       |          |                              |               |
|                   |                       | contractor      | contract          | centre in  |                 |    |      |     |       |          |                              |               |
|                   |                       | Follow up       | Monitoring        | Fonfuka    |                 |    |      |     |       |          |                              |               |
|                   |                       | contract        | reports           |            |                 |    |      |     |       |          |                              |               |
|                   |                       | implementation  | Reception         |            |                 |    |      |     |       |          |                              |               |
|                   |                       | Receive works   | documents         |            |                 |    |      |     |       |          |                              |               |
| Grand Total       |                       |                 |                   |            |                 |    |      |     |       |          |                              |               |

**Employment and Vocational Training** 

| Project ( or Micro<br>Project)                       | L'ymoot Dogulto  | Activities  | indica  | ts and<br>itors   | Actors involved               | Sc | hedu | ule |       | Resource | es                       | Sources of |
|--|--|---|---|---|-------------------------------|----|------|-----|-------|----------|--------------------------|------------|
| Project)   | <b>Expect Results</b>  | Activities  | Product   | Indicator   |                               | Y1 | Y2   | Y3  | Human | Material | Financial<br>(FCFA)      | Finance    |
|  | vocational training center in  | the communities   | Resources form community Project document Tender documents Engagement contract Monitoring reports Reception documents | 1<br>functional<br>vocational<br>training<br>center in<br>Fonfuka | MINEFOP<br>MINEPAT<br>Council |    |      | X   |       |          | 20,000,000               |            |
| Recruitment of 5 staff for the Sub Delegation in Bum | 3 trainers and 2<br>animators are<br>available and the<br>sub divisional<br>office Bum | Make a request to the minister Launch recruitment Recruit staff | Request<br>document<br>Recruitment<br>5 staff   | 3 trainers<br>and 2<br>animators<br>in Bum                        | MINEFOP<br>MINEPAT<br>Council |    |      | X   |       |          | 27,000,000<br>47,000,000 |            |

**Women Empowerment and the Family** 

| Duoingt ( ou  |   |   | Products a  | nd indicators                                  | Actors                                     | Sc | hedı | ıle |       | Resource | es                      | Sources       |
|---|---|---|---|--|--|----|------|-----|-------|----------|-------------------------|---------------|
| Project ( or<br>Micro Project)  | <b>Expect Results</b>   | Activities  | Product   | Indicator                                      | involved                                   | Y1 | Y2   | Y3  | Human | Material | Financial<br>(FCFA)     | of<br>Finance |
| Creation, construction and equipment of a Women Empowerment Center in Fonfuka                                       | Women   | •   | Resources form community Project document Tender documents Engagement contract Monitoring reports Reception documents | A functional<br>Women<br>empowerment<br>center | MINEPAAT<br>Council<br>MINPROFF            |    | X    | X   |       |          | 40,000,000              |               |
| Recruitment of personnel and revamping of the existing functional literacy centres in Bum Sub Division  Grand Total | 8 functional<br>literacy centers<br>in Konene,<br>Saff, Kichowi,<br>Ngunakimbi,<br>Fonfuka,<br>Kimbi,<br>Njinijou,<br>Mungong | Make a request to the minister Launch recruitment Recruit staff | Request<br>document<br>Recruitment<br>5 staff   | 8 functional<br>literacy<br>centers            | MINEPAAT<br>Council<br>MINPROFF<br>MINEDUB |    | X    |     |       |          | 8,000,000<br>48,000,000 |               |

#### **Social Affairs**

| Project ( or Micro   | Expect Results   | Activities  | Produc<br>indica  |   | Actors involved             | Sc | hedi | ule |       | Resource | es                  | Sources of |
|--|------------------|---|---|---|-----------------------------|----|------|-----|-------|----------|---------------------|------------|
| Project)   | Expect Results   | Activities  | Product   | Indicator   |                             | Y1 | Y2   | Y3  | Human | Material | Financial<br>(FCFA) | Finance    |
| Creation, construction and equipment of a social Center in Fonfuka | social center in | Mobilisation of the communities Feasibility studies Launch tenders for works Select and engage contractor Follow up contract implementation Receive works | Resources form community Project document Tender documents Engagement contract Monitoring reports Reception documents | 1<br>functional<br>social<br>center in<br>Fonfuka | Council<br>MINEPAT<br>MINAS |    | X    | X   |       |          | 40,000,000          |            |
| Grand Total  |                  |   |   |   |                             |    |      |     |       |          | 40,000,000          |            |

## **6.3** Annual Investment plan (AIP)

The tables that follow present the annual investment plan of the council

Table 58: Annual Investment Plan of priority projects.

| Project ( or<br>Micro<br>Project)   | Expected<br>Results                                     | Activities   | Products and  | indicators   | Actors<br>Involved  | Schedule in quarters of a year |     | iarters<br>a year |     | R      | desources |                 | Sources<br>of<br>Finance |
|---|---|--|---|--|---|--------------------------------|-----|-------------------|-----|--------|-----------|-----------------|--------------------------|
|   |   |  | Product   | Indicator  |   | 1                              | 2 3 | 4                 | Hum | Materi | Fina      | ancial          |                          |
|   |   |  |   |  |   |                                |     |                   | an  | al     | PNDP      | Beneficiar<br>y |                          |
| Sector: Basic Ed<br>Construction<br>of 2<br>classrooms at<br>GS<br>Ngunakimbi | ducation  2 classrooms are constructed at GS Ngunakimbi | Carry out feseability studies Mobilise community support. Recruit contractor. Follow up contract implementatio n Receive works | -Resources mobilised -Project document -Tender documents - Engagement contract -Monitoring reports -Reception documents | classroo<br>ms<br>construct<br>ed at GS<br>Ngunaki<br>mbi in<br>2012 | Council(May<br>or, SG, CDO,<br>CFO)<br>MINDUB<br>MINEPAT<br>SDO<br>PNDP<br>Tenders<br>Board<br>Contractor | X                              | X   |                   |     |        | 14,400,00 | 1,600,000       | PNDP<br>/Council         |
| Supply of 60<br>desks at GS<br>Ngunakimbi                                     | 60 desks are<br>supplied at<br>GS<br>Ngunakimbi         | Launch tenders for suppliers Recruit and engage supplier Supply of Desks Receive Desks   | Make public<br>the contract<br>Supplier<br>known<br>Desks in  | benches<br>supplied<br>at GS<br>Ngunaki                              | Council(May<br>or, SG, CDO,<br>CFO)<br>MINDUB<br>MINEPAT<br>SDO<br>BDU                                    |                                | X   | <b>X</b>          |     |        | 1,800,000 | 00              | PNDP                     |

| Sector: Public w Opening of the stretch of road Konene- Saff- Mbamlu      | the stretch of<br>road Konene-<br>Saff- Mbamlu<br>is opened up<br>and graded | Mobilisation of the communities Feasibility studies Launch tenders for works Select and engage contractor Follow up contract implementatio n Receive works | School Contract concluded  Resources form community Project document Tender documents Engagement contract Monitoring reports Reception documents | mbi in 2012  Konene – Saff – Mbamlu – Fonfuka road  | PNDP Tenders Board Contractor  Council MINEPA D MINTP MINDUH MINEP PNDP Tenders Board BDU Contractor |   | X | 37,710,00 | 4,190,000 | PNDP<br>/Council |
|---|--|--|--|---|--|---|---|-----------|-----------|------------------|
| Sector: Public F Supply of equipment to Fonfuka Medicalised Health Center | Medical equipment is supplied to Fonfuka Medicalised Health Center           | -Access<br>critical needs<br>-Launch tender<br>and select<br>supplier<br>-Receive<br>goods   | List of<br>needs<br>Contractor<br>known<br>Reception<br>report   | Medical<br>equipment<br>supplied<br>to Fonfuka<br>Medicalis<br>ed Health<br>Center in<br>2012 | Council MINEPA T MINSAN TE DMO BDU Elites PNDP Tenders Board Contractor                              | X |   | 9,000,000 | 00        | PNDP /           |
| Sector: Water Construction  | A new water  | -Mobilisation  | -Resources   | A new   | Council  | X | X | 19,000,00 | 1,000,000 | PNDP             |

| of a new water catchment in Fonfuka         | catchment is constructed in Fonfuka         | of the communities -Feasibility studies -Launch tenders for construction of Catchment Select and engage contractor -Follow up contract implementatio n Receive works | from community -Project document -Tender documents - Engagement contract -Monitoring reports -Reception documents   | water<br>catchment<br>construct<br>ed in<br>Fonfuka<br>in 2012      | MINPAD<br>MINEE<br>MINFOF<br>MINEP<br>BDU<br>Elites<br>PNDP<br>Tenders<br>Board<br>Contractor |   |   |  | 0              |           | /Council         |
|---|---|--|---|---|---|---|---|--|----------------|-----------|------------------|
| Construction of 2 classrooms at GTC Fonfuka | 2 classrooms are constructed at GTC Fonfuka | Carry out feseability studies Mobilise community support. Recruit contractor. Follow up contract implementatio n Receive works                                       | -Resources<br>mobilised<br>-Project<br>document<br>-Tender<br>documents<br>-<br>Engagement<br>contract<br>-Monitoring<br>reports<br>-Reception<br>documents | classroo<br>ms<br>construct<br>ed at<br>G.T.C<br>Fonfuka<br>in 2012 | Council MINEPA D MINESE C BDU Elites PNDP Tenders Board Contractor                            |   | X |  | 16,200,00<br>0 | 1,800,000 | PNDP<br>/Council |
| Construction of 2 classrooms at             | 2 classrooms are constructed at             | Carry out<br>feseability studies<br>Mobilise   | -Resources<br>mobilised<br>-Project   | 2<br>classroo<br>ms   | Council<br>MINEPA<br>D  | X | X |  | 18,000,00      |           | PIB              |

| GTC Kimbi                                | GTC Kimbi                                      | community support. Recruit contractor. Follow up contract implementatio n Receive works               | document -Tender documents - Engagement contract -Monitoring reports -Reception documents       | construct<br>ed at<br>G.T.C<br>Kimbi in<br>2012        | MINESE C BDU Elites PNDP Tenders Board Contractor                  |   |  |           |    |                  |
|--|--|---|---|--|--|---|--|-----------|----|------------------|
| Supply of 20<br>Desks at GTC<br>Fonfuka  | 20 Desks are<br>supplied at<br>GTC Fonfuka     | Launch tenders<br>for suppliers<br>Recruit and<br>engage supplier<br>Supply of Desks<br>Receive Desks | Make public<br>the contract<br>Supplier<br>known<br>Desks in<br>School<br>Contract<br>concluded | 20 desks<br>supplied at<br>G.T.C<br>Fonfuka in<br>2012 | Council MINEPA T MINESE C BDU Elites PNDP Tenders Board Contractor | X |  | 600,000   | 00 | PNDP             |
| Supply of 60<br>Desks at GTC<br>Kimbi    | 60 Desks are<br>supplied at<br>GTC Kimbi       | Launch tenders<br>for suppliers<br>Recruit and<br>engage supplier<br>Supply of Desks<br>Receive Desks | Make public<br>the contract<br>Supplier<br>known<br>Desks in<br>School<br>Contract<br>concluded | 60 desks<br>supplied at<br>G.T.C<br>Kimbi in<br>2012   | Council MINEPA T MINESE C BDU Elites PNDP Tenders Board Contractor |   |  | 1,800,000 |    | PIB              |
| Supply of 5 table-chairs and 5 tables at | 5 table-chairs<br>and 5 tables<br>are supplied | Launch tenders<br>for suppliers<br>Recruit and  | Make public the contract  | 5 table-<br>chairs and<br>5 tables                     | Council<br>MINEPA  | X |  | 300,000   | 00 | PNDP<br>/Council |

| GTC Fonfuka | at      | GTC | engage supplier  | Supplier   | supplied | D          |  |  |           |           |  |
|-------------|---------|-----|------------------|------------|----------|------------|--|--|-----------|-----------|--|
|             | Fonfuka |     | Supply of Tables | known      | at GTC   | MINESE     |  |  |           |           |  |
|             |         |     | and chairs       | Tables and | Fonfuka  | C          |  |  |           |           |  |
|             |         |     | Receive Tables   | chairs in  | in 2012  | BDU        |  |  |           |           |  |
|             |         |     | and chairs       | School     |          | Elites     |  |  |           |           |  |
|             |         |     |                  | Contract   |          | PNDP       |  |  |           |           |  |
|             |         |     |                  | concluded  |          | Tenders    |  |  |           |           |  |
|             |         |     |                  |            |          | Board      |  |  |           |           |  |
|             |         |     |                  |            |          | Contractor |  |  |           |           |  |
| Total       |         |     |                  |            |          |            |  |  | 98,910,00 | 8,590,000 |  |
| 10001       |         |     |                  |            |          |            |  |  | 0         | 0,270,000 |  |

### **6.4 Operational Plan for Vulnerable Population**

The table below in the plan than will address some of the concerns of the vulnerable populations of Funfuka council area

Table 59: Operational Plan for Vulnerable Population

| Project ( or<br>Micro<br>Project)                              | Expected<br>Results                          | Activities   | Products and   | indicators  | Actors<br>Involved   | in<br>qu | arte<br>a ye | ers<br>ear |     | R      | esources       |                 | Sources<br>of<br>Finance |
|--|--|--|--|---|--|----------|--------------|------------|-----|--------|----------------|-----------------|--------------------------|
|  |  |  | Product  | Indicator   |  | 1        | 2 3          | 3 4        | Hum | Materi | Fina           | ancial          |                          |
|  |  |  |  |   |  |          |              |            | an  | al     | PNDP           | Beneficiar<br>y |                          |
| Sector: Basic Ed   | ducation                                     |  |  |   |  |          |              |            |     |        |                | J               |                          |
| Extend pipe<br>borne water<br>to hausa<br>quarter in<br>Konene | 1 stand tap in<br>Hausa<br>Quarter<br>Konene | -Mobilisation of the communities -Feasibility studies -Launch tenders for construction of Catchment Select and engage contractor -Follow up contract implementatio n Receive works | -Resources from community -Project document -Tender documents - Engagement contract -Monitoring reports -Reception documents | 1 new<br>stand tap<br>construct<br>ed in<br>Konene<br>in 2012 | Council MINPAD MINEE MINFOF MINEP BDU Elites PNDP Tenders Board Contractor |          |              | XXX        |     |        | 100,000        | 1 200 000       |                          |
| Construction of 2  | 2 classrooms are                             | Carry out feseability studies  | -Resources   | 2 classroom   | Council<br>MINEPA  | X        | X            |            |     |        | 16,200,00<br>0 | 1,800,000       |                          |
| classrooms at<br>GSS Chunkang                                  | constructed at GSS                           | Mobilise community   | mobilised<br>-Project  | s<br>construct  | D  |          |              |            |     |        |                |                 |                          |

| Buabua   | Chunkang<br>Buabua   | support. Recruit contractor. Follow up contract implementatio n Receive works                                  | document -Tender documents - Engagement contract -Monitoring reports -Reception documents                      | ed at GSS<br>Chunkang<br>Buabua in<br>2012                          | MINESE C BDU Elites PNDP Tenders Board Contractor                  |   |                |           |
|--|--|--|--|---|--|---|----------------|-----------|
| Supply of 30<br>Desks at GSS<br>Chunkang<br>Buabua                       | 30 Desks are<br>supplied at<br>GSS<br>Chunkang<br>Buabua                       | Launch tenders<br>for suppliers<br>Recruit and<br>engage supplier<br>Supply of Desks<br>Receive Desks          | Make public<br>the contract<br>Supplier<br>known<br>Desks in<br>School<br>Contract<br>concluded                | 30 Desks<br>supplied<br>at GSS<br>Chunkang<br>Buabua in<br>2012     | Council MINEPA D MINESE C BDU Elites PNDP Tenders Board Contractor | X | 900,000        | 00        |
| Supply of 5<br>table-chairs<br>and 5 tables at<br>GSS Chunkang<br>Buabua | 5 table-chairs<br>and 5 tables<br>are supplied<br>at GSS<br>Chunkang<br>Buabua | Launch tenders for suppliers Recruit and engage supplier Supply of Tables and chairs Receive Tables and chairs | Make public<br>the contract<br>Supplier<br>known<br>Tables and<br>chairs in<br>School<br>Contract<br>concluded | 5 table-chairs and 5 tables supplied at GSS Chunkang Buabua in 2012 | Council MINEPA D MINESE C BDU Elites PNDP Tenders Board Contractor | X | 300,000        | 00        |
| Total  |  |  |  |   |  |   | 17,500,00<br>0 | 1,800,000 |

# **6.5** Socio-environmental management framework of the triennIal investment plan of the Fonfuka council

Simplified environmental management framework of the Triennial investment Plan for Fonfuka council consists of:

- The main potential impacts and Mitigation measures;
- The Socio- environmental management plan.

#### 6.5.1 Main potential impacts (social and environmental) and Mitigation measures

From the micro-projects contained in the triennial investment plan, the main Potential impacts and the socio-environmental mitigation measures are as follow;

Table 60: Main potential impacts (social and environmental) and Mitigation measures

| Micro project types contained in the                        | ,   | Social-environmental mitigation                    |
|---|---|--|
|   | environmental impacts                           | measures   |
| (localization) of the project                               | <b></b>   |  |
|   | - Risks related to the                          | - Sensitize and inform the affected                |
| construction or rehabilitation of                           | acquisition of lands for                        | persons on the necessity of the site and           |
| basic community infrastructure                              | the localization of the                         | the choice criteria.                               |
|   | micro project                                   | - Obtain Land donation attestation signed          |
|   |   | by the village chief and the proprietor of         |
| -Construction of Health centre wards in                     |   | the site   |
| Konene  | - Conflicts related to the                      | - Inform the affected persons;                     |
|   | choice of site/                                 | - Census (Count the persons) / affected            |
| -Construction of 2 classrooms at GS                         | involuntary displacement                        | * * *  |
| Ngunakimbi  | of persons for site use                         | - Compensate affected persons in                   |
| -Construction of 2 classrooms at GS                         |   | conformity with the Resettlement                   |
| Kichowi   |   | Action Plan (RAP) terms or clauses.                |
| -2 classrooms at GS Nguklu                                  | - Conflicts related to the                      | - Putting in place a Micro Project (MP)            |
| -Construction of 2 classrooms at GS Subum                   | use, and non durability                         | management committee including                     |
|   | or fragility of the work.                       | women and establish use rules as well              |
| -Construction of classrooms in the 4                        |   | as a functioning and maintenance                   |
| secondary schools in Fonfuka (2 classrooms at G.T.C Fonfuka | D:  | mechanisms   |
| 2 classrooms at GSS Buabua                                  | - Diverse impacts related                       | - Systematically avoid setting up works            |
| 4 classrooms GTC Kimbi                                      | to the choice of site.                          | in sensitive zones such as; swampy                 |
| 2 classrooms GSS Konene)                                    |   | areas, sacred zones, rivers, parks and             |
| ·   |   | protected areas, used zones, mountain              |
| -Construction of Administrative blocks in 5                 | Erosion due to the was                          | sides etc; - Restore the borrowed zones while      |
| schools   |   |  |
| (Administrative blocks constructed in                       | of borrowed pit or zones/                       | respecting the natural sloping nature of the land. |
| G.S.S Konene<br>Administrative blocks constructed in G.T.C  | gravel quarry or sand and /or the excavation of |  |
| Fonfuka   | the Project site.                               | - Planting of grass (vegetative cover) in          |
| Administrative blocks constructed in GSS                    | the Project Site.                               | the affected zones;                                |
|   |   | the affected zones,                                |

| Buabua Administrative blocks constructed in GHS Fonfuka Administrative blocks constructed in GTC Kimbi) | pollution due to waste oil from vehicles           | <ul> <li>Use adapted engines and change filters regularly;</li> <li>Put in place engine oil reception tanks and get them returned to specialized enterprises.</li> <li>Respect the project site security rules</li> </ul> |
|---|--|---|
| -Construction of VIP Latrines in Health<br>Centres Fonfuka (Medicalised health                          | due to the transportation                          |   |
| Centre, Konene and Buabua Integrated  | of materials and                                   | boots,)   |
| Health centres) -Construction of 4 VIP toilets in Secondary   | circulation of machines                            | - Watering the works with water from a permanent water source.  |
| schools   | - The loss of woody                                | - Re-afforestation around the works.  |
| (1 VIP Latrine each is constructed in GTC Fonfuka   | species related to the                             |   |
| 1 VIP Latrine each is constructed GSS   | clearing of the site.  - The increase in the       | - Sensitize the direct beneficiary  |
| Konene 1 VIP Latrine each is constructed in GSS   | prevalence rate of                                 | population and personnel on STDs and  |
| Chonkang Buabua   | STD/HIV/AIDS, and eventually on poaching           | HIV/AIDS, and on poaching through bill boards and meetings  |
| 1 VIP Latrine each is constructed in GTC Kimbi  |  | Ü   |
| 1 VIP Latrine each is constructed in GHS  | - Accident risks related to diverse movements      | - Respect the distance between the road and the site.   |
| Fonfuka)  | and works  | - Put project site sign boards;   |
| -Construction of 5 VIP toilets in markets   |  | - Observe basic security rules (putting on  |
| ( (Kimbi (1), Fonfuka (2), Konene(1), Kichowi(1) and Saff(1))   |  | the appropriate uniforms, speed limitation, etc.)   |
| -Construction of a vocational and training  |  | - Ensure site security  |
| center in Fonfuka   | - The increase of revenue within the micro project |   |
| -Construction of a Women Empowerment  | zone.  | - Favour the recruitment of the local population for mobilized labour as well   |
| Center in Fonfuka   |  | as the use of labour intensive techniques   |
| -Construction of a social Center in Fonfuka   |  | (HIMO).;  |
| -Construction of a multi-purpose leisure  | - Pollutions related to                            | - Avoid depositing waste matter within  |
| centre  | the works.   | the river channel ( at least keep 100m  |
| Construction of more kineman  |  | distance from the river)  |
| -Construction of multipurpose community hall in Fonfuka   | - Impacts related to solid                         | <ul><li>- Deposit within the old borrowed zones</li><li>- Preview garbage cans for the evacuation</li></ul>   |
| ·   | waste generated as a                               |   |
| -Construction of 4 community halls in:  | result of work.                                    | be emptied ;  |
| Subum, Buabua, Konene, kimbi, saff  | - Impacts related to                               | - Preview a good drainage system  |
| -Opening up of community play   | domestic wastes. (Used                             |   |
| grounds in Fonfuka Council Area   | water, excreta, etc.)                              |   |

| Konene and Mbamlu  | - Improvem           |          |          | - Train the management committee                         |        |
|--|----------------------|----------|----------|--|--------|
| -Construction of 1 Storage house in                      | access to ba         | asic se  | rvices.  | key issues including, maintenanc the management of works | e and  |
| Saff   |                      |          |          | - Preview a water point to improve of                    | on the |
|  |                      |          |          | utilization of the work.                                 |        |
| -Construction of a standard market in the                | T 1                  | 1        |          | D : 1:0" 1 . 1 0   | . 1    |
| municipality   | - Floods             | and      | water    | _  |        |
| Construction of color points in 15 willows               | stagnation the work. | risks    | around   | purification of rain water, includi evacuation.          | ng its |
| -Construction of sales points in 15 villages             | the work.            |          |          | evacuation.  |        |
| in the municipality (Mbuk, Kichako,                      |                      |          |          |  |        |
| Kichowi, Subum, Mungong, Ngunakimbi,                     |                      |          |          |  |        |
| Saff, Laka Bum, Mbamlu, Ngunavisi,                       |                      |          |          |  |        |
| Sawi, Ngunabum, Kimbi, Njinijou, Buabua)                 |                      |          |          |  |        |
| -Construction of a motor park in                         |                      |          |          |  |        |
| Fonfuka Urban  |                      |          |          |  |        |
|  |                      |          |          |  |        |
| -Catchment in Fonfuka, and water extended to 10new taps  |                      |          |          |  |        |
| -Catchment in Subum and water extended                   |                      |          |          |  |        |
| 5 taps in Subum  |                      |          |          |  |        |
| -Catchment in Kimbi and water extended 5                 |                      |          |          |  |        |
| stand taps in Kimbi,                                     |                      |          |          |  |        |
| -Catchment in Ngunavisi and water                        |                      |          |          |  |        |
| extended 5 taps in Ngunavisi,                            |                      |          |          |  |        |
| -Construction of 5 stand taps in markets                 |                      |          |          |  |        |
| (Stand taps in (Kimbi (1), Fonfuka (2),                  |                      |          |          |  |        |
| Konene(1), Kichowi(1) and Saff(1))                       |                      |          |          |  |        |
| Hydraulic projects/ Water Supply                         | Potential            |          | Socio-   | - Socio-environmental mitig                              | ation  |
| <u>Projects</u>  | environme            | ntal i   |          |  | ,      |
|  |                      |          |          | l - Sensitize and inform affected pe                     |        |
| -Construction of water catchment in                      | acquisition          |          | micro    | 1  | hoice  |
| Fonfuka and water extended to 10new                      | project loca         | ılizatic | n.       | criteria.  | _      |
| taps   |                      |          |          | - Obtain a land donation attest                          | ,      |
| -Catchment in Subum and water extended                   |                      |          |          | , ,  | and    |
| 5 taps in Subum -Catchment in Kimbi and water extended 5 | G G                  |          |          | proprietor of the site.                                  |        |
| stand taps in Kimbi,                                     | - Conflicts          | rela     |          |  |        |
| -catchment in Ngunavisi and water                        | choice               | of       | site/    | 1 ,  | 1. 1   |
| extended 5 taps in Ngunavisi,                            | involuntary          | -        |          | -  | a and  |
|  | of persons site.     | ior the  | e use of | 1 1 2  | in     |
| -Construction of 5 stand taps in markets                 | site.                |          |          | 1 1  | in     |
| (Kimbi (1), Fonfuka (2), Konene(1),                      |                      |          |          | conformity with the Resettle Action Plan (RAP) terms     | ment   |
| Kichowi(1) and Saff(1)) markets                          |                      |          |          | - Putting in place a Micro Project                       | (MD)   |
|  | - Conflicts          | related  | 1 to the | 0 1  | uding  |
|  | Commets              | - Clattl | . 10 th  | Indiagonicit committee file                              | aumg   |

| use, and the non durability or fragility of the work  Diverse impacts related to the choice of site.   | women and establish use rules as well as a functioning and maintenance mechanisms.  - Systematically avoid to localize or set up works within sensitive zones such as marshy zones, sacred zones, River channels, protected parks, used zones, mountain sides, flanks of mountains, etc.   |
|--|--|
| - Pollution of water<br>points either by<br>phytosanitary products<br>or latrines  | 1  |
| pollution due to waste oil from vehicles or machines  - Air pollution by dust due to the transportation of materials and the circulation of machines  - The loss of woody species related to the clearing of the site. | <ul> <li>Use adapted machines/ change filters</li> <li>Put in place recuperation tanks of machine oils and get them returned to specialized enterprises.</li> <li>Respect of security rules and regulations at the site (the wearing of masks, boots)</li> <li>Watering the works with water from permanent water courses.</li> <li>Re-aforestation beyond the works or</li> </ul> |
| - Accident risk  | <ul> <li>Put sign boards at the site;</li> <li>Observe basic security rules (wearing the appropriate uniforms, speed limitation, etc.)</li> <li>Ensure security at the site</li> <li>Favour the recruitment of local labour as well as the use of labour intensive techniques( HIMO)</li> <li>Recruitment to be done on the basis of</li> </ul>                                    |
| - Impacts related to waste matter generated during the works   | - Avoid the deposit of waste matter in   |

|  | - Floods and standing water risks around the works.  - Risks of contamination and the infiltration of dirty and muddy water.  - Perturbation of water quality. | <ul> <li>Deposit in old borrowed zones.</li> <li>Preview a simplified rain water purification network including a means of an eventual evacuation into lost and well secured wells</li> <li>Render secure water points by building a fence around; Render impermeable the sides with tiles or marble stones</li> <li>Regular physico-chemical water treatment.</li> </ul> |
|--|--|---|
| Interconnecting projects   | Potential socio-<br>environmental impacts  | Socio-environmental Mitigation Measures   |
| -Opening up of at main road axes in the municipality  -Konene – Saff – Mbamlu – Fonfuka road -Fonfuka – Ngunakimbi – Kichowi – Konene road |  | <ul> <li>Sensitize and inform affected persons on the necessity of a site and choice criteria.</li> <li>Obtain a land donation attestation, signed by the village chief and proprietor of the site.</li> </ul>  |
| -Songka – Tonghaki – Kimbi road -Konene to Bua bua road -Construction of 2 bridges on roads in the   | - Conflicts related to choice of site/involuntary displacement of persons for the use of the site.   | <ul> <li>Count the persons / homes affected and evaluate their property.</li> <li>Compensate those affected in conformity with the involuntary displaced and Resettlement Action Plan (RAP) terms</li> </ul>  |
| municipality  Bridges over River Nguma  Bridges over Kisajuo (Mbamlu)  | - Conflicts related to the use, and non durability or fragility of the work  | - Putting in place a Micro Project (MP) management committee including women and establish usage rules as well as a functioning and maintenance mechanisms  |
|  | Diverse impacts related to the choice of site.   | - Systematically avoid to localize works within sensitive zones such as marshy zones, sacred zones, water courses, protected parks, used zones, & mountains sides, etc.   |
|  | - Impacts related to the pollution due to waste oil from vehicles or machine   | - Put in place recuperation tanks of machine oils and get them returned to specialized enterprises  |
|  | <ul> <li>Air pollution by dust due to the transportation of materials and the circulation of machines</li> <li>The loss of woody</li> </ul>                    | <ul> <li>Respect of security rules and regulations at the site (the wearing of masks, boots)</li> <li>Watering the works with water from permanent water courses.</li> <li>Re-afforestation around the works</li> </ul>   |
|  | species related to the   |   |

| clearing of the site.   |  |
|---|--|
|   | HIV, poaching through billboards and meetings.   |
| - Accident risks related to works.  | <ul> <li>Put bill boards for prevention.</li> <li>Put site sign boards;</li> <li>Observe basic security rules (the wearing of the appropriate uniforms, speed limits, etc.)</li> </ul>                         |
| - The increase of revenues within the micro-project zone.                               | - The recruitment of personnel on the  |
| - Impacts related to waste matter generated during the works                            | <ul> <li>Avoid the deposit of waste matter in river channel ( at least 100m distance from the river )</li> <li>Deposit the biodegradable part within old borrowed zones.</li> </ul>                            |
| - Floods and standing water risks around the works.                                     | - Preview a simplified rain water purification network including a means of an eventual evacuation into lost and well secured wells  |
| - Risks of contamination and the infiltration of dirty and muddy water around the work. | - Render secure water points by building a fence around; Render impermeable the sides with tiles or marble stones  |
| - Risks of persons, and birds being electrocuted or fire hazards.                       | <ul> <li>Organize sensitization sessions for the direct beneficiary population.</li> <li>Put in place protection boards right through the site line.</li> <li>Install fire proofs around the works;</li> </ul> |
| pollution by the noise  | - Buying of generators endowed with  |
| - Risks related to land acquisition for micro project localization                      | <ul> <li>Sensitize and inform affected persons on the necessity of a site and choice criteria.</li> <li>Obtain a land donation attestation, signed by the village chief and</li> </ul>                         |
| - Conflicts related to  | <ul><li>proprietor of the site.</li><li>Count the persons / homes affected and</li></ul>   |

| choice of site/involuntary displacement of persons for the use of the site.                             | - Compensate those affected in conformity with the involuntary displaced and Resettlement Action Plan (RAP) terms   |
|---|---|
| - Conflicts related to the use, and non durability or fragility of the work                             | - Putting in place a Micro Project (MP) management committee including women and establish usage rules as well as a functioning and maintenance mechanisms                          |
| the choice of site.   | - Systematically avoid to localize works within sensitive zones such as marshy zones, sacred zones, water courses, protected parks, used zones, & mountains sides, etc.             |
| from vehicles or machine  | - Put in place recuperation tanks of machine oils and get them returned to specialized enterprises  |
| - Air pollution by dust<br>due to the transportation<br>of materials and the<br>circulation of machines | •   |
| species related to the clearing of the site.  | - Re-afforestation around the works   |
| - The increase in the prevalence rate of STDs/HIV/AIDS.   | <ul> <li>Sensitize the direct beneficiary population and personnel on STDs, HIV, poaching through billboards and meetings.</li> <li>Put bill boards for prevention.</li> </ul>      |
| - Accident risks related to works.  | - Observe basic security rules (the wearing of the appropriate uniforms, speed limits, etc.)  |
| - The increase of revenues within the micro-project zone.   | - Favour the recruitment of local labour to be mobilized as well as labour intensive techniques (HIMO).;  |
| - Impacts related to waste<br>matter generated during<br>the works                                      | <ul> <li>Avoid the deposit of waste matter in river channel ( at least 100m distance from the river )</li> <li>Deposit the biodegradable part within old borrowed zones.</li> </ul> |

| - Floods and standing    | - Preview a simplified rain water           |
|--------------------------|---|
| water risks around the   | purification network including a means      |
| works.                   | of an eventual evacuation into lost and     |
|                          | well secured wells                          |
| - Risks of contamination | - Render secure water points by building    |
| and the infiltration of  | a fence around; Render impermeable          |
| dirty and muddy water    | the sides with tiles or marble stones       |
| around the work.         |   |
| - Noise or sound         | - Buying of generators endowed with         |
| pollution by the noise   | anti-noise mechanisms;                      |
| generated by a           | - Secure the generator within a site        |
| functioning generator.   | equipped to that effect;                    |
|                          | - Avoid installing a generator in the midst |
|                          | of or near habitation or public services    |

## 6.5.2 Simplified Socio-environnemental management Plan

The plan consists of precising for each environmental measure envisaged in the triennial plan, actors (institutional arrangements), costs, periods and follow up actors.

Table 61: Simplified Socio-environnemental management Plan

| Environmental measures            | Tasks                                | Actors to be put in                                    | Period          | Follow up Actors                       | Cost                                  | Observations                           |
|-----------------------------------|--------------------------------------|--|-----------------|--|---------------------------------------|--|
|                                   |                                      | place  |                 |  |                                       |  |
| Recruitment of a Council          |                                      | Council (Council Tender                                | 2011<br>(March- | Municipal councilors;<br>PNDP          | PM (Contract                          |  |
| Development officer/ Task or      |                                      | board)   | May)            | PNDP                                   | Award, Tender)                        |  |
| duty as a member of the steering  |                                      |  | ,               |  |                                       |  |
| Committee of the CDP              |                                      |  |                 |  |                                       |  |
| Training of Council               | Prepare the terms of Reference (ToR) | PNDP   | 2011-2012       | Delegation MINEP;                      | Incorporated into                     |  |
| Development officer on            | Reference (TOR)                      |  |                 | Delegation MINAS ;<br>PNDP ;           | PNDP budget                           |  |
| environment issues and on the     |                                      |  |                 | Council                                |                                       |  |
| social and environmental          |                                      |  |                 |  |                                       |  |
| management framework of the       |                                      |  |                 |  |                                       |  |
| PNDP                              |                                      |  |                 |  |                                       |  |
| Use of socio –environmental       |                                      | Consultant in-charge of feasibility studies for micro- | 2011-2014       | Delegation MINEP;<br>Delegation MINAS; | PM (Contract<br>Award, Tender)        | Related cost should be included in the |
| Screening form for micro          |                                      | projects   |                 | PNDP;                                  | Award, Tender)                        | micro project                          |
| projects (during feasibility      |                                      |  |                 | Municipal councilors;                  |                                       | conception cost.                       |
| studies)                          |                                      |  |                 | Council Development officer            |                                       |  |
|                                   |                                      |  |                 | officer                                |                                       |  |
| Training of COMES (Council        |                                      | PNDP, Council  | 2011-2012       | Delegation MINEP;                      | Incorporated                          |  |
| sessions extended to sector       |                                      |  |                 | Delegation MINAS;                      | into the PNDP                         |  |
| ministries) on safeguards         |                                      |  |                 |  | budget                                |  |
| policies and on social and        |                                      |  |                 |  |                                       |  |
| environmental aspects to be       |                                      |  |                 |  |                                       |  |
| taken into consideration          |                                      |  |                 |  |                                       |  |
| Provision to carry out simplified | -Prepare the ToR;                    | PNDP, Council (municipal                               | 2011-2014       | Delegation MINEP;                      | It cost at least                      | In case of                             |
| environmental impact studies      | - Make sure ToR is approved;         | councilors)  |                 | Delegation MINAS;<br>PNDP:             | 7millionsFCFA for a simplified study, | resettlement,                          |
|                                   | - Recruit a                          |  |                 | Council Development                    | and around 8 to 10                    | the cost is to                         |
|                                   | consultant;                          |  |                 | officer;                               | million FCFA for                      | be borne by                            |
|                                   | - Carry out the                      |  |                 | Municipal councilors                   | detailed study                        | the Mayor.                             |

| Provision to compensate displaced persons   | studies   | Council/ municipal councilors                                    |  | -Council<br>-MINDAF<br>-MINAS  | To be evaluated  | The cost is to be borne by the Mayor |
|---|---|--|--|--|--|--------------------------------------|
| Follow up on the social and environmental management plan, the contractors ( entrepreneur) and also the environmental measures of projects retained | - Extraction of<br>environmental<br>measures of the MPs<br>- Elaborate a follow<br>up plan of the<br>measures | Council Development officer/<br>Steering committee of the<br>CDP | During<br>Work<br>execution<br>2011-2014 | Delegation MINEP; MINAS; PNDP; Municipal Councilors                          | Integrated within the council budget                                 | Mayor                                |
| Respect of environmental clauses contained in the tender document and the micro project environmental measures.                                     | -Include the clauses<br>in the Tender<br>document;<br>- Put operational the<br>clause                         | -Council, PNDP -Entrepreneurs or contractors                     |  | Delegation MINEP;<br>Council development<br>officer;<br>Municipal Councilors | PM,( contract<br>award - Integrated<br>in the Micro-project<br>cost) |                                      |

### 6.6 Procurement Plan or contract award plan

The contract award plan of projects in the annual investment plan is as follows

Table 62: Procurement Plan or contract award plan

| Project   | Requ         | ation of<br>est for<br>ncing | Pro            | ion of the<br>oject<br>ention | Actors<br>involved       | Partners                                  | tners Selection Method Amount Preparation of Tender Documents Call for Proposals Financial Eva |                |               |          |          |          |           |          |
|---|--------------|------------------------------|----------------|-------------------------------|--------------------------|---|--|----------------|---------------|----------|----------|----------|-----------|----------|
|   | Start        | End                          | Start          | End                           |                          |   |  |                | Start         | End      | Start    | End      | Start     | End      |
| Construction<br>of 2<br>classrooms<br>at GS<br>Ngunakimbi               | 9/1/20<br>12 | 14/1/20<br>12                | 16/1/20<br>112 | 18/1/201                      | Council<br>Engineer      | LSO,<br>Consultant,<br>Mayor,<br>PNDP     | Call to<br>Tender  | 16,<br>000,000 | 18/1/20<br>12 | 21/1/201 | 23//1201 | 31/1/201 | 1/2/2012  | 4/2/2012 |
| Opening of<br>the stretch of<br>road<br>Konene-<br>Saff-<br>Mbamlu      | 9/1/20<br>12 | 14/1/20<br>12                | 16/1/20<br>112 | 18/1/201                      | Council<br>Engineer      | LSO,<br>Consultant,<br>Mayor,<br>PNDP     | Call to<br>Tender  | 41,<br>900,000 | 18/1/20<br>12 | 21/1/201 | 23//1201 | 31/1/201 | 1/2/2012  | 4/2/2012 |
| Supply of<br>equipment to<br>Fonfuka<br>Medicalised<br>Health<br>Center | 9/7/20<br>12 | 14/7/20<br>12                | 16/7/20<br>112 | 18/7/201                      | Stores<br>Accounta<br>nt | DMO,LSO,<br>Consultant,<br>Mayor,<br>PNDP | Call to<br>Tender  | 9, 000,000     | 23/7/20       | 27/7/201 | 6//8012  | 10/8/201 | 13/8/2012 | 17/8/201 |
| Construction<br>of a new<br>water<br>catchment in<br>Fonfuka            | 9/1/20<br>12 | 14/1/20<br>12                | 16/1/20<br>112 | 18/1/201                      | Council<br>Engineer      | LSO,<br>Consultant,<br>Mayor,<br>PNDP     | Call to<br>Tender  | 20,<br>000,000 | 18/1/20<br>12 | 21/1/201 | 23//1201 | 31/1/201 | 1/2/2012  | 4/2/2012 |
| Construction<br>of 2<br>classrooms<br>at GTC<br>Fonfuka                 | 9/1/20<br>12 | 14/1/20<br>12                | 16/1/20<br>112 | 18/1/201<br>2                 | Council<br>Engineer      | LSO,<br>Consultant,<br>Mayor,<br>PNDP     | Call to<br>Tender  | 18,<br>000,000 | 18/1/20<br>12 | 21/1/201 | 23//1201 | 31/1/201 | 1/2/2012  | 4/2/2012 |
| Construction<br>of 2<br>classrooms a<br>GTC Kimbi                       | 9/1/20<br>12 | 14/1/20<br>12                | 16/1/20<br>112 | 18/1/201                      | Council<br>Engineer      | LSO,<br>Consultant,<br>Mayor,<br>PNDP     | Call to<br>Tender  | 18,<br>000,000 | 18/1/20<br>12 | 21/1/201 | 23//1201 | 31/1/201 | 1/2/2012  | 4/2/2012 |

| Construction |        |         |         |          |          |             |         |         |         |          |          |          |          |          |
|--------------|--------|---------|---------|----------|----------|-------------|---------|---------|---------|----------|----------|----------|----------|----------|
| of 2         |        |         |         |          |          | LSO,        |         |         |         |          |          |          |          |          |
| classrooms   | 9/1/20 | 14/1/20 | 16/1/20 | 18/1/201 | Council  | Consultant, | Call to |         | 18/1/20 | 21/1/201 | 23//1201 | 31/1/201 | 1/2/2012 | 4/2/2012 |
| at GSS       | 12     | 12      | 112     | 2        | Engineer | Mayor,      | Tender  |         | 12      | 2        | 2        | 2        | 1/2/2012 | 4/2/2012 |
| Chunkang     |        |         |         |          |          | PNDP        |         | 18,000, |         |          |          |          |          |          |
| Buabua       |        |         |         |          |          |             |         | 000     |         |          |          |          |          |          |

| Non objection of the CNC |           | Negotiation of the<br>Contract |           | Award of the Contract |           | Period of Execution |           | Technical<br>Reception | Provisional<br>Reception | Final<br>Reception |
|--------------------------|-----------|--------------------------------|-----------|-----------------------|-----------|---------------------|-----------|------------------------|--------------------------|--------------------|
| Start                    | End       | Start                          | End       | Start                 | End       | Start               | End       | Date                   | Date                     |                    |
| 6/2/2012                 | 12/2/2012 | 13/2/2012                      | 18/2/2012 | 20/2/2012             | 21/2/2012 | 1/3/2012            | 1/6/2012  | 11/6/2012              | 15/6/2012                | 10/12/2012         |
| 7/2/2012                 | 13/2/2012 | 20/2/2012                      | 24/2/2012 | 27/2/2012             | 29/2/2012 | 5/3/2012            | 31/8/2012 | 3/9/2012               | 7/9/2012                 | 10/1/2013          |
| 20/8/2012                | 25/8/2012 | 27/8/2012                      | 31/8/2012 | 3/9/2012              | 6/9/2012  | 3/9/2012            | 5/10/2012 | 7/10/2012              | 9/10/2012                | 10/12/2012         |
| 6/2/2012                 | 10/2/2012 | 13/2/2012                      | 18/2/2012 | 20/2/2012             | 21/2/2012 | 27/02/2012          | 1/6/2012  | 14/6/2012              | 20/7/2012                | 7/12/2012          |
| 6/2/2012                 | 12/2/2012 | 13/2/2012                      | 18/2/2012 | 20/2/2012             | 21/2/2012 | 1/3/2012            | 1/6/2012  | 11/6/2012              | 15/6/2012                | 10/12/2012         |
| 6/2/2012                 | 12/2/2012 | 13/2/2012                      | 18/2/2012 | 20/2/2012             | 21/2/2012 | 1/3/2012            | 1/6/2012  | 11/6/2012              | 15/6/2012                | 10/12/2012         |
| 6/2/2012                 | 12/2/2012 | 13/2/2012                      | 18/2/2012 | 20/2/2012             | 21/2/2012 | 1/3/2012            | 1/6/2012  | 11/6/2012              | 15/6/2012                | 10/12/2012         |

### Part V

## 7 MONITORING AND EVALUATION SUMMARY

### 7.1 Composition, allocation of Steering Committee of the CDP

The follow up committee of the CDP is made up of the following members:-

- Chairperson
- Vice chairman
- Secretary
- Member

# 7.2 Indicators for monitoring and evaluation (compared to AIP and sectorial policies)

| S/N | Sectors       | Indicators   |
|-----|---------------|--|
| 1   | Education     | Number of classrooms constructed                     |
|     |               | Number of classrooms renovated                       |
|     |               | Number of Zinc supplied to schools                   |
| 2   | Water         | Number and capacity of generator bought              |
|     |               | Number of pipes purchased                            |
|     |               | Number of stand taps constructed                     |
| 3   | Public works  | Number of bridges constructed                        |
| 4   | Energy        | Number of pools planted                              |
|     |               | Quantity of cable used for extension of electricity  |
| 5   | Commerce      | Number of sheds constructed in markets               |
| 6   | Environment   | Number of tree species planted in the council forest |
| 7   | Communication | Number of community radio installed                  |

### 7.3 Follow up plan, tools and monitoring frequency

### A simplified follow-up form

| Micro Project:                       | Micro Project: |           |            |              |              |             |  |  |  |  |  |
|--------------------------------------|----------------|-----------|------------|--------------|--------------|-------------|--|--|--|--|--|
| Strategic Action to be accomplished: |                |           |            |              |              |             |  |  |  |  |  |
| Date of Monitoring /Evaluation:      |                |           |            |              |              |             |  |  |  |  |  |
| What was                             | Person         | What has  | What still | When         | What will    | Comments    |  |  |  |  |  |
| planned to be                        | Responsible    | been done | has to be  | should it be | be there to  | and         |  |  |  |  |  |
| done                                 |                |           | done       | completed    | show that it | reaction of |  |  |  |  |  |
|                                      |                |           |            |              | has been     | the S/C     |  |  |  |  |  |
|                                      |                |           |            |              | done         | Committee   |  |  |  |  |  |
| Activity 1                           |                |           |            |              |              |             |  |  |  |  |  |
| Activity 2                           |                |           |            |              |              |             |  |  |  |  |  |
| Activity 3                           |                |           |            |              |              |             |  |  |  |  |  |
| Activity 4                           |                |           |            |              |              |             |  |  |  |  |  |
| Activity 5                           |                |           |            |              |              |             |  |  |  |  |  |
| Activity 6                           |                |           |            |              |              |             |  |  |  |  |  |

#### **Monitoring frequency of reporting**

- Monthly follow up visits and production of progress reports.
- Quarterly monitoring and evaluation and production of quarterly reports.
- Half-yearly monitoring and evaluation and production of half yearly report
- Annual monitoring and evaluation and production of annual report

| Technical follow up committee reporting format for the objectives and results |
|---|
| Period of report from   |
| To  |

| Specific objective(s) | Results | Activities realized | Activities<br>not<br>realized | Challenges | Observations/suggestions |
|-----------------------|---------|---------------------|-------------------------------|------------|--------------------------|
|                       |         |                     |                               |            |                          |
|                       |         |                     |                               |            |                          |
|                       |         |                     |                               |            |                          |
|                       |         |                     |                               |            |                          |

#### 7.4 Review mechanism of the CDP and preparation of the AIP

At the end of each year, the monitoring and evaluation committee will carry out an end of year evaluation of projects in the annual investment plan. Projects not realized will be re planned with those for next year. At the end of three year the CDP will be reviewed and priority projects selected. A programming for the next three years and an investment plan will be done.

#### 7.5 Information plan and communication on the implementation of the CDP

The implementation plan of the CDP will be distributed to sector heads and councilors. During council session, the follow-up committee will present a report on the level of implementation of the projects on the annual investment plan. Sector heads and councilors will have the opportunity to react on the report of the follow-up committee and make necessary suggests for the realization of the CDP.

#### Reconmendations

During the the process of elaborating the CDP intercouncil projects were not incoporated. The Fonfuka council should identify joint initiatives with nieghbouring councils and carry out at least one on a yearly basis. The objective here will be to foster peace and minimize inter village / inter council area conflicts.

In the process of elaborating the tianial plan some action were taken on but with no source of funding. The council should identify potential sources of financing and partners and start discussions / negotiations on how to address these actions/needs that have been presented in the trianial plan but with no source of funding.

#### **Document 2(CDP annexes):**

- Diagnosis reports (CID, USD, Village diagnosis)
- Minutes of meetings with attendance sheets
- Program of work
- Others relevant material not found in the main CDP